

## South Sudan Ministry of Health

Integrated Disease surveillance and response (IDSR)



# Epidemiological Bulletin Week 1, 2023 (January 2- January 8)

#### Major epidemiological highlights in week 01 of 2023



- In week 01, 2023, the IDSR reporting timeliness and completeness were 76% and at 86% respectively and timeliness and completeness for EWARN sites were at 70% and 77% respectively
- Of 80 alerts were reported in week 01, 2023; the majority were for measles
   (27), Malaria (21), AWD (16), and Guinea worm (5)
- Measles outbreaks confirmed in more than 23 counties since the beginning of the year 2022. A total of **2974** cases including **378** lab-confirmed and **31 deaths** gave a CFR of 1.04% reported from all states as of **week 01, 2023**.
- Reactive vaccination campaign for measles is planned for in three counties of Lakes state
- Uganda declared the end of the Sudan Ebola virus outbreak in Mubende district and all affected districts on 11 January 2023
- Cases of human anthrax are still being reported in Gogrial west as of week 52,
   2022



# SURVEILLANCE PERFORMANCE



For the Integrated Disease Surveillance (IDSR) network and Early warning alert and response network (EWARN)



#### IDSR timeliness performance at State level for week 01 & 52 of 2



Timelinesss States Ranking	States	Number of reporting sites	No. of HFs Reported on Time in WK 01	Timeliness Percentage of WK 01	No. of HFs Reported on Time in WK 52	Timeliness Percentage of WK 52
1st	Lakes	113	113	100%	113	100%
2nd	CES	131	119	91%	72	55%
3rd	WES	218	192	88%	214	98%
4th	Warrap	124	107	86%	107	86%
5th	NBGZ	86	71	83%	66	77%
6th	Unity	93	66	71%	75	81%
7th	EES	105	73	70%	78	74%
8th	WBGZ	78	48	62%	67	86%
9th	Jonglei	131	64	49%	71	54%
10th	Upper Nile	99	46	46%	54	55%
	South Sudan	1178	899	76%	917	78%

**KEY** 

NE I		
	<60%	Poor
	61%-79%	Fair
	80%-99%	Good
	100%	Excellent

The Timeliness of IDSR Reporting (Supported by EWARS Web and Mobile) at health facility level in week 01 stands at 76% while in week 52 it was 78% and 5 states were above the target of 80% in week 01.



**Completeness States** 

Ranking

1st

2nd

3rd

#### IDSR Completeness performance at State level for week 01 & 52 of 2022

No. of HFs Reported

regardless of time in WK

01

113

218

82

Completeness

Percentage of WK

01

100%

100%

95%

100%

No. of HFs Reported

regardless of time in

WK 52

113

214

82

Excellent

Number of

reporting sites

113

218

86

States

Lakes

WES

NBGZ



Completeness

**Percentage of WK** 

**52** 

100%

98%

95%

4th	EES	105	99	94%	83	79%
5th	Warrap	124	124 115 <b>93</b> %		108	87%
6th	CES	131	120	92%	72	55%
7th	WBGZ	78	69	88%	69	88%
8th	Unity	93	79	85%	75	81%
9th	Upper Nile	99	54	55%	64	65%
10th	Jonglei	131	64	49%	74	56%
	South Sudan	1178	1013	86%	954	81%
	KEY					
				<60%	Poor	
			61%-79%	Fair		
				80%-99%	Good	

The Completeness of IDSR Reporting (Supported by EWARS Web and Mobile) at health facility level in week 01 stands at 86% while in week 52 it was at 81%

and 8 states were above the target **of 80% in week 01**.

Reporting Chapllenges in the poorly performed States includes: insecurity internet inaccessible. Turneyer of Partners, Floods

Reporting Chanllenges in the poorly performed States includes; insecurity; internet inaccessible; Turnover of Partners, Floods.



#### Surveillance: EWARS Timeliness performance indicator by partner for week 01 and 52 of 2022



Partner	HFs	Reporting		Performance	
PARTER	Number of reporting sites	# of reports received on Time in Week 01	Timeliness of Week 01	# of reports received on Time in Week 52	Timeliness of Week 52
ADA	1	1	100%	1	100%
IRC	1	1	100%	1	100%
SMC	6	6	100%	6	100%
Islamic Relief	5	5	100%	5	100%
HFO	8	8	100%	8	100%
MSF-H	4	4	100%	3	75%
MC	2	2	100%	0	0%
CIDO	1	1	100%	0	0%
IOM	10	9	90%	10	100%
MSF-E	6	5	83%	4	67%
Medicair	4	3	75%	3	75%
IMC	22	11	50%	21	95%
UNIDOR	2	1	50%	1	50%
TRI-SS	2	0	0%	2	100%
World Relief	3	0	0%	3	100%
SSHCO	1	0	0%	0	0%
Medair	2	0	0%	0	0%
UNH	2	0	0%	0	0%
TOTAL	82	57	70%	68	83%



#### Surveillance: EWARS completeness performance indicator by partner for week 01 and 52 of 2022



Partner	HFs	Reporting		Performance	
PARTER	Number of reporting sites	# of reports received regardless of Time in Week 01		# of reports received regardless of Time in Week 52	Completeness of Week 52
ADA	1	1	100%	1	100%
IRC	1	1	100%	1	100%
SMC	6	6	100%	6	100%
Islamic Relief	5	5	100%	5	100%
HFO	8	8	100%	8	100%
Medicair	3	3	100%	3	100%
World Relief	3	3	100%	3	100%
MSF-H	4	4	100%	3	75%
MC	2	2	100%	0	0%
CIDO	1	1	100%	0	0%
IOM	10	9	90%	10	100%
MSF-E	6	5	83%	4	67%
IMC	22	13	59%	21	95%
UNIDOR	2	1	50%	1	50%
TRI-SS	2	0	0%	2	100%
SSHCO	1	0	0%	0	0%
Medair	2	0	0%	0	0%
UNH	2	0	0%	0	0%
TOTAL	81	62	77%	68	84%

The Completeness of EWARS in partners' supported sites stands at 77% in week 01 while in week 52 it was at 84%.

# INDICATOR-BASED SURVEILLANCE

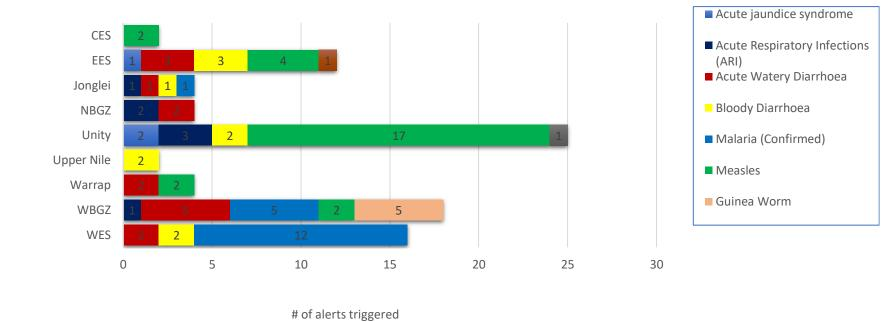


Alert management including detection; reporting; verification; risk assessment; & risk characterization



# Alert by disease and States in week 01 of 2023 [ a total of events specific alerts generated by state





#### This week a total of 80 Alerts were triggered from the EWARS System with some breakdown below:

- 3 AJS alert: these were from Nimule Hospital in Magwi County, MSF-H Leer PHCC in Leer County, MSF-H Bentiu IDP Hospital in Rubkona County of Unity State.
- 27 Measles alert: these were triggered from IMC UN House Clinic 1 (2) in Juba County, Amee PHCU(2) in Magwi County, NPA Chukudum Hospital in Budi County, Pachar PHCU(2), Morgok PHCU(2), Chuk PHCU(2), Pachak PHCU(2), Ganyliel PHCC(2) in Panyijari County, MSF-H Bentiu IDP Hospital(3) in Rubkona County, Pamirr PHCC(2) in Pariang County, Kuajok Hospital(2) in Gogrial West, Malual-Aleu PHCU(2), Abyei PHCC in Abyei County, Raja Hospital.
- **1 EBS alerts**: this is an alert of a Suspected Measles case from Kapoeta Civil Hospital
- 5 Guinea Worm alerts: they were triggered from Akonbet PHCU(2), Maluil PHCU, Atido PHCU, Gette PHCU in Jur River County.

# ACTIVE OUTBREAKS AND PUBLIC HEALTH EVENTS

**Sudan Ebola Virus Update** 

#### Declaration of End of Sudan Ebola Virus in Uganda, 11 January 2023.

- On January 11th, 2023, marks 114 days since the start of the Ebola outbreak in Uganda, which was declared on the morning of 20th September 2022.
- The outbreak started in the Madudu sub county, Mubende District and at the time of confirmation, several people had been infected and others with symptoms consistent with Ebola had died.
- This outbreak marked the 7th Ebola outbreak in the country, and the 5th attributed to the Sudan Ebola virus, which was last reported in 2012, more than a decade ago in the then-Kibaale district, but present-day Kakumiro.
- A total of 143 confirmed cases of Ebola, with 22 probable cases, 55 deaths (CFR=39%), and 87 recoveries have been registered in this outbreak. Of the 143 confirmed cases, 85 (59%) were males while 58 (41%) were females. By age, 26 (18%) were children while 117 (82%) were adults.
- The most affected district was Mubende, which is also the initial epicenter district of this outbreak, with 64 confirmed cases, and 29 deaths, followed by Kassanda district with 49 confirmed cases and 21 deaths. Other districts affected include Kampala City, Kyegegwa, Wakiso, Jinja, Kagadi, Masaka, and Bunyangabu
- The main drivers of transmission were household infection and amplification in some private health facilities. Except for one super spreader event in Kassanda district - post burial, burials or burial practices were not a major driver of transmission.
- Three portals of transmission were observed in this outbreak that include: contact transmission, sexual, and transplacental transmission.





#### Declaration of End of Sudan Ebola Virus in Uganda, 11 January 2023.

#### Moving forward in Uganda

- The Ministry of Health in Uganda will continue to monitor the Ebola survivors and support them to re-integrate iintothe community.
- The Ministry of Health urge the population to remain vigilant and implement the standard operating procedures and report any person in the community that present with Ebola-like symptoms (e.g., sudden onset of fever, headache, weakness, join pains, vomiting, bloody diarrhoea or urine, bleeding from body openings) to the nearest health facility or call the SMinistry of Health Toll Free Numbers

Source: Ministry of Health Uganda End of SVD outbreak declaration in Uganda 11th Jan.2023





# ACTIVE OUTBREAKS AND PUBLIC HEALTH EVENTS

Brief epidemiological description and public health response for active outbreaks and public health events`

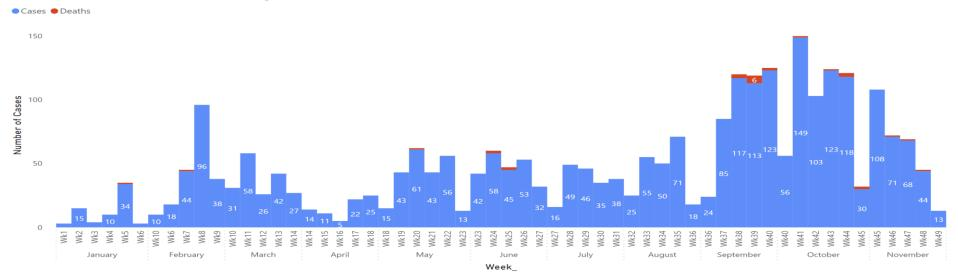
# ACTIVE OUTBREAKS AND PUBLIC HEALTH EVENTS

**Measles Updates** 

#### Measles Cases in South Sudan week 1- 52, 2022



#### Epi Curve-Measles outbreak in South Sudan 2022



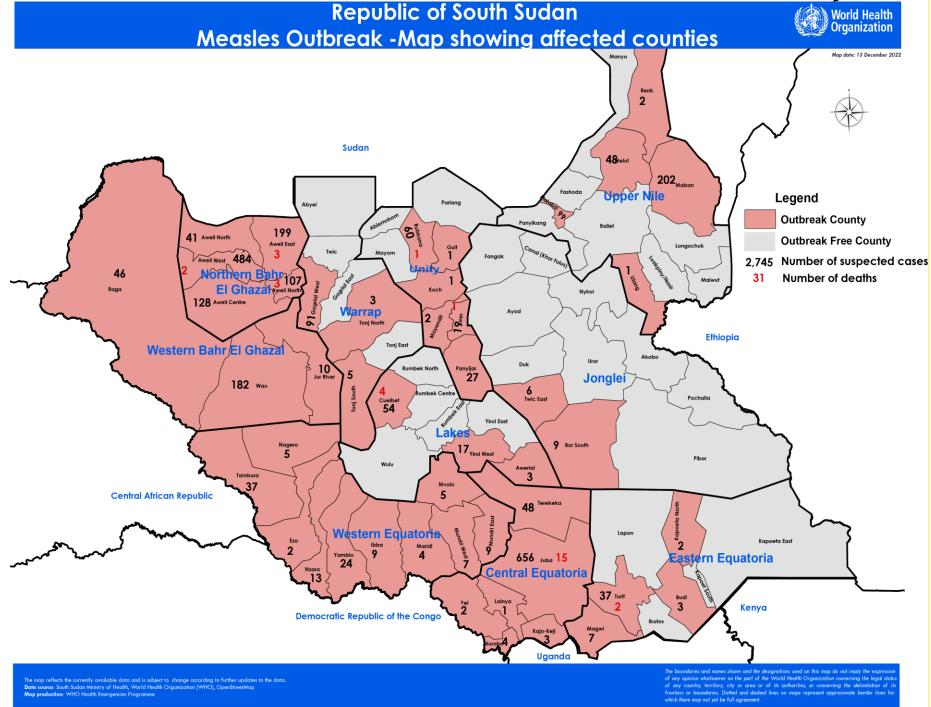
#### Main highlights

- MoH declared a measles outbreak on 10 Dec 2022
- Cumulative cases, 2,954 cases including 378 lab-confirmed IgM cases reported from epidemiological week 1-52, 2022
- 38 deaths (CFR, 1.28%)
- Measles outbreaks confirmed in 23 counties in 10 states since the beginning of 2022
- Recent outbreaks confirmed in Melut, Cueibet, Yirol West, Yirol East, and Nyirol counties state
- 7 counties with active transmission-Rubkona, Melut, Cueibet, Yirol West, Yirol East, Wau, and Nyirol counties
- Reactive campaign conducted in 16 counties by counties/partners
- Planning for vaccination campaigns underway for 3 counties in Lakes (Cueibet, Yirol East, and Yirol West)

#### **Public Health Response**

- The Ministry of Health 11 declared a measles outbreak in 22 counties, and measles response will be coordinated under the national steering committee within the PHEOC
- A total of 773,287 children aged 6 months to 14 years have been vaccinated in (16) counties during the reactive campaigns
- Melut Reactive campaign done 16-24 Dec with 17, 519 under 5 children vaccinated
- Plans are underway to conduct a vaccination campaign in affected counties in Lakes states
- Two-year Measles response plan has been developed and tested by tabletop exercise on 14<sup>th</sup> December 2022
- Nationwide catchup campaign planned to take place in April 2023





## **Counties currently reporting cases**

County	Number of Cases	Attack rate	Deaths	CFR%	Date Of Onset	Date of response/campaign	Campaign coverage	Outbreak status
AWEIL EAST	2	0	0	0.00%	01/11/2022	13-26 Aug	0.91	
AWEIL SOUTH	2	0	0	0.00%	02/11/2022	13-26 Aug	0.97	Active
AWEIL WEST	50	0.03	0	0.00%	01/11/2022	14-22 Jun	94% (49,784)	Active
BOR SOUTH	6	0	0	0.00%	02/11/2022	Not done		Active
CUEIBET	12	0.01	2	16.70%	01/11/2022	Not done		Active
JUBA	116	0.03	1	0.90%	01/11/2022	29 Aug-29 Oct	69-98% (204,756)	Active
LEER	1	0	0	0.00%	07/11/2022		Pendig data	Active
MALAKAL	1	0	0	0.00%	01/11/2022		73% (9,533)	Active
MELUT	33	0.07	0	0.00%	08/11/2022	Not done		Active
PANYIJIAR	10	0.04	0	0.00%	01/11/2022	Confirmation pending		Active
RAGA	4	0.01	0	0.00%	04/11/2022	2 May-5 Jul	70% (7,370)	Active
RUBKONA	30	0.03	0	0.00%	01/11/2022	22-29 Nov	77.2% (35,545) in XPoC; pending data from outside	Active
TEREKEKA	1	0	0	0.00%	21/11/2022	2-9 NoV	106% (28,876)	Active
TORIT	2	0	0	0.00%	04/11/2022	9-31 Mar	95% (24,534)	Active
WAU	20	0.01	0	0.00%	01/11/2022	Not done		Active
YIROL WEST	14	0.01	0	0.00%	06/11/2022	Not done		Active
Total	304	0.01	3	1.0%	01/11/2022			








#### **Measles outbreak in Lakes**



- Outbreak confirmed in three counties-Cueibet, Yirol West and Yirol East
- 66 new cases reported from the three counties between week
   52 and week 1 of 2023
- Cases were reported week 40 and peaks in week 50, 2022
- Cumulative cases-365 cases
  - 12 deaths (CFR, 3.3%)
- Children <5 years of age account for 77.5% (283 cases) of all cases
- 96% of the cases have not been vaccinated against measles
- Active transmission in Yirol West, Yirol East and Cueibet
- WHO/NMoH/SMoH and partners planning reactive campaign in the three counties

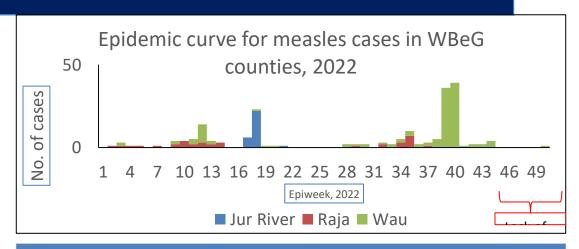


Onset of o	utbreak	County	Cooos	Dooth	CFR %
Dates	Week	County	Cases	Death	CFR %
16-Oct-22	42	Cueibet	122	8	6.6
23-Oct-22	43	Rumbek East	2	0	0.0
24-Oct-22	43	Wulu	6	0	0.0
25-Oct-22	43	Yirol West	186	4	2.2
05-Dec-22	49	Yirol East	48	0	0.0
	Tota		365	12	3.3

100	•			
Age group	Male	Female	Total	Percentage (%)
0 - 11 months	30	28	58	15.9
1 - 4 yrs	138	87	225	61.6
5 - 9 yrs	20	22	42	11.5
10 - 14 yrs	9	3	12	3.3
15+ Yrs	13	15	28	7.7
Total	210	155	365	100.0

#### Measles outbreak in WBeG State

- Summary
  - 230 cases, 0 deaths reported from Jur River, Wau and Raja in 2022
    - 138 (60%) cases from Wau; 56 cases from Jur River; 36 cases from Raja
  - Majority (88.7%) of cases are children > 5 years
  - 87.8% (202 cases) cases have no history of measles vaccination
- Transmission appears to slow down; only 1 cases reported between week 45-50
  - Need to understand whether this is due to lack of reporting

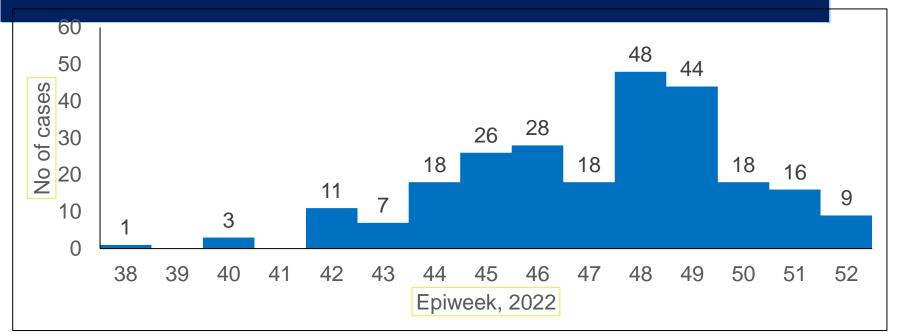


Age Groups J	lur River	Raja	Wau	Total	Prop, %
0-11 Months	1	13	137	151	65.7
1-4 yrs	34	18	1	53	23.0
5-9 yrs	20	2		22	9.6
10-14 yrs	1	2		3	1.3
15&>		1		1	0.4
Total	56	36	138	230	100.0





#### Epidemic curve of measles cases in Rubkona/Bentiu IDP Camp, 2022



- Active transmission in Rubkona/Bentiu IDP Camp
  - Need for continued surveillance, line listing, case management and intensification of RI
- No updated LL received for Leer, Panyijjar
- Suspected cases were reported from Yida and samples sent to Juba





### Other locations with suspected measles

- Suspected reported and investigated in several locations:
  - Abyei
  - Mvolo, Ezo in WES
  - Mingkaman/Awerial in Lakes
  - Fangak in Jonglei
- Action needed:
  - Deployment of RRTs for investigation and sample collection (if not done)
  - Laboratory testing and confirmation
  - Line-listing of cases and sharing of updated LL using standard template
  - Commence case management + Vit A supplementation
  - RI intensifications





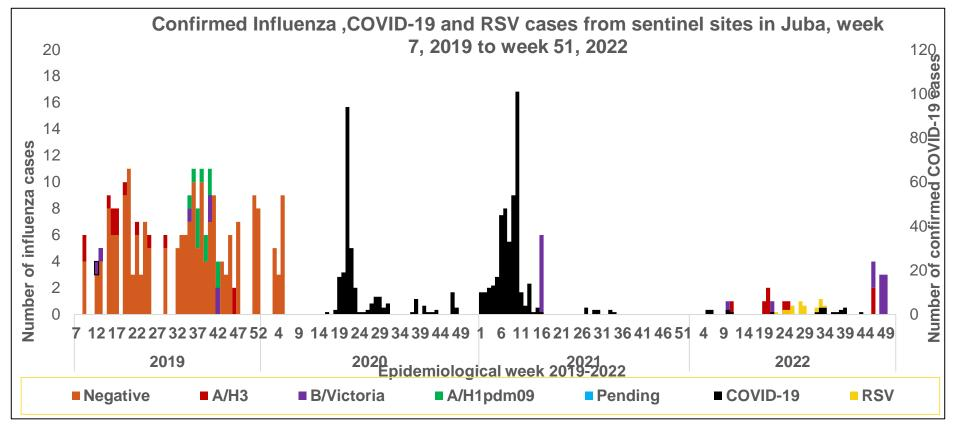
# **EVENT-BASED SURVEILLANCE**



Alert management including detection; reporting; verification; risk assessment; & risk characterization

#### Routine Sentinel Surveillance | Human Influenza & other Respiratory Pathogens





- There are currently Four designated Influenza sentinel surveillance sites in Juba (Juba Teaching Hospital and Al Sabah Children's Hospital Rumbek State Hospital & Juba Military Hospital) that are collecting epidemiological data and samples from ILI/SARI cases.
- By the end of wk. 52 of 2021, a total of 266 ILI/SARI samples have been collected and tested in NPHL, 257 being negative; 6(2%) positive for Influenza B (Victoria); 3 (1%) positive for Influenza A (H3) and zero(0%) positive for Influenza A (H1)pdm09.
- From week 1-to 51,2022; a total of 592 ILI/SARI samples were collected,527 samples tested negative, and Cumulatively, 21 tested positive for covid-19,8 positive for Influenza B (Victoria), and 6 positives for influenza A(H3). 26 RSV was confirmed in Week 51





# **Anthrax updates**







#### Confirmed Anthrax Cases in Gogrial West, Warrap State as of week 51

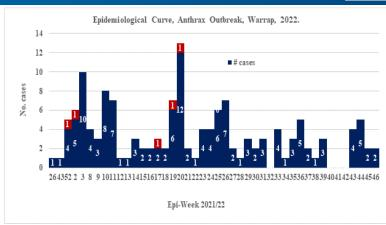


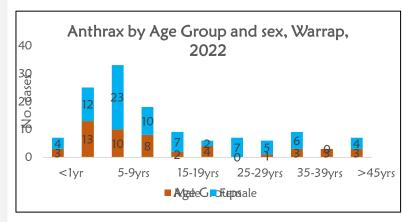
- Suspected anthrax cases were detected at the Kuajok hospital, and a retrospective review of the facility registers revealed over cases in the past two months.
- On 18th May 2022, a national team composed of MOH, MOAF, WHO, ICAP, and FAO visited the state to conduct an in-depth epidemiological investigation and response.
   The team visited Kuajok hospital, Gogrial PHCC, and Alak PHCC to review register books. The team also visited 24 villages where Anthrax suspected cases come from
- Three new cases were reported in week 43, 2022 bringing the total number of cases line-listed to 148 cases and 5 deaths, case fatality rate (CFR 3.3%).
- The age group most affected remains the 5-9year old's with female predominance (59%) and residents in Kuac North Payam, Gogrial West County.
- Case Management indicates a Cure Rate (80.9%), Disability Rate (0.74%), and a CFR (3.82%) during the outbreak
- All cases are from one County of Gogrial West. 62.9% of the cases are from Kuac North Payam. 62% of the cases are among females and 38 % among Males.
- Out of the 18 samples collected, 8 tested positive by PCR for bacillus anthracis.
- A total of 10 animal samples were collected by the animal health experts and 3 soil samples for further analysis.

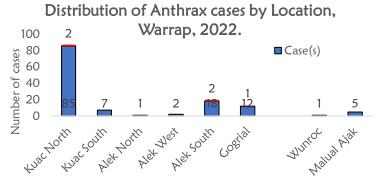
#### **Ongoing response**

- Partial vaccination campaign in the three (3) counties of Gogrial East and West in addition to Tonj North where 180,000 ruminants were targeted (2nd – 18th August 2022); coverage was at a low 42% and more remains to be done given a balance of Anthrax vaccines.
- Active case search and line listing of cases in the affected county and the surrounding and Case management is underway at Kuajok hospital.
- Risk communications and community engagements activities are ongoing through local radios to reduce the risk of exposure
- Ongoing multisectoral coordination meetings at state and national levels.









# **COVID-19 UPDATES**

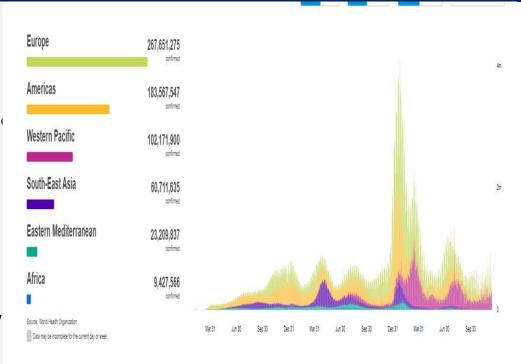


#### **COVID-19 Virus Situation Summary**



#### Situation update as of 13, January 2023

- Globally, as of 13 January 2023, there have been 661,545,258 confirmed cases of COVID-19, including 6,700,519 deaths, reported to WHO.
- As of 5 January 2023, a total of 13,107,022,929 vaccing doses have been administered.
- In Africa, as of 13 January 2023 there have
   been 9,460,616 confirmed cases of COVID-19,
   including 175,162 deaths reported to the WHO
- In South Sudan, from 3 January 2020 to 13 January
   2023, there have been 18,368 confirmed cases of
   COVID-19 with 138 deaths, reported to WHO.
- As of 17 December 2022, a total of 2,310,167
   vaccine doses have been administered.
- Plans are underway to conduct ICVOPT countrywide mass COVID-19 campaign



WHO: https://www.who.int/health-topics/coronavirus



## Update on the resurgence of COVID-19 Omicron variant in China

- Chinese Center for Disease Control and Prevention has reported that Omicron sublineages BA.5.2 and BF.7 are currently circulating
- The overall epidemiology—reflecting a rapid and intense wave of disease caused by known sub-variants of Omicron with higher clinical impact on older people and those with underlying conditions—
- It is like waves of infection experienced by other countries, as is the increased pressure on health services.
- However, the reported data indicate a decline in case numbers, hospitalizations, and those requiring critical care. WHO has requested a more detailed breakdown of data by province over time.
- WHO continues to ask that further sequences be shared and for continued collaboration with technical groups working on virus evolution, clinical care, and beyond.
- WHO will continue to work with China, providing technical advice and support, engaging on analyzing the situation, and carrying out the recommendations detailed in the report of the Strategic Advisory Group for the Origins of Novel Pathogens.

Source: https://www.who.int/news/item/14-01-2023-who-welcomes-data-on-covid-19-in-china--meeting-with-minister

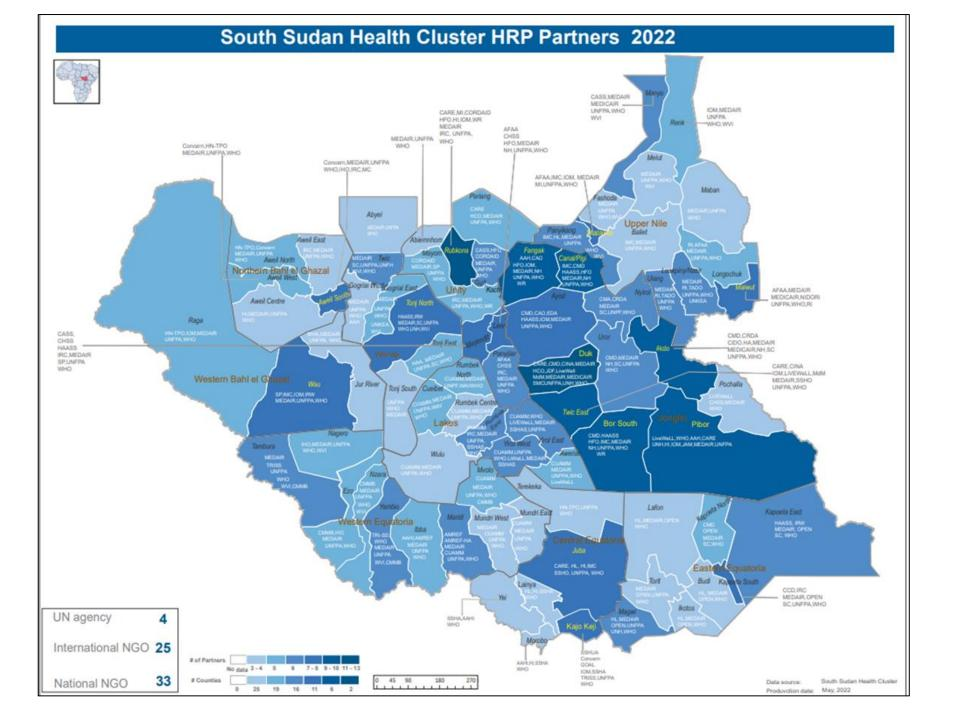
# OVERALL CONCLUSIONS AND RECOMMENDATIONS

## **Conclusions**

- In week **01, 2023, the** IDSR reporting timeliness and completeness were 76% and at **86%** respectively and timeliness and completeness for EWARN sites were at **70%** and **77%** respectively
- Of 80 alerts were reported in week 01, 2023; the majority were for measles (27),
   Malaria (21), AWD (16), and Guinea worm (5)
- Measles outbreaks confirmed in more than 23 counties since the beginning of the year 2022. A total of 2974 cases including 378 lab-confirmed and 31 deaths gave a CFR of 1.04% reported from all states as of week 01, 2023.
- Reactive vaccination campaign for measles is planned for in three counties of Lakes state
- Uganda declared the end of the Sudan Ebola virus outbreak in Mubende district and all affected districts on 11 January 2023
- Cases of human anthrax are still being reported in Gogrial west as of week 52, 2022

## Recommendations

- Partners to continue supporting County Health Departments (CHD) & State Ministries
   of Health on timely IDSR/EWARN reporting
- Health facilities to conduct an initial investigation on suspected cases of epidemicprone diseases and collect samples
- Strengthen EVD surveillance, Infection Prevention and Control (IPC) and Risk communication and community engagement (RCCE) in high-risk areas of Juba, Yei, Yambio, Kaya, Nimule and Kako-keji
- Conduct reactive measles vaccination campaign in counties with confirmed outbreaks and advocate for enhanced routine immunization through PIRI
- Support the multicluster HEV response strategy in the Bentiu IDP camp and the ongoing cholera outbreak





### IDSR timeliness & completeness performance at county level for week 01 and 52 of 2021 (1)



		Number of reporting sites	HFs Reported	ss Percenta	No. of HFs Reported regardles s of time in WK 01	eness Percenta	regardle ss of	Completen ess Percentag			Number of reporting sites	No. of HFs Reporte d on Time in	Timeline ss Percenta ge of WK	ss of	Completen ess Percentage	regardless	Completen ess Percentage
STATE	COUNTY	sites	in WK 01	01	III WK OI	01		e of WK 52	STATE	COUNTY		WK01	01	01	of WK 01	WK 52	of WK 52
Lakes	Cueibet	15	15	100%	15	100%	15	100%	Unity	Abiemnho m	4	4	100%	4	100%	4	100%
Lakes	Rumbek North	7	7	100%	7	100%	7	100%	Unity	Mayom	13	13	100%	13	100%	9	69%
Lakes	Wulu	14	14	100%	14	100%	14	100%	Unity	Leer	11	11	100%	11	100%	8	73%
Lakes	Rumbek East	24	24	100%	24	100%	24	100%	WES	Nzara	20	20	100%	20	100%	20	100%
Lakes	Awerial	7	7	100%	7	100%	7	100%					100/0		20070		10070
Lakes	Rumbek Centre	23	23	100%	23	100%	23	100%	WES	Nagero	10	10	100%	10	100%	10	100%
Lakes	Yirol West	12	12	100%	12	100%	12	100%	WES	Mundri West	21	21	100%	21	100%	21	100%
Lakes	Yirol East	11	11	100%	11	100%	11	100%	WES	Maridi	26	26	100%	26	100%	26	100%
NBGZ	Aweil South	11	11	100%	11	100%	11	100%	WES	Ibba	11	11	100%	11	100%	11	100%
CES	Morobo	9	9	100%	9	100%	7	78%	14/50	Mundri	40	40	1000/	40	4000/	40	4000/
CES	Juba	48	46	96%	46	96%	3	6%	WES	East	19	19	100%	19	100%	19	100%
CES	Yei Aweil	18	17	94%	18	100%	18	100%	WES	Ezo	32	32	100%	32	100%	32	100%
NBGZ	Centre	15	13	87%	13	87%	13	87%	Unity	Mayendit	12	11	92%	11	92%	10	83%
CES	Kajo Keji	28	23	82%	23	82%	22	79%	WES	Mvolo	11	10	91%	10	91%	10	91%
NBGZ	Aweil West	27	20	74%	20	74%	20	74%	Unity	Guit	7	6	86%	6	86%	5	71%
WBGZ	Raja	15	11	73%	11	73%	11	73%	WES	Tambura	28	22	79%	26	93%	19	68%
WBGZ	Wau	31	22	71%	25	81%	26	84%									
CES	Lainya	16	11	69%	11	69%	11	69%	Unity	Pariang	11	7	64%	9	82%	10	91%
CES	Terekeka	20	13	65%	13	65%	11	55%	WES	Yambio	42	20	48%	42	100%	42	100%
NBGZ	Aweil East	37	16	43%	23	62%	22	59%	Unity	Rubkona	20	7	35%	11	55%	10	50%
NBGZ	Aweil North	25	10	40%	14	56%	15	60%	Unity	Panyijiar	16	5	31%	10	63%	12	75%
WBGZ	Jur River	39	15	38%	33	85%	32	82%	Unity	Koch	7	0	0%	2	29%	7	100%



## IDSR timeliness & completeness performance at county level for week 01 and 52 of 2021 (2)



STATE	COUNTY	Number of reporting sites	No. of HFs Reported on Time in WK 01	S	No. of HFs Reported regardless of time in WK 01	ness		Completene ss Percentage of WK 52	STATE	COUNTY	Number of reporting sites	Reported	e of WK	regardles	Completenes s Percentage of WK 01	No. of HFs Reported regardless of time in WK 52	Completenes s Percentage of WK 52
Jonglei	Pochalla	7	7	100%	7	100%	7	100%	Warrap	Abyei	9	9	100%	9	100%	2	22%
Jonglei	Duk	15	13	87%	13	87%	13	87%	Warrap	Tonj East	12	12	100%	12	100%	11	92%
Jonglei	Twic East	11	9	82%	9	82%	9	82%	Warrap	Tonj South	12	12	100%	12	100%	12	100%
EES	Magwi	22	16	73%	17	77%	16	73%	Upper Nile	Manyo	11	10	91%	10	91%	11	100%
EES	Kapoeta South	10	7	70%	9	90%	5	50%	Upper Nile	Longechuk	9	8	89%	8	89%	9	100%
EES	Budi	21	14	67%	17	81%	9	43%	Warrap	Gogrial West	31	26	84%	30	97%	30	97%
Jonglei	Bor	35	19	54%	19	54%	19	54%	Warrap	Twic	26	21	81%	24	92%	25	96%
EES	Ikotos	27	14	52%	18	67%	16	59%	Upper Nile	Maiwut	5	4	80%	4	80%	4	80%
EES	Torit	20	10	50%	11	55%	9	45%	Upper Nile	Akoka	5	4	80%	4	80%	4	80%
Jonglei	Akobo	8	4	50%	4	50%	2	25%	Warrap	Tonj North	19	15	79%	15	79%	15	79%
EES	Kapoeta North	16	7	44%	9	56%	8	50%	Warrap	Gogrial East	15	11	73%	11	73%	13	87%
Jonglei	Canal Pigi	12	5	42%	5	42%	8	67%	Upper Nile	Maban	17	8	47%	9	53%	8	47%
EES	Kapoeta East	12	5	42%	5	42%	5	42%	Upper Nile	Makal	7	3	43%	5	71%	5	71%
Jonglei	Fangak	19	5	26%	5	26%	15	79%	Upper Nile	Panyikang	3	1	33%	1	33%	2	67%
Jonglei	Uror	8	1	13%	1	13%	0	0%	Upper Nile	Ulang	14	4	29%	6	43%	9	64%
Jonglei	Nyirol	10	1	10%	1	10%	1	10%	Upper Nile	Luakpiny Nasir	12	2	17%	3	25%	6	50%
EES	Lopa Lafon	18	0	0%	13	72%	15	83%	Upper Nile Upper Nile	Fashoda Baliet	16	0	13% 0%	2	13% 50%	3	19% 75%
Jonglei	Pibor	9	0	0%	0	0%	0	0%	Upper Nile	Renk	11	0	0%	0	0%	0	0%
Jonglei	Ayod	15	0	0%	0	0%	0	0%	Upper Nile	Melut	8	0	0%	0	0%	0	0%

Thanks to the State Surveillance Officers, County Surveillance Officers and Health Facility in-charges for sharing the weekly IDSR data

Thanks to all partners for supporting IDSR weekly reporting and sharing the line lists

To access the IDSR bulletins for 2022 use the link below:

https://www.afro.who.int/publications/south-sudan-weekly-disease-surveillance-bulletin-2022

# This bulletin I cs produced by the Ministry of Health with Technical support from WHO

For more help and support, please contact:

Dr Joseph Lasu Hickson Director, Emergency Preparedness and Response

Ministry of Health Republic of South Sudan

Telephone: +211921395440

Email: josh2013.lasu@gmail.com

**Dr. John Rumunu Director General Preventive Health Services** 

Ministry of Health

Republic of South Sudan

Telephone: +211924767490 Email: ori.moiga@gmail.com

#### **IDSR Bulletin Editorial Team**

1.Mr. Ajak Ater, MoH - Email: ajakater014@gmail.com

2.Mrs. Sheila Baya, WHO- Email: bayas@who.int

3.Mr. Robert Lasu Martin, WHO -Email: lasur@who.int

4.Mrs. Rose Dagama, WHO - Email: dagamaa@who.int

5.Dr. Abraham Adut, WHO- Email: abenegoa@who.int

6.Dr. Tony Wurda, WHO-Email wurdatt@who.int

7.Dr Antonio Oke, WHO -Email okea@who.int

8.Dr Aggrey Bategereza, WHO -Email bategerezaa@who.int

#### **Notes**

WHO and the Ministry of Health gratefully acknowledge the surveillance officers [at state, county, and health facility levels], health cluster and health pooled fund (HPF) partners who have reported the data used in this bulletin. We would also like to thank ECHO, USAID and World Bank for providing financial support.

The data has been collected with support from the EWARS project. This is an initiative to strengthen early warning, alert and response in emergencies. It includes an online, desktop and mobile application that can be rapidly configured and deployed in the field. It is designed with frontline users in mind, and built to work in difficult and remote operating environments. This bulletin has been automatically published from the EWARS application.

More information can be found at http://ewars-project.org













