

South Sudan Ministry of Health

Integrated Disease surveillance and response (IDSR)



Epidemiological Bulletin Week 31, 2022 (August 1-6August)

Major epidemiological highlights in week 31 of 2022



- In week 31, 2022, the IDSR reporting timeliness and completeness were 76% and 82% respectively while the timeliness and completeness for EWARN sites were at 86% and 91%
- Hepatitis E virus cases continue to be reported in Bentiu IDP Camp with, 3,046 cases and
 deaths (CFR 0.82%) reported since week 1, 2019
- Overall, there are 17,823 COVID-19 confirmed cases, 138 (CFR, 0.77%) deaths, and 17,335 recoveries
- A suspect case of monkeypox has been investigated in Budi county, Eastern Equatoria
 State and plans underway to develop country readiness and response plans
- The cases in the ongoing cholera outbreak in Bentiu, Unity have risen to **314** cases but no new deaths (overall one death with a CFR of **0.31%**) as of the end of week 31
- The suspected meningitis outbreak in Northern Bahr el Ghazel State with **328** cases and 5 deaths (CFR 0.88%) as week 29 is being monitored

SURVEILLANCE PERFORMANCE



For the Integrated Disease Surveillance (IDSR) network and Early warning alert and response network (EWARN)

IDSR timeliness performance at State level for week 31 & 30 of 2022



Timeliness States Ranking	States	Number of reporting sites	No. of HFs Reported on Time in WK 31	Timeliness Percentage of WK 31	No. of HFs Reported on Time in WK 30	Timeliness Percentage of WK 30
1st	WES	218	218	100%	217	100%
2nd	NBGZ	89	80	90%	78	88%
3rd	WBGZ	80	64	80%	64	80%
4th	Warrap	123	97	79%	88	72%
5th	Lakes	113	87	77%	112	99%
6th	Jonglei	126	93	74%	94	75%
7th	Unity	105	72	69%	75	71%
8th	CES	126	78	62%	88	70%
9th	EES	142	92	65%	73	51%
10th	Upper Nile	95	41	43%	53	56%
	South Sudan	1217	922	76%	942	77%

KEY

NC1		
	<60%	Poor
	61%-79%	Fair
	80%-99%	Good
	100%	Excellent

The Timeliness of IDSR Reporting (Supported by EWARS Web and Mobile) at health facility level in week 31 stands at 76% while in week 30 it was at 77% and 3 states were above the target of 80% in week 31.

Reporting Chanllenges in the poorly performed States are; insecurity, internet inaccessible; Turnover of Partners.

IDSR Completeness performance at State level for week 31 & 30 of 2022



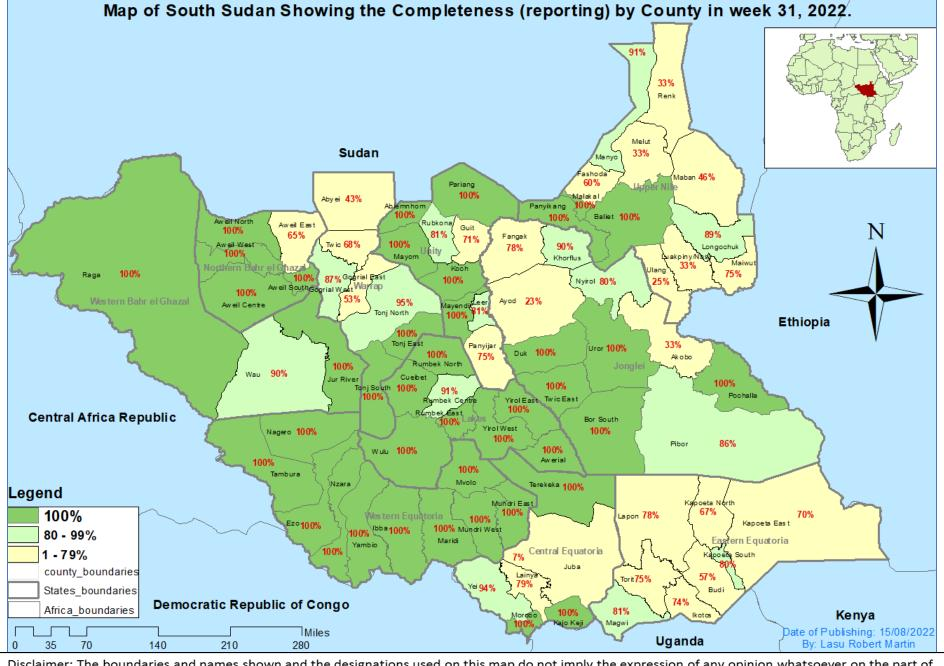
Completeness States Ranking	States	Number of reporting sites	No. of HFs Reported regardless of time in WK 31	Completeness Percentage of WK 31	No. of HFs Reported regardless of time in WK 30	Completeness Percentage of WK 30
1st	WES	218	218	100%	217	100%
2nd	Lakes	113	109	96%	112	99%
3rd	WBGZ	80	75	94%	68	85%
4th	NBGZ	89	80	90%	82	92%
5th	Unity	105	87	83%	80	76%
6th	Warrap	123	97	79%	103	84%
7th	Jonglei	126	94	75%	109	87%
8th	EES	142	102	72%	96	68%
9th	CES	126	79	63%	88	70%
10th	Upper Nile	95	58	61%	63	66%
	South Sudan	1217	999	82%	1018	84%

ΚFY

KEY		
	<60%	Poor
	61%-79%	Fair
	80%-99%	Good
	100%	Excellent

The Completeness of IDSR Reporting (Supported by EWARS Web and Mobile) at health facility level in week 31 stands at 82% while in week 30 it was 84% and 5 states were above the target of 80% in week 31.

Reporting Chanllenges in the poorly performed States includes; insecurity; internet inaccessible; Turnover of Partners, Floods.



Disclaimer: The boundaries and names shown and the designations used on this map do not imply the expression of any opinion whatsoever on the part of the World Health Organization concerning the legal status of any country, territory, city or area or of its authorities, or concerning the delimitation of its frontiers or boundaries.

Surveillance: EWARS timeliness performance indicator by partner for week 31 and 30 of 2022



Partner	HFs	Reporting		Performance	
PARTER	Number of reporting sites	# of reports received on Time in Week 31	Timeliness of Week 31	# of reports received on Time in Week 30	Timeliness of Week 30
IRC	2	2	100%	2	100%
SMC	6	6	100%	6	100%
Medicair	7	7	100%	7	100%
ADA	1	1	100%	1	100%
Medair	2	2	100%	2	100%
World Relief	2	2	100%	2	100%
MC	2	2	100%	2	100%
HAA	8	8	100%	8	100%
HFO	4	4	100%	4	100%
UNH	2	2	100%	2	100%
Islamic Relief	1	1	100%	1	100%
TRI-SS	2	2	100%	0	0%
IMC	24	22	92%	21	88%
IOM	10	9	90%	10	100%
MSF-E	6	4	67%	4	67%
MSF-H	4	2	50%	3	75%
UNIDOR	3	1	33%	1	33%
CIDO	1	0	0%	1	100%
SSHCO	1	0	0%	0	0%
CRADA	2	0	0%	0	0%
TOTAL	90	77	86%	77	86%

The Timeliness of EWARS in partners' supported sites stands at 86% in week 31 as well as in week 30.

Surveillance: EWARS Completeness performance indicator by partner for week 31 and 30 of 2022

Partner	HFs	Reporting		Performance	
PARTER	Number of reporting sites	# of reports received regardless of Time in Week 31	Completeness of Week 31	# of reports received regardless of Time in Week 30	Completeness of Week 30
CIDO	1	1	100%	1	100%
IRC	2	2	100%	2	100%
SMC	6	6	100%	6	100%
Medair	2	2	100%	2	100%
Medicair	7	7	100%	7	100%
MC	2	2	100%	2	100%
ADA	1	1	100%	1	100%
World Relief	2	2	100%	2	100%
UNH	2	2	100%	2	100%
HAA	8	8	100%	8	100%
HFO	4	4	100%	4	100%
Islamic Relief	1	1	100%	1	100%
IMC	24	24	100%	21	88%
MSF-H	4	4	100%	3	75%
MSF-E	6	6	100%	4	67%
IOM	10	9	90%	10	100%
UNIDOR	3	1	33%	1	33%
TRI-SS	2	0	0%	0	0%
SSHCO	1	0	0%	0	0%
CRADA	2	0	0%	0	0%
TOTAL	90	82	91%	77	86%

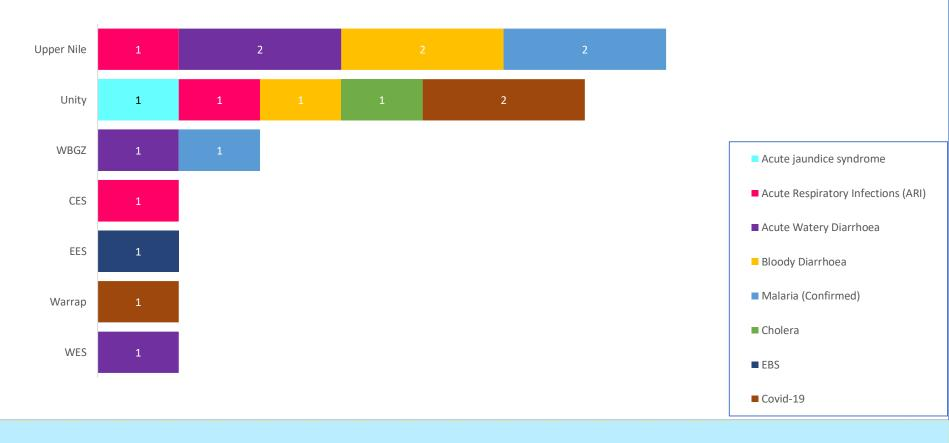
The Completeness of EWARS in partners' supported sites stands at 91% in week 31 and in week 30 it was at 86%.

EVENT-BASED SURVEILLANCE



Alert management including detection; reporting; verification; risk assessment; & risk characterization

Alert by disease and States in week 31 of 2022 [a total of events specific alerts generated by state



This week a total of 14 Alerts were triggered from the EWARS System:

- 1 EBS alerts: A 15-year-old, male South Sudanese, leaving in Lohidele Village, reported to Chukudom Hospital on the 29th of July 2022 who presented with signs and symptoms of rashes filled with blisters, fever, headache, and general body weakness but has no travel history or contact with suspected monkeypox.
- 1 AJS alert: this was triggered from MSF-H Bentiu PoC Hospital in Rubkona County, Unity state.
- 1 cholera alert: the alert was from BUDANG PHCC in Rubkona County where there is a confirmed outbreak already.

Suspected case of monkeypox in EES, Budi county A suspectedA suspected

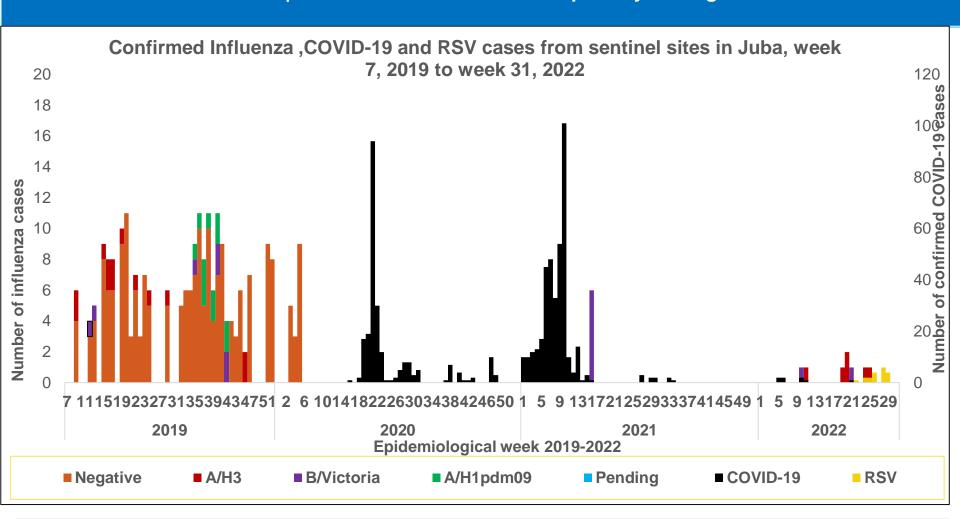
- On 29 July 2022, Chukudum Hospital reported a suspected case of monkeypox
- The case is 15 years old who presented with rashes filled with blisters, fever, headache, and general body weakness; the date of onset was 23 July 2022
- County RRT was deployed for investigations and an active case search and the sample was collected and sent to NPHL Juba
- Lab result: tested negative for monkeypox on PCR at the NPHL

Monkeypox readiness in South Sudan

- A webinar was conducted at the PHEOC on Surveillance, outbreak investigations, case management, IPC, and WASH
- Plans underway to develop a readiness response plan
- Monkeypox tools under review to be distributed, printed, and disseminated
- Coordination is ongoing as part of the EPR weekly meetings
- There is an in-country testing capacity by PCR at the National Public Health Laboratory
- So far, nine alerts have been investigated since May 2022 and all tested negative by PCR from UVRI, NICD and NPHL







oddino ochdinoi odi folilanoc i ridinan ilinachea a odiloi recopilatory i adriogeno

- There are currently four designated Influenza sentinel surveillance sites in Juba (Juba Teaching Hospital and Al Sabah Children's Hospital Rumbek State Hospital & Juba Military Hospital) that are collecting epidemiological data and samples from ILI/SARI cases.
- By the end of wk. 52 of 2021, a total of 266 ILI/SARI samples have been collected and tested in NPHL, 257 being negative; 6(2%) positive for Influenza B (Victoria); 3 (1%) positive for Influenza A (H3) and zero(0%) positive for Influenza A (H1)pdm09.
- From week 1 through 31,2022; a total of 365 ILI/SARI samples were collected; 332 samples tested negative, 6 tested positive for COVID-19,1 tested positive for Influenza B (Victoria), 5 positives for influenza A(H3), 19 confirmed as RSV cases

ACTIVE OUTBREAKS AND PUBLIC HEALTH EVENTS

Brief epidemiological description and public health response for active outbreaks and public health events`

Response| Summary of major ongoing outbreaks in 2022

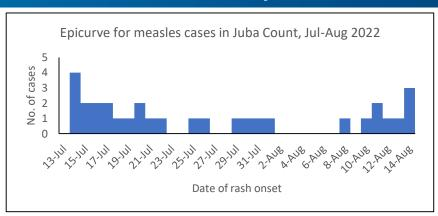
	Location		New	Cumulative	Interventions			
Aetiological agent	(county/ state)	Date first reported	cases since last bulletin	cases to date (attack rate %)	Case management	Vaccination	Health promotion	IPC/W ASH
Ongoing epide	emics							
Hepatitis E	Bentiu PoC	03/01/2019	48	3046 (0.82%)	Yes	yes	Yes	Yes
COVID-19	35 counties	05/4/2020	11	17,823 (0.77%)	yes	yes	yes	yes
Cholera	Bentiu	20/3/2022	08	314 (0.32)	yes	yes	yes	yes
Anthrax	Gogrial West	24/1/2022	5	108 (0.037)	Yes	No	Yes	Yes
Meningitis	Northern Bahr Elgazal State	7/1/2022	4	328 (0.003)	Yes	No	Yes	Yes
Measles	Aweil West	11/5/2022	2	65 (0.030)	Yes	yes	Yes	NA
Measles	Aweil East	12/3/2022	8	60 (0.013)	Yes	yes	Yes	NA
Measles	Aweil Center	24/4/2022	1	31 (0.32)	Yes	yes	Yes	NA
Measles	Juba	19/7/2022	7	21(0.66)	yes	Not yet	yes	NA

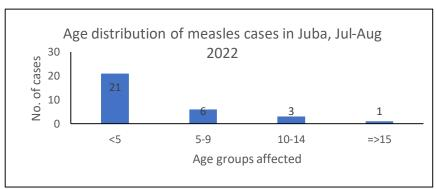
Confirmed Measles Outbreak in Juba County- CES

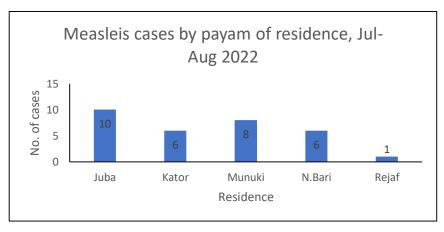
- Suspected measles cases started on 14/07/2022 in Juba County
- A total of **31** suspected cases of measles have been reported from Munuki, Juba, N. Bari, Kator and Rejaf Payam. Juba Payam has the most (32%) cases among the five affected payams.
- Age 0-4yrs accounted for the majority, 67.7% (21 cases), of the cases reported
- More than half (54.8%) of the cases are males
- •41.9% (17 cases) of the cases were admitted for inpatient management; no deaths reported so far.

Ongoing response

- Active case search and line listing of cases are ongoing, cases have been referred to the nearest health facilities.
- Case are being managed in different health facilities; this includes provision of supportive management, vitamin A supplementation and treatment of secondary infections
- Plans to conduct reactive vaccination campaigns in the five affected payams are underway; vaccination expected to start soon. WHO, MEDAIR and IOM are leading the campaign.
- Refresher training on measles surveillance and treatment is planned for state RRTs and frontline health workers
- Routine immunization services need to be strengthened







Confirmed Cholera Outbreak in Bentiu, Unity State as of week 31

Descriptive epidemiology

- V. cholerae case confirmed on 14 Apr 2022 in Bentiu.
- 09 new cholera cases (including 04 RDT positive cases)
 reported from Bentiu IDP camp, Rubkona county
- 314 cholera cases have been reported cumulatively. (55
 were cholera RDT positive with 29 testing culture
 positives); One death 0.33% case fatality rate (CFR).
- Overall age group between 0-4 years is mostly affected with 35.7% of the 314 cases reported.
- Females account for 60.8% of the reported cases and males account for 39.2%.
- Drinking water sources of the reported cases include chlorinated 124 (39.5%), tap water 23 (7.3%), borehole 19 (6.1%), flood water 5(1.6%), and 144 (45.5%) sources of drinking water were not provided
- Gradual reduction is being observed from week 25 up to week 31, however, this must be interpreted with caution

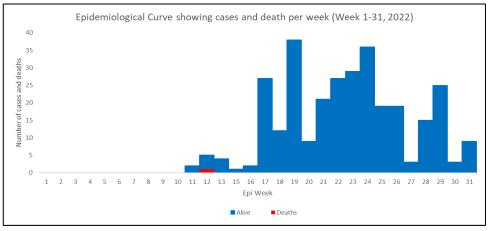


TABLE VACCINATION STATUS OF REPORTED CHOLERA CASES BY AGE CATEGORY, RUBKONA COUNTY, 19 MARCH – 7 August 2022

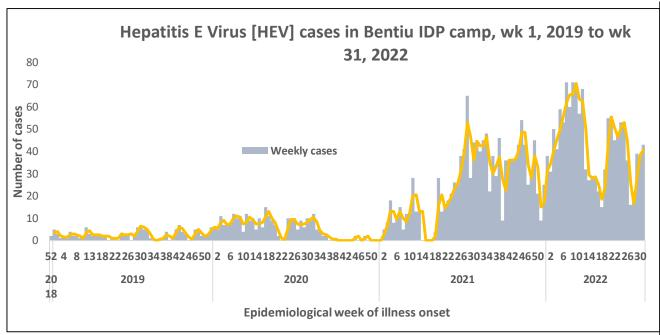
	Vaccinated		Not Vaccinated		Unknown		Total	
Age Group	cases	%	Cases	%	Cases	%	Cases	%
0-4 yrs	25	8.0	62	19.7	22	7.0	109	34.7
5-9 yrs	6	1.9	13	4.1	4	1.3	23	7.3
10-14 yrs	17	5.4	9	2.9	11	3.5	37	11.8
15-19 yrs	2	0.6	11	3.5	8	2.5	21	6.7
20-49 yrs	36	11.5	32	10.2	21	6.7	89	28.3
≥50 yrs	17	5.4	12	3.8	6	1.9	35	11.1
Total	103	32.8	139	44.3	72	22.9	314	100.0

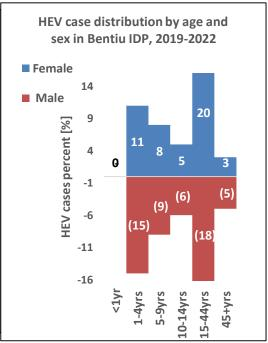


Oral Cholera Vaccines (OCV) 2022.

S/ N	LOCATION	TARGET	POPUL VACCII		COVE	RAGE
IN	LOCATION	IANGET	VACCII			
				2nd	1st	2nd
			1st round	Round	round	Round
	Rubkona					
1	Phase 1	202,627	173,170	175,044	85%	86%
	Rubkona					
2	Phase 2	31,680	25,196	32,075	80%	101%
3	Leer	75,333	64,033	35,375	85%	47%
4	Juba	633,335	400,584		63%	
5	Yirol East	118,163	111,499		94.4%	

- A total of 1,181,750 doses of OCV have been received in South Sudan in 2022
- 2 doses of OCV have been administered in 3 locations, the total cumulative doses of OCV given is 905477 (total vaccinated with 2 doses 452,736)
- Out of the balance of 276,273 doses from two consignments received (120,000 doses have been deployed to Yirol East and 81,000 doses are in Juba for the second round





Descriptive epidemiology

- The persistent transmission of HEV in Bentiu IDP camp continues with 3,003 cases since the beginning of 2019
- A total of 43 HEV cases were detected and reported in week 30, 2022.
- HEV transmission has reduced from a peak of 60 cases every fortnight by week 8, 2021 to 40 cases every fortnight by week 30,
 2022.
- · All the cases have been managed as outpatient cases except for seven cases who were admitted
- 25 deaths reported in 2019, 2020 and 2021 (CFR 0.84%)
- 46% are female and 54% are male. Within the IDP camp, the sector specific attack rates for HEV disease for the period week 1, 2022 are highest in sectors 3 and 5.

Response | Confirmed epidemics



HEV response update

- 1. Multisectoral joint cholera and HEV response coordination at the state level; biweekly coordination forum comprising health, WASH, and other clusters
- 2. Surveillance enhanced through the provision of refresher training, distribution of case definition, and other reporting tools
- 3. Weekly analytics of the outbreak data to monitor trends and inform decision making
- 4. Case management for symptomatic cases provided by the PHCCs; severe cases are referred to MSP PoC Hospital
- 5. The HEV vaccination campaign was conducted in Bentiu IDP Camp; the first round with a coverage of 91% and the second round with a coverage of 82% among those aged 16-40 years (incl. pregnant women); the third round is expected to be conducted in October 2022
- 6. Risk communication and awareness are enhanced through household health promoters/hygiene promoters; radio talk shows and messaging. Cholera and HEV messages were disseminated.
- 7. Enhanced access to safe drinking water, sanitation facilities such as latrines, mass clean-up campaigns, regular water quality testing, and monitoring

HEV response challenges

- 1. Lack of long-term investment to improve the WASH situation in the camp
- 2. Lack of meaningful behavioral changes among the population
- 3. Frequent population movements between the IDP and host communities; host community was not vaccinated
- 4. Upcoming flooding season will likely worsen the WASH situation



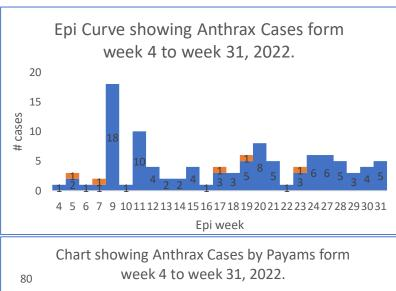
Confirmed Anthrax Cases in Gogrial West County- Warrap State

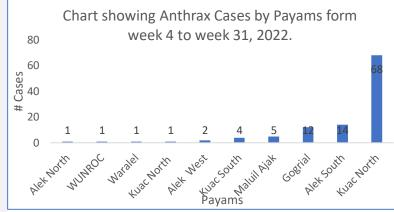


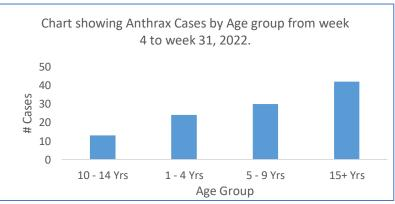
- Suspected anthrax cases were detected at the Kuajok hospital, and a retrospective review of the facility registers revealed over cases in the past two months.
- On 18th May 2022, a national team composed of MOH, MOAF, WHO, ICAP, and FAO visited the state to conduct an in-depth epidemiological investigation and response. The team visited Kuajok hospital, Gogrial PHCC, and Alak PHCC to review register books. The team also visited 24 villages where Anthrax suspected cases come from
- Five new cases were reported in week 31, 2022 bringing the total number of cases linelisted to 108 cases and 5 deaths, case fatality rate (CFR 4.7%).
- All cases are from one County of Gogrial West. **62.9**% of the cases are from Kuac North Payam. **61**% of the cases are among females and **39** % among Males.
- Out of the 18 samples collected, 8 tested positive by PCR.
- A total of 10 animal samples were collected by the animal health experts and 3 soil samples for further analysis.

Ongoing response

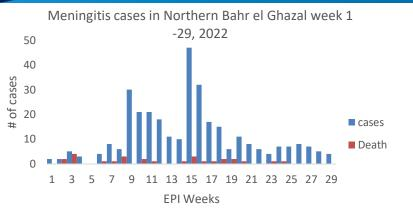
- Animal and soil samples collected to confirm infection among the animals and in soil samples
- Active case search and line listing of cases in the affected county and the surrounding.
- Case management is underway at Kuajok hospital.
- Discussions are underway with the Ministry of Animal Resources and Fisheries to conduct an immunization campaign among animals to eliminate the source of infection
- Risk communications and community engagements activities are ongoing through local radios to reduce the risk of exposure
- Ongoing multisectoral coordination meetings at state and national level.

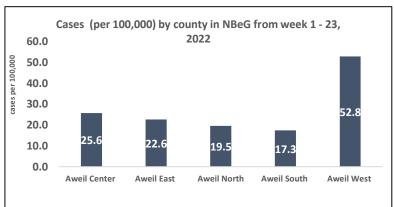


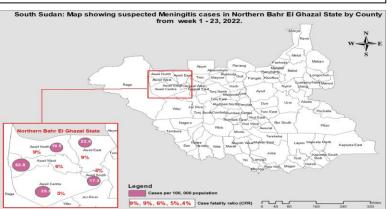




Suspected Meningitis in Northern Bahr el Ghazal State







- 328 suspect cases, with 23 deaths (CFR 7.0%%) reported from 5 counties in NBeG from week 1-23, 2022
- Spike in suspect cases reported in weeks 9, and 15, 2022.
- Most cases reported among 15+ yrs (43%) and <1 4 yrs (24%)
- Most deaths (CFR 57%) have occurred in infants (<1yr). The risk of death reduces with increasing age
- Aweil North reported the highest CFR of 10% which is the threshold
- Aweil West and Aweil center reported the highest cumulative attack rates during the reporting period and surpassed the alert threshold.
- A total of 36 samples were shipped to NPHL and then to the National Institute of Communicable Diseases in South Africa for PCR, of the 25 samples; 5 were positive for Neisseria meningitidis, (3 serogroup X) and 6 Streptococcus pneumonia and one H. Influenzae. 17 samples tested negative by PCR and no growth by culture. And 7 are still pending
- Last **MenAfriVac** vaccination in March **2016** attained **admin. coverage** of **92.3%.**South Sudan has not introduced the pneumococcal vaccine (PCV) into routine immunization

Response Activities

- WHO AFRO deployed a technical officer to Aweil to provide technical support and develop a road map for updating preparedness plans.
- Meningitis Training of Trainers was conducted on 8th and 9th August, all state surveillance officers, clinicians, and public health officers at the PHEOC were trained on surveillance, case management, data management
- Case identification, investigation, and management underway in Aweil Civil hospital by MSF France
- 3,000 vials of ceftriaxone from ICG and 1,000 vials of ceftriaxone were distributed to NBGZ state-affected counties
- WHO supporting capacities for molecular testing of bacterial meningitis in South Sudan through the National Institute of Communicable Diseases



Response | Summary of major controlled outbreaks in 2020 and 2021

			Now seems	Commissions	Interventions			
Aetiological agent	Location (county)	Date first reported	New cases since last bulletin	Cumulative cases to date (attack rate %)	Case management	Vaccination Health promotion	WASH	
Controlled epide	mics							
Measles	Pibor	27/1/2020	NR	355 (0.0028)	Yes	Yes	Yes	
Measles	Wau	5/1/2020	NR	39 (0.051)	Yes	Yes	Yes	
Measles	Ibba	25/1/2020	NR	55 (0.36)	Yes	Yes	Yes	
Rubella	Tambura	11/1/2021	NR	23 (0.13)	Yes	No	Yes	
Rubella	Nagero	01/03/ 20201	NR	5 (0.25)	Yes	No	Yes	
cVDPV2	25 counties	11/06/2020	NA	59	Yes	Yes	Yes	
		18/09/2020						
Measles	Torit	8/2/2022	NR	1 (0.023)	Yes	Yes	Yes	
Measles/ Rubella		5/01/2022	NR	20 (0. 124)	Yes	Yes	Yes	
Measles/ Rubella	Camp Tambura	20/02/2022	NR	5 (0.4)	Yes	Yes	Yes	
Rubella	Gogrial West		NR	76(0.13)	Yes	No	Yes	

COVID-19 UPDATES

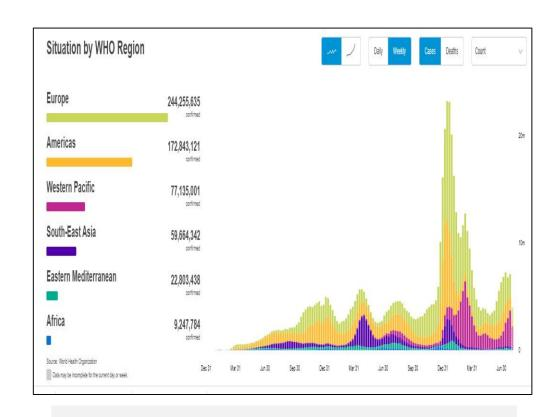


COVID-19 Virus Situation Summary



Situation update as of 15 August, 2022

- Globally, as of 4:42pm CEST, 15
 August 2022, there have
 been 587,396,589 confirmed cases of
 COVID-19,
 including 6,428,661 deaths, reported
 to WHO. As of 9 August 2022, a total
 of 12,355,390,461 vaccine
 doses have been administered.
- In Africa, as of 15 August 2022 there have been 9,252,492 confirmed
 cases of COVID-19, including 174,121
 deaths reported to WHO

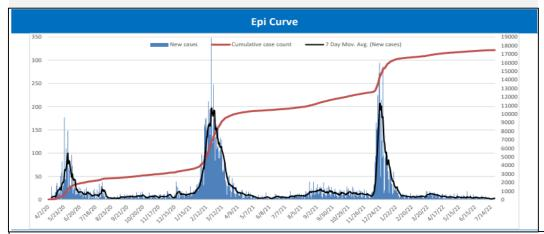


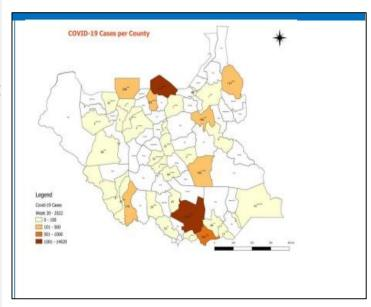
WHO: https://www.who.int/health-topics/coronavirus

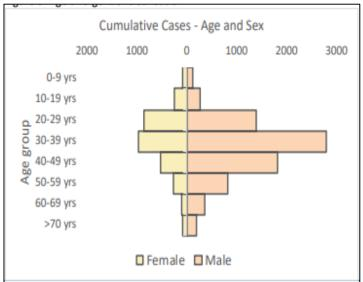
COVID-19 Response in South Sudan as of week 31, 2022



- 17,823 confirmed cases with 138 deaths, 17,335 recoveries, and 350 active cases - 0.77% case fatality rate (CFR) - 293 healthcare workers confirmed as cases -
- 24 new confirmed cases during the week with pre-travel screening (58.3%) and alerts (41.7%) accounting for all the cases –
- 569 imported cases (0 new cases this week) mostly from South Sudanese returnees (391), Uganda (55), and Kenya (22) - 0 admitted to the Infectious Disease Unit (IDU) in Juba during the week –
- Seven-day moving averages for case count and positivity rate were 3.4 cases and 0.7% at the end of Week 31 compared to 2.7 cases and 0.6% at the end of Week 30 respectively –
- 2,395 in-bound travelers tested at JIA to date (9 tested positive, a yield of 0.4%)







https://app.powerbi.com/view?r=eyJrljoiNDJlZGY4YWItMmM1My00M2E4LWFiNDUtZjcxYzAyYmMyY2IzIiwidCl6ImY2MTBjMGl3LWJkMjQtNGIzOS04 MTBiLTNkYzI4MGFmYjU5MClsImMiOjh9

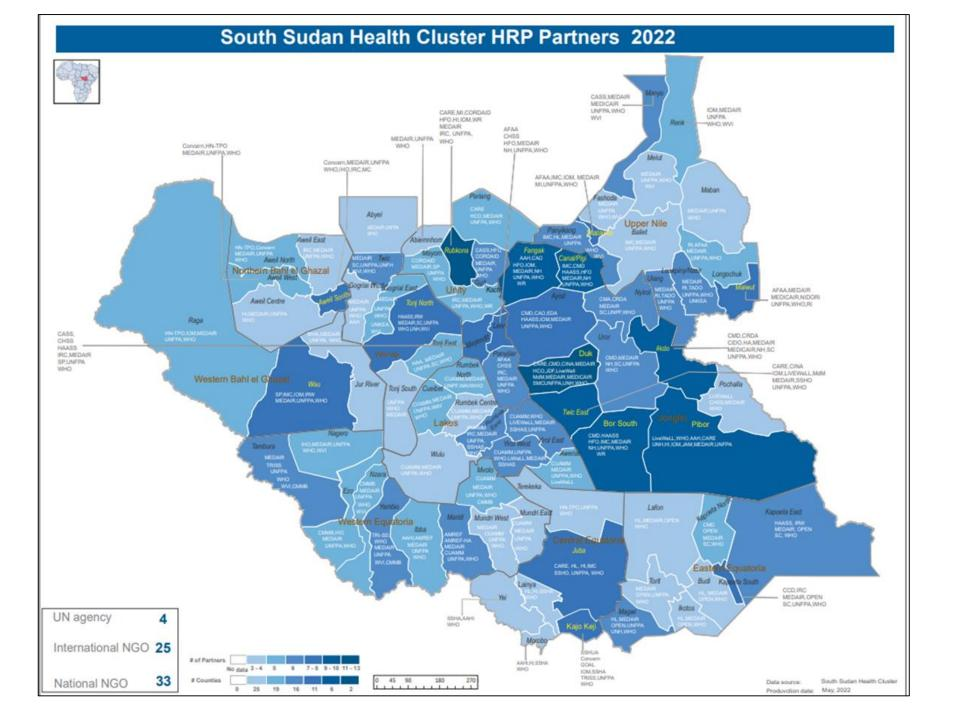
OVERALL CONCLUSIONS AND RECOMMENDATIONS

Conclusions

- The overall performance of IDSR and EWARN reporting sites in week 31, 2022 is above the target of 80%
- HEV transmission has reduced from a peak of 60 cases every fortnight by week
 8, 2021 to 43 cases every fortnight by week 31, 2022
- Confirmed Measles outbreak in Juba as 6 cases tested IgM positive and response activities are underway
- Ongoing Cholera outbreak in Bentiu, Unity with 314 cases and one death CFR
 0.31%
- Active meningitis cases in Northern Bahr El Ghazal state with 328 suspect cases and 23 deaths (CFR 9%)

Recommendations

- Partners to continue supporting County Health Departments (CHD) & State
 Ministries of Health on timely IDSR/EWARN reporting
- Health facilities to conduct an initial investigation on suspected cases of epidemicprone diseases and collect samples
- Support the multicluster HEV response strategy in Bentiu IDP camp and the ongoing cholera outbreak
- Strengthen surveillance for Meningitis in NBGZ and Anthrax in Warrap states
- Enhance COVID-19 surveillance, investigate ARI/ILI/SARI cases, and optimize SARS-COV2 Ag-RDT use
- Implement the accelerated COVID-19 vaccine absorption plan to attain 70% coverage by July 2022
- Conduct reactive measles vaccination campaign in counties with confirmed outbreaks and advocate for enhanced routine immunization through PIRI



IDSR timeliness & completeness performance at county level for week 31 and 30 of 2022 (1)

No. of



Completen

Percentage

of WK 30

100%

86%

92%

100%

100%

100%

100%

100%

100%

98%

100%

93%

92%

91%

75%

79%

38%

65%

71%

No. of HFs

Reported

regardless

of time in

WK 30

4

6

11

21

10

21

26

11

19

41

32

26

12

10

12

11

6

13

5

STATE	COUNTY	Number of reporting sites	No. of HFs Reported on Time in WK 31	Timeliness Percentag e of WK 31	No. of HFs Reported regardless of time in WK31	Completen ess Percentag e of WK 31	HFs Reported regardles s of time in WK 30	Completene s Percentago of WK 30
CES	Kajo Keji	28	28	100%	28	100%		25%
Lakes	Cueibet	15	15	100%	15	100%	15	100%
Lakes	Rumbek North	7	7	100%	7	100%	7	100%
Lakes	Wulu	14	14	100%	14	100%	14	100%
Lakes	Yirol West	12	12	100%	12	100%	12	100%
Lakes	Yirol East	11	11	100%	11	100%	11	100%
NBGZ	Aweil South	15	15	100%	15	100%	12	80%
NBGZ	Aweil North	15	15	100%	15	100%	15	100%
NBGZ	Aweil West	20	20	100%	20	100%	20	100%
NBGZ	Aweil Centre	13	13	100%	13	100%	13	100%
Lakes	Rumbek East	24	23	96%	24	100%	24	100%
CES	Yei	18	17	94%	17	94%	17	94%
CES	Morobo	9	8	89%	9	100%	8	89%
WBGZ	Jur River	40	33	83%	40	100%	36	90%
WBGZ	Raja	15	11	73%	11	73%	10	67%
Lakes	Awerial	7	5	71%	5	71%	7	100%
CES	Lainya	16	11	69%	11	69%	11	69%
NBGZ	Aweil East	26	17	65%	17	65%	22	85%
WBGZ	Wau	31	20	65%	24	77%	22	71%
CES	Terekeka	20	11	55%	11	55%	11	55%
CES	Juba	46	3	7%	3	7%	34	74%
Lakes	Rumbek Centre	23	0	0%	21	91%	22	96%

etenes entage 'K 30	
5%	
0%	
0%	
0%	
0%	
0%	
)%	
0%	
0%	
0%	
0%	
1%	
)%)%	
7%	
0% 9%	
5% L%	
5%	-
1%	
5%	

STATE	COUNTY	Number of reporting sites	N H C Tii W
Unity	Abiemnho m	4	
Unity	Koch	7	
Unity	Pariang	12	
WES	Nzara	21	
WES	Nagero	10	
WES	Mundri West	21	
WES	Maridi	26	
WES	Ibba	11	
WES	Mundri East	19	
WES	Yambio	42	
WES	Ezo	32	
WES	Tambura	28	
Unity	Mayom	13	
WES	Mvolo	11	
Unity	Leer	16	
Unity	Mayendit	14	
Unity	Panyijiar	16	
Unity	Rubkona	20	
Unity	Guit	7	

o. of HFs porte I on me in K 31	Timelin ss Percent ge of WK 31
4	100%
7	100%
12	100%
21	100%
10	100%
21	100%
26	100%
11	100%
19	100%
42	100%
32	100%
26	93%
12	92%
10	91%
13	81%
11	79%
6	38%
7	250/

nta of 31	ss of time in 31	ess Percentage of WK 31
6	4	100%
6	7	100%
6	12	100%
6	21	100%
6	10	100%
6	21	100%
6	26	100%
6	11	100%
6	19	100%
6	42	100%
6	32	100%
5	26	93%

13

10

13

11

11

11

5

0%

No. of HFs Reporte

regardle Completen

100%

91%

81%

79%

69%

71%



IDSR	IDSR timeliness & completeness performance at county level for week 31 and 30 of 2022 (2)												M				
STATE	COUNT	Number of reporting sites	No. of HFs Reported on Time in WK 31	age of	Reported regardles	Complet eness Percenta ge of WK 31	regardle ss of	Completen ess Percentag e of WK 30	STATE	COUNTY	Number of reporting sites	No. of HFs Reported on Time in WK 31	Timeliness Percentag e of WK 31	regardles	Completenes s Percentage of WK 31		Completenes s Percentage of WK 30
Jonglei	Pochall a	7	7	100%	7	100%	7	100%	Warrap	Tonj South	12	12	100%	12	100%	12	100%
Jonglei	Duk	15	15	100%	15	100%	15	100%	Upper Nile	Baliet	4	4	100%	4	100%	3	75%
Jonglei	Twic East	11	9	82%	9	82%	9	82%	Upper Nile	Panyikang	3	3	100%	3	100%	3	100%
Jonglei	Nyirol	10	8	80%	8	80%	8	80%	Upper Nile	Akoka	5	5	100%	5	100%	4	80%
EES	Kapoet a South	10	8	80%	8	80%	9	90%	Warrap	Tonj North	19	18	95%	18	95%	18	95%
EES	Lopa Lafon	18	14	78%	14	78%	14	78%	Upper Nile Warrap	Manyo Gogrial West	31	10 27	91% 87%	10 27	91% 87%	8 29	73% 94%
EES	Magwi	22	17	77%	17	77%	17	77%	Warrap	Tonj East	12	10	83%	10	83%	12	100%
Jonglei	Canal Pigi	12	9	75%	9	75%	10	83%	Warrap	Twic	26	17	65%	17	65%	21	81%
Jonglei	Fangak	19	14	74%	14	74%	15	79%	Upper Nile	Makal	7	4	57%	7	100%	4	57%
Jonglei	Pibor	7	5	71%	5	71%	6	86%	Warrap	Abyei	9	5	56%	5	56%	3	33%
EES	Torit	20	13	65%	14	70%	11	55%	Warrap	Gogrial East	15	8	53%	8	53%	8	53%
EES	Ikotos	27	17	63%	20	74%	18	67%	Upper Nile	Luakpiny Nasir	12	3	25%	3	25%	8	67%
EES	Kapoet a North	16	10	63%	10	63%	8	50%	Upper Nile	Melut	8	2	25%	2	25%	5	63%
Jonglei	Bor	35	21	60%	21	60%	21	60%	Upper Nile	Fashoda	16	3	19%	6	38%	8	50%
EES	Kapoet a East	12	7	58%	7	58%	7	58%	Upper Nile	Renk	11	2	18%	2	18%	0	0%
EES	Budi	21	6	29%	12	57%	12	57%	Upper Nile	Maban	17	3	18%	6	35%	10	59%
Jonglei	Ayod	15	3	20%	3	20%	13	87%	Upper Nile	Ulang	14	2	14%	2	14%	1	7%
	1 7						_			-							

Akobo

Uror

Jonglei

Jonglei

14

8

2

0

14%

2

1

14%

13%

4

1

29%

13%

Upper Nile

Upper Nile

Maiwut

Longechuk

0

0

5

9

3

5

60%

0

9

100%

Thanks to the State Surveillance Officers, County Surveillance Officers and Health Facility in-charges for sharing the weekly IDSR data

Thanks to all partners for supporting IDSR weekly reporting and sharing the line lists

To access the IDSR bulletins for 2022 use the link below:

https://www.afro.who.int/publications/south-sudan-weekly-disease-surveillance-bulletin-2022

This bulletin I cs produced by the Ministry of Health with Technical support from WHO

For more help and support, please contact:

Dr Joseph Lasu Hickson Director, Emergency Preparedness and Response

Ministry of Health Republic of South Sudan

Telephone: +211921395440

Email: josh2013.lasu@gmail.com

Dr. John Rumunu Director General Preventive Health Services

Ministry of Health

Republic of South Sudan Telephone: +211924767490

Email: ori.moiga@gmail.com

IDSR Bulletin Editorial Team

1.Mr. Ajak Ater, MoH - Email: ajakater014@gmail.com

2.Mrs. Sheila Baya, WHO- Email: bayas@who.int

3.Mr. Robert Lasu Martin, WHO -Email: lasur@who.int

4.Mrs. Rose Dagama, WHO - Email: dagamaa@who.int

5.Dr. Abraham Adut, WHO- Email: abenegoa@who.int

6.Dr. Tony Wurda, WHO-Email wurdatt@who.int

7.Dr Alice Ladu, WHO - Email ladua@who.int

8. Dr Antonio Oke, WHO -Email okea@who.int

9.Dr Aggrey Bategereza, WHO -Email bategerezaa@who.int

Notes

WHO and the Ministry of Health gratefully acknowledge the surveillance officers [at state, county, and health facility levels], health cluster and health pooled fund (HPF) partners who have reported the data used in this bulletin. We would also like to thank ECHO, USAID and World Bank for providing financial support.

The data has been collected with support from the EWARS project. This is an initiative to strengthen early warning, alert and response in emergencies. It includes an online, desktop and mobile application that can be rapidly configured and deployed in the field. It is designed with frontline users in mind, and built to work in difficult and remote operating environments. This bulletin has been automatically published from the EWARS application.

More information can be found at http://ewars-project.org













