



	NAMIBIA COVID	-19 \$	SITUATION REPORT NO. 828	
Outbreak Name	COVID-19 outbreak		Country affected	Namibia
Date & Time	25.06 .2022 17h00		Investigation start Date	14 March 2020
	HIGHLIGHTS/SITU	JATI	ON UPDATE (25/06/2022)	
CUMULA	ATIVE			
Tested 1 0	59 123			
Confirmed : Active s		>	A total of 166 081 cases ha	ave been recorded to-date,
Recovered 2		>	representing 6% of the total popula More female cases 88 304 (53%)	
Vaccin 1 st doses 498 122 2 nd doses 277	ated	>	Of the total confirmed cases, 5 6 with 1 new confirmed today. • 4 784 (84.4%) State; 898 (2	91 (3%) are Health Workers, L5.4%) Private, 9 (0.1%) Non-
Deaths 4	4061		Governmental Organizations.5 674 (100%) recoveries and	
TOTAL T	ODAY		The recovery rate now stands at 9 Khomas and Erongo regions rep	
Tested	210		cases with 54 604 (33%) and 23	
Confirm	ed 12		Of the total fatalities 3 713 (92% 348 (8%) are COVID-19 related de	
Active	555	≻	The case fatality rate now stands a	at 2.5% .
Recove	red 6			
Vaccin 1 st doses 75 2 nd doses 3				
Death	is 0			
_Table 1:	Distribution of confirme	d CO	VID-19 cases by region, 25 June	2022

	New cases	New re- infections	Cum re-infections	Cum confirmed excluding re- infections	Active cases	Recoveries	Cum Deaths	Cum deaths with co-morbidities	Non- COVID deaths	Health Workers
Erongo	0	0	446	23755	52	23714	430	355	5	527
Hardap	0	0	119	8801	6	8649	265	168	0	193
Kharas	0	1	314	10694	16	10830	162	138	0	323
Kavango East	1	0	74	6693	38	6497	230	132	2	311
Kavango West	0	0	4	865	23	823	23	21	0	50
Khomas	4	0	1 356	54603	179	54871	908	706	1	1 933
Kunene	1	0	72	5282	3	5192	159	110	0	165
Ohangwena	4	0	55	6204	141	5904	212	126	2	230
Omaheke	0	0	71	5379	17	5141	291	205	1	152
Omusati	0	0	59	7921	16	7620	344	211	0	289
Oshana	0	0	108	10871	35	10540	403	244	1	613
Oshikoto	0	0	79	8197	7	8056	211	160	2	388
Otjozondjupa	2	0	222	13186	19	13100	288	196	1	388
Zambezi	0	0	29	3630	3	3521	135	77	0	129
Total	12	1	3 008	166081	555	164458	4 061	2 849	15	5 691

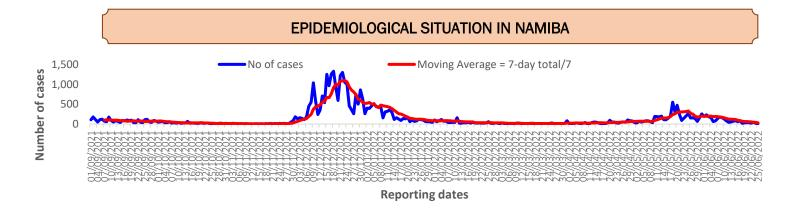
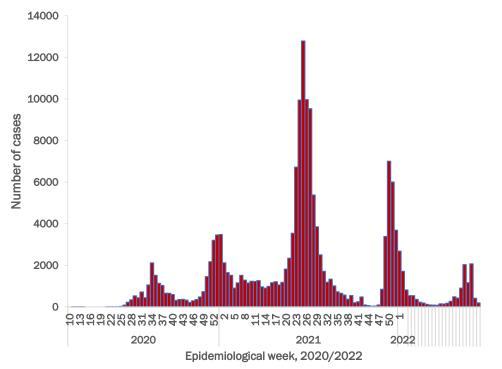


Figure 2: The 7 days moving average line chart for confirmed COVID-19 cases, 25 June 2022



- The highest peak of 12 787 (8%) cases was recorded during week 25 of 2021 (Figure 3).
- The country has started seeing a gradual reduction in the average number of confirmed cases from 1424 to 29 from epi-week 26 to 40 of 2021.
- Another peak of 7005 cases was recorded in week 50 of 2021
- The number of cases have started increasing again in the last three weeks as seen on the graph.
- The National Call Center continues operations for 24 hours daily.
- Today (25/06/2022), 227 calls were answered.

Figure 3: Epi-curve for confirmed COVID-19 case, 25 June 2022

Table 4: Number of people in quarantine 25 June 2022

- Since March 2020, 96 287 people have been placed into quarantine around the country.
- A total of 193 people are currently in quarantine, with 14 new admissions.

Region	Newly quarantined 24 hours	Cumulative number	Number discharged	Number in quarantine now
Erongo	0	8340	8340	0
Hardap	0	3269	3269	0
Kavango (East and West)	0	1816	1799	17
Khomas	0	3781	3781	0
Kharas	0	10000	10000	0
Kunene	0	6930	6925	5
Ohangwena	0	924	924	0
Omaheke	0	23122	23019	103
Omusati	0	4013	4013	0
Oshana	0	402	402	0
Oshikoto	14	29506	29462	44
Otjozondjupa	0	1932	1932	0
Zambezi	0	2252	2228	24
Total	14	96287	96094	193

Table 3: COVID-19 specimen recorded at the Laboratories25 June 2022

VARIABLES	TOTAL
Total samples received by the Laboratory	1 059 071
Total samples tested	1 039 417
Total samples re-tested	19 537
Total positive results	166 081
Total negative results	873 183
Total samples discarded	117
Invalid results	0
Total pending results	0
Indeterminant/Inconclusive	153
Suspected cases in 24 hours (excluding re-tests)	208

- Of the total confirmed cases, 99 639 (60%) are in the 20-49 years age-brackets which constitutes the majority of the recorded cases.
- A total of 26 640 (16%) of the confirmed cases are among the 5-19 years category.
- A total of 19 077 (11%) of the confirmed cases are among the 50 - 59 years group.
- The under 5 years age group make up 3 689 (2%) of the total cases whereas, 17 036 (10%) are above 60 years of age.

- The laboratory testing capacity has been enhanced; with a total of twenty-three (23) laboratories carrying out the testing of samples: NIP, Path-Care, UNAM Molecular, Central Veterinary Laboratory, Namib Poultry, NAMDEB, NamPath, Namibia Central Pathology, DiagnoLab, High Care, Alpha Medical Laboratory,NCP, Maerua MC, Des-Jo Medical Test Centre, ProQuest Diagnostic Laboratory, MAXI, Medlink Laboratory Services, Biotech Medical, Covisure, Star Care, Soweto Medical Center, Hosea Kutako International Airport & Oshana Med Laboratory.
- To date, 1059 123 tests (including 19 537 re-tests) have been conducted by authorized laboratories.
- Since the beginning of the outbreak, 176 628 contacts of confirmed cases have been identified, 15 contacts were identified within the last 24 hours from 4 regions.
- Cumulatively, 174 085 contacts have completed their monitoring period, while 299 contacts are lost to followup and a total of 29 212 (18%) contacts of confirmed cases have tested positive.
- Today, **560 (100%)** out of **560** contacts were monitored.

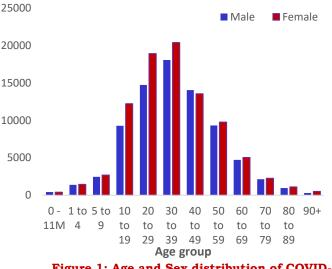


Figure 1: Age and Sex distribution of COVID-19 confirmed cases, 25 May 2022

Table 2: The current distribution for hospitalization of confirmed cases by region, 25 June 2022

Number of cases

Region	-	ed confirmed ases	Vaco	inated	Intensive	Care Unit	Vacci	nated
	Current	Previous	1 st dose	2 nd dose	Current	Previous	1 st dose	2 nd dose
Erongo	5	6	1	1	0	0	0	0
Hardap	3	3	0	0	0	0	0	0
Kharas	2	2	0	0	0	0	0	0
Kavango East	0	0	0	0	0	0	0	0
Kavango West	0	0	0	0	0	0	0	0
Khomas	7	7	0	2	2	2	0	0
Kunene	3	3	0	0	0	0	0	0
Ohangwena	4	4	0	0	0	0	0	0
Omaheke	0	0	0	0	0	0	0	0
Omusati	3	3	0	1	0	0	0	0
Oshana	11	11	0	1	0	0	0	0
Oshikoto	2	4	0	0	0	0	0	0
Otjozondjupa	1	1	0	1	0	0	0	0
Zambezi	0	0	0	0	0	0	0	0
Total	41	44	1	6	2	2	0	0

Table 6: Summary of COVID-19 vaccine 3rd doses administered, 25 June 2022

Region		Cumulative no. of pe	ersons vaccinated	
	Sinopharm	AstraZeneca	Pf izer	Booster Doses J&J
Erongo	2262	1044	3664	3664
Hardap	3467	888	1352	1352
Kharas	1725	430	588	588
Kavango East	1450	508	845	845
Kavango West	1451	575	836	836
Khomas	4146	1846	7236	7236
Kunene	2419	797	810	810
Ohangwena	1045	317	103	103
Omaheke	3227	1535	1060	1060
Omusati	2367	860	830	830
Oshana	2456	615	845	845
Oshikoto	1707	453	366	366
Otjozondjupa	2585	1178	1361	1361
Zambezi	847	148	162	162
Total	31154	11194	20058	20058

Table 5: Summary of COVID-19 vaccine doses administered, 25 June 2022

Region	with doses o AstraZeneca,Spu	persons vaccinated f Sinopharm, Itnik V, Pfizer and a Johnson	Targeted Population	Vaccination Coverage (%)	Workers vaccir Sinopharm, Astr	no. of Healthcare nated with doses of aZeneca, Sputnik V, assen & Johnson
	1 st dose	Fully vaccinated			1 st doses	Fully vaccinated
Erongo	43 699	39078	161 966	24%	1451	1115
Hardap	30 456	26082	69 121	38%	551	455
Kharas	24 644	20945	69 786	30%	839	514
Kavango East	43 702	33205	105 223	32%	1291	1038
Kavango West	33 350	26888	57 210	47%	444	401
Khomas	105 630	93431	362 620	26%	4112	3097
Kunene	30 066	24521	72 991	34%	695	542
Ohangwena	33 677	27568	174 546	16%	894	720
Omaheke	24 104	21664	53 002	41%	430	342
Omusati	29 373	26003	179 370	14%	1030	811
Oshana	25 689	22890	143 395	16%	1657	1364
Oshikoto	26 554	23355	144 912	16%	897	788
Otjozondjupa	36 407	32410	112 119	29%	929	685
Zambezi	10 771	9900	73 010	14%	720	679
Total	498 122	427940	1 779 271	24%	15940	12551

PUBLIC HEALTH ACTION (S)

> The COVID-19 vaccination programme is ongoing throughout the country.

> The public is encouraged to continue adhering to COVID-19 preventative measures as the situation is being observed.

> The government and development partners continue to prioritize the continuation of essential health services.

CHALLENGES	RECOMMENDATIONS
Slow vaccine uptake among members of the public, and circulation of anti-vaccination information.	Encourage the public to get vaccinated and strengthen community health awareness to counteract anti-vaccination information in
	circulation.

APPROVED

•••	•••	•••	•	•	•	•	•	• •	•	•	•	•	•	•	•	•	•	•	•	•	•	•	•	•	•	•	•	•	• •	• •	• •	• •	•	•	•	•	•	•	•	•	•	•	•	•			

INCIDENT MANAGER 25 JUNE 2022		SECRETARIAT
	For enquiries, please contact	
	Namibia Public Health Emergency Operations Centre;	
	PHEOC@mhss.gov.na	
	0800 100 100	
	0851 100 100	

.....