South Sudan

Integrated Disease surveillance and response (IDSR)

Epidemiological Bulletin Week 18, 2021 (May 03- May 09)





- In week 18, 2021 IDSR reporting timeliness was 88% and completeness was 95% at health facility level. Timeliness was 79% and Completeness was 93% for EWARS partners supported sites were at 84%
- Of the 86 alerts in week 18, 2021; 74% were verified 5% were risk assessed and 5% required a response. Malaria (28), AWD (25), ARI (6), measles (2) and bloody diarrhea (16) were the most frequent alerts in week 18, 2021
- Confirmed Rubella Outbreak in Nagero County, Western Equatoria State as all 3 samples tested positive for Rubella IgM
- Malaria remains the top cause of morbidity and accounted for 50,747 cases (49.7% of OPD cases)
- Total of 10 641 COVID-19 confirmed cases and 115 deaths, CFR of 1.09%
- Other hazards include floods (unseasonal) in over 4 counties; HEV in Bentiu PoC and Rubella in 2 counties.

SURVEILLANCE PERFORMANCE



For the Integrated Disease Surveillance (IDSR) network and Early warning alert and response network (EWARN)



IDSR timeliness performance at State level for week 18 & 17 of 2021



Completeness States Ranking	States	Number of reporting sites	No. of HFs Reported on Time in WK 18	Timeliness Percentage of WK 18	No. of HFs Reported on Time in WK 17	Timeliness Percentage of WK 17
1st	WES	213	213	100%	213	100%
2nd	Warrap	123	118	96%	118	96%
3rd	Lakes	113	105	93%	106	94%
4th	CES	117	104	89%	104	89%
5th	NBGZ	133	117	88%	117	88%
6th	Unity	94	80	85%	82	87%
7th	EES	142	116	82%	119	84%
8th	Jonglei	112	91	81%	91	81%
9th	Upper Nile	117	91	78%	91	78%
10th	WBGZ	78	57	73%	57	73%
	South Sudan	1242	1092	88%	1098	88%

<60%	Poor
61%-79%	Fair
80%-99%	Good
100%	Excellent

Both timeliness of IDSR reporting (supported by EWARS mobile) at health facility level in week 18 and 17 were both 88%. 8 states were above the target of 80% except for 2 states Upper Nile and WBGZ **Reporting challenges:** Insecurity, internet access and new partners

IDSR completeness performance at State level for week 18 & 17 of 2021

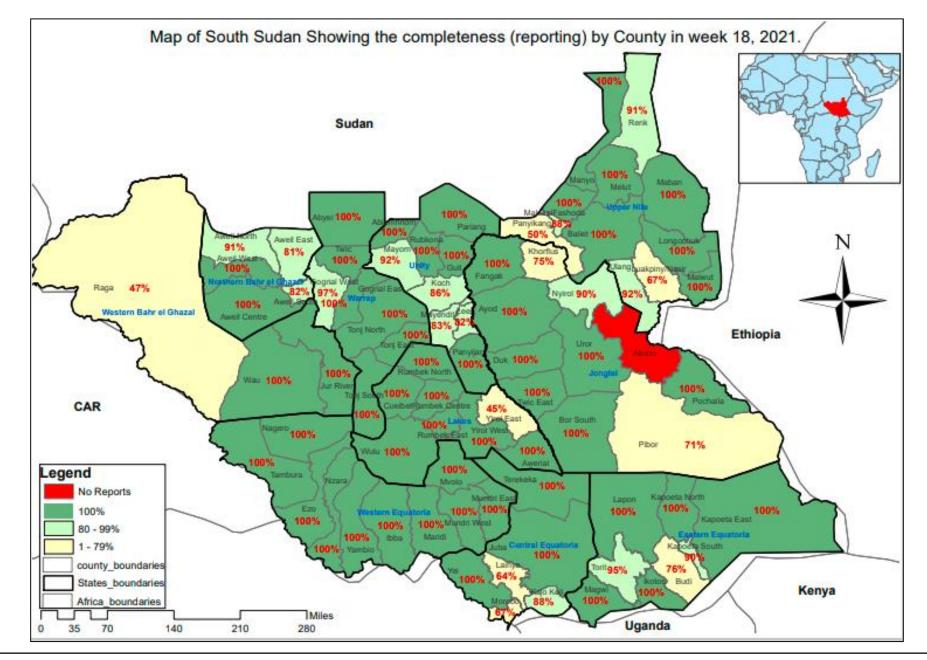


Completeness States Ranking	States	Number of reporting sites	No. of HFs Reported regardless of time in WK 18	Completeness Percentage of WK 18	No. of HFs Reported regardless of time in WK 17	Completeness Percentage of WK 17
1	WES	213	213	100%	213	100%
2	Warrap	119	119	100%	111	93%
3	Jonglei	112	107	96%	92	82%
4	EES	142	135	95%	136	96%
5	Lakes	113	107	95%	111	98%
6	Unity	94	88	94%	88	94%
7	CES	117	109	93%	111	95%
8	NBGZ	131	121	92%	125	95%
9	Upper Nile	122	110	90%	115	94%
10	WBGZ	78	70	90%	71	91%
	South Sudan	1241	1179	95%	1173	95%

KEY

<60%	Poor
61%-79%	Fair
80%-99%	Good
100%	Excellent

The completeness of IDSR reporting (supported by EWARS mobile) at health facility level was 95% in week 18 and 17 too. All states were above the target of 80% except for WES



Disclaimer: The boundaries and names shown and the designations used on this map do not imply the expression of any opinion whatsoever on the part of the World Health Organization concerning the legal status of any country, territory, city or area or of its authorities, or concerning the delimitation of its frontiers or boundaries.

Surveillance: EWARS performance indicator by partner for week 17 of 2021



Partner	HFs	Reporting		Performance	
PARTER	Number of reporting sites	# of reports received regardless of Time in Week 18	Completeness of Week 18	# of reports received regardless of Time in Week 17	Completeness of Week 17
Medicair	2	2	100%	2	100%
World Relief	2	2	100%	2	100%
UNIDOR	2	2	100%	2	100%
ALIMA	3	3	100%	3	100%
TADO	6	6	100%	6	100%
GOAL	2	2	100%	2	100%
CMD	1	1	100%	1	100%
IHO	2	2	100%	2	100%
НАА	6	6	100%	6	100%
RHS	1	1	100%	1	100%
IRC	1	1	100%	1	100%
SSHCO	1	1	100%	1	100%
HFO	2	2	100%	1	50%
UNH	2	2	100%	0	0%
IOM	12	11	92%	11	92%
IMC	24	20	83%	24	100%
HFD	6	5	83%	6	100%
MSF-E	6	4	67%	6	100%
MSF-H	5	0	0%	5	100%
Medair	4	0	0%	3	75%
TRI-SS	2	0	0%	1	50%
TOTAL	92	73	79%	86	93%

The Completeness for EWARS partners supported sites was at 79% in week 18 compared to 93% in week 17, 2021



Alert management including detection; reporting; verification; risk assessment; & risk characterization





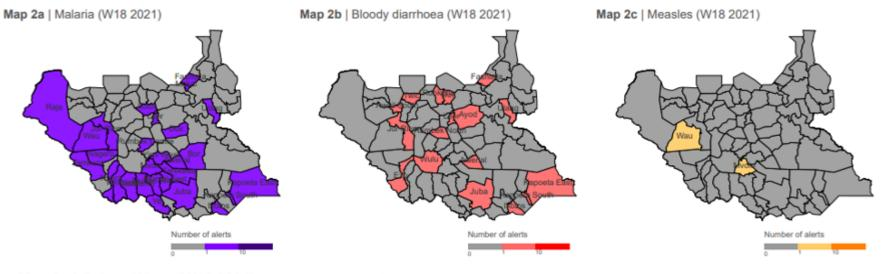
State	Acute jaundice syndrome	Acute Respiratory Infections (ARI)	Acute Watery Diarrhoea	Bloody Diarrhoea	Malaria	Measles	Yellow Fever	Guinea Worm	Covid-19	Total alerts
CES		1	3	1	2					7
EES			2	3	3					8
Jonglei			2	1						3
Lakes			3	3	5					11
NBGZ			1	1						2
Unity		2	2	3	2				1	10
Upper Nile		2		2	5					9
Warrap	1		2				1		1	5
WBGZ		1	4	1	6	1		1		14
WES			6	1	5	1			4	17
Total alerts	1	6	25	16	28	2	1	1	6	86

г П

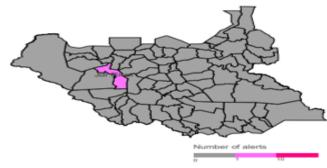
During this week:

- 6 ARI alerts: 1 from CES sample was collected and tested positive for COVID-19, 2 from Unity State sample collected and tested for COVID-19,, 2 from Upper Nile sample collected .1 from WBGZ sample collected and tested positive for COVID-19.
- 25 AWD alerts: 3 from CES ,2 from EES (all samples collected and were shipped to NPHL), , 2 from Jonglei State (all samples collected and were shipped to NPHL), 3 from Lakes State, 1 from NBG State, 2 from Unity, 2 from Warrap State , 4 from WBGZ State (samples collected and were shipped to NPHL), , 6 from WES all treated as normal diarrhea.
- 16 ABD alerts: 1 from CES, 3 from EES patients given treatment, 1 from Jonglei State, 3 from Lakes State, 1 from NBG State, 3 from Unity investigated, 1 from WBGZ investigation under way, 2 from Upper Nile State sample will be collected, 1 from WES.
- 28 Malaria alerts:, 2 from CES, 3 from EES, 5 from Lakes State, 2 from Unity, 5 from Upper Nile State, 6 from WBGZ, 5 from WES, all these are due to the high increase of malaria cases in the Country.
- 1 AJS alert: this alert was from Warrap state, Abyei County in Juljok MSF Hospital. Investigations were done and alert was discarded.
- 6 COVID-19 alerts: 1 from Unity, 1 from Warrap, 4 from WES State all tested positive for COVID-19
- 1 Guinea Worm alert: this was triggered from WBG state, Jur River county in Adet PHCU
- 2 Measles alerts: 1 from WBG state ,Wau County in IOM Jebel Kher Clinic and 1 WES State , Ezo County, Ezo PHCC
- 1 Yellow Fever Alert: this is from Warrap State, Abyei county in Juljok MSF Hospital, Investigation was conducted, and sample was collected for testing

Alert: Map of key disease alerts by county of week 18 of 2021



Map 2e | Guinea Worm (W18 2021)





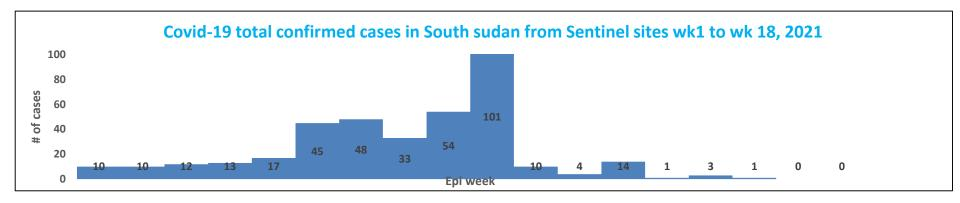


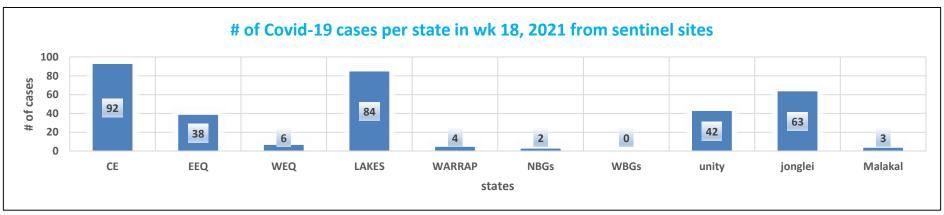
9



Major suspected outbreaks in South Sudan in 2020







- As of 28th April 2021, a total of 138 samples were collected from three sentinel sites in Juba with 131 samples testing negative for influenza; one (1) positive for COVID-19; and six (6) positive for influenza B (Sub-typing pending)
- There are currently 13 Covid-19 designated sentinel surveillance sites in Juba and States Hospitals that are collecting epidemiological data and samples from Covid-19/ILI/SARI cases. A total of 7715 samples have been collected in 2021 with 546 (7.0%) being positive for COVID-19 from sentinel sites.

ACTIVE OUTBREAKS AND PUBLIC HEALTH EVENTS



Brief epidemiological description and public health response for active outbreaks and public health events`



Update on floods and response

- The flooding forecast continues to be monitored. Rainfall forecast for 25 May to 1 June 2021 projects a moderate rainfall between 50 - 200 mm in western South Sudan (Western Bahr el Ghazal, Northern Bahr el Ghazal, Warrap and Western Equatorial states), parts of south-western Ethiopia and a few areas in central and western Kenya.
- Updating of flooding contingency planning and prepositioning of essential supplies including emergency health kits are underway.
- The locations affected by recent flooding include Ayod (25 000 people), Fangak (67 000 people) and Canal/Pigi (unknown).

*

Updates on Public Health Response

- 1. Health partners continue to expand access to health services through the reestablishment of critical static primary health care and mobile service delivery across the six 'Priority 1'counties of Pibor, Akobo, Tonj East, Tonj South, Tonj North, and Aweil South
- 2. WHO secured 1.3 M USD from UN CERF for rapid response scale-up in Pibor and Akobo by supplementing the available funding for three responding partners. The support will go towards the provision of emergency obstetric and neonatal care, and integrated mobile outreaches in areas with critical response gaps.
- 3. Weekly trends of the top causes of morbidity and mortality are being monitored for potential upsurges and timely investigation. New reporting sites have been created for emergency partners who have begun response scale-up in Akobo, Tonj East, Tonj South and Aweil South.
- Integrated Disease Surveillance and Response (IDSR) training for healthcare workers and rapid response teams targeting 40 participants are planned to kick off on 29 May 2021 in Pibor.

5. Emergency Mobile Medical team continues to provide integrated mobile health and nutrition services in Greater Pibor Administrative Area (GPAA). So far, 3 281 outpatient consultations, 250 measles vaccination, 200 oral cholera vaccination and 778 under-five children screened for malnutrition were done in Lekuagule and Gumuruk in the Greater Pibor Administrative Area.

6. After completion of two rounds of polio vaccination campaigns in the counties, mop-up vaccination activities are planned to take off in Akobo where the post-campaign evaluation indicated low coverage.

7. The cholera preparedness and readiness measures are ongoing in Pibor, Akobo and other counties bordering Ethiopia where there was an active cholera outbreak. WHO continues to support health partners to step up investigation and sample collection from the alerts generated from the priority counties.

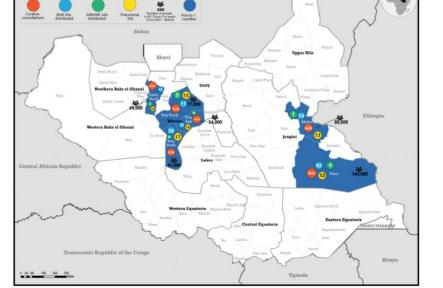
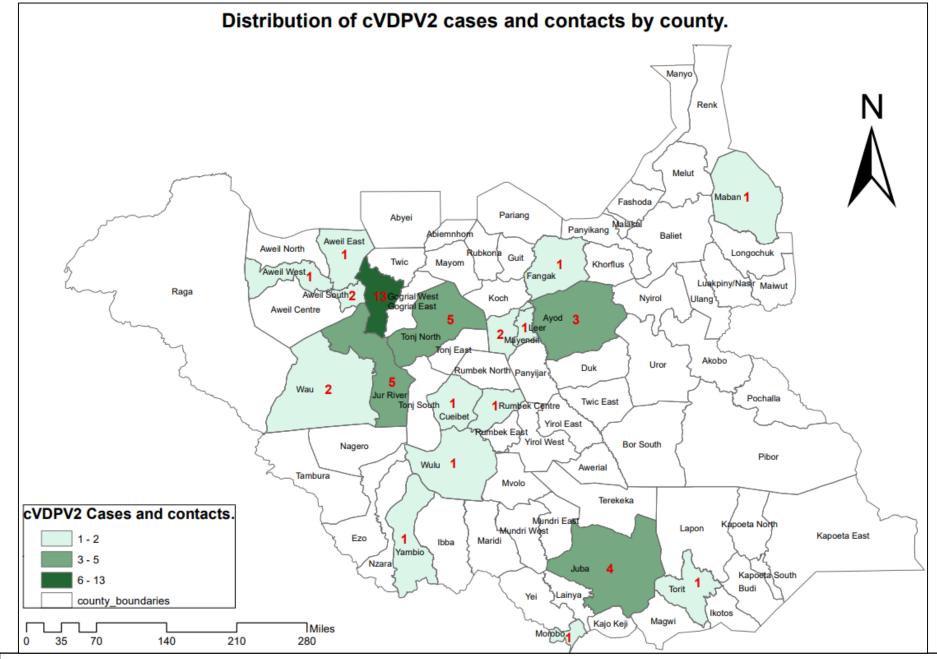


Figure 2: Emergency health kits delivered, and weekly consultations conducted in the six priority IPC 5 counties as of week 19 2021





Disclaimer: The boundaries and names shown and the designations used on this map do not imply the expression of any opinion whatsoever on the part of the World Health Organization concerning the legal status of any country, territory, city or area or of its authorities, or concerning the delimitation of its frontiers or boundaries.

Bacteriology lab updates as of 6 May, 2021

Epi-week	County (no. of samples)	Specimen tested (n)	Sample type	Suspected diseases	Lab Results	Comment
52	Bor South	2	stool	Cholera	No Growth for all enteric pathogens	
1	Juba	1	stool	Cholera	<mark>Growth for E Coli</mark>	
1	Juba	1	stool	Cholera	No Growth for V. Cholerae	
1	Ibba	1	stool	Cholera	No Growth	
1	Rumbek East	1	CSF	Meningitis	No Growth	
1	Aweil Centre	1	stool	Shigellosis	Growth of <i>Shigella Spp</i>	
2	Abyei (Agok)	1	stool	Cholera	Growth for non V. Cholerae	
5	Ibba	2	stool	Cholera	Growth for E.Coli	E.coli normally cause diarrhea in children < 5
5	Gogrial west	7	stool	Cholera	No Growth for V. Cholerae	
15	Torit	5	Stool	Shigellosis	<mark>Growth for <i>Shigella Spp</i> In 2 specimen</mark>	Non Pathogenic bacteria isolated in other 4 samples
16	Wau	2	Stool	Cholera	Non pathogenic bacteria isolated	
16	Juba (Mangalla IDP Camp)	6	Stool	Shigellosis	<mark>Growth for <i>Shigella Spp</i> In 3 specimen</mark>	No Growth in the other 3 specimens

- From week 1 to week 16 2021, 16 samples of acute watery diarrhea samples were received from around 6 counties. Samples were cultured and results showed no growth for *V. Cholerae in* all samples; 05 samples shows growth for *E. Coli* but serotype testing is pending for further characterisation
- The same period, 11 bloody diarrhea samples were cultured and 06 samples show growth for *Shigella species* for samples from Torit, Juba and Ibba counties; but serotype testing is also pending for further characterisation

Measles Lab update 3 May 2021

S/N	County	Total Number of Samples tested	Measles IgM Positive	Rubella IgM Positive	Comment
1	TAMBURA	3	0	1	One indeterminate results
2	IBBA	1	0	0	
3	Nagero	3	0	3	
4	MUNDRI East	1	0	0	
5	Tonj South	2	0	0	
6	Pibor	1	1	0	
7	Ezo	2	0	1	One indeterminate results
8	Kapoeta North & East	2	0	0	Indeterminate K. East
9	Magwi	1	0	0	
10	Yei, Yambio & Maridi	3	0	0	
11	Aweil Center	2	0	0	
	TOTAL	21	1	5	

• 21 samples sent in March and April, only one sample tested positive for Measles IgM from Greater Pibor, and five other results are indeterminate

• New Rubella Outbreak in Nagero County as all 3 samples tested positive for Rubella Igm

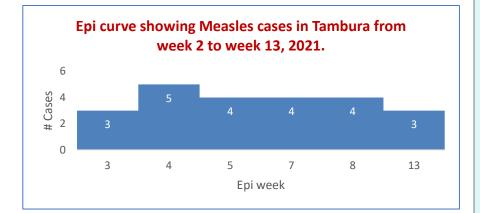


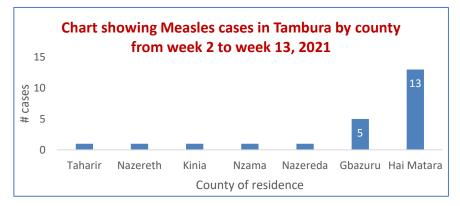
Aetiological			New Cumulative		Interventions			
Aetiological agent	Location (county)	Date first reported	cases since last bulletin	cases to date (attack rate %)	Case management	Vaccination	Health promotion	WASH
Ongoing epide	mics							
Hepatitis E	Bentiu PoC	03/01/2018	0	556 (0.013)	Yes	No	Yes	Yes
cVDPV2	25 counties	11/06/2020	0	54	Yes	Yes	Yes	Yes
		18/09/2020						
Rubella	Tambura	11/1/2021	0	23 (0.13)	Yes	No	Yes	Yes
Rubella	Nagero	01/03/ 20201	0	3	Yes	No	Yes	N/A

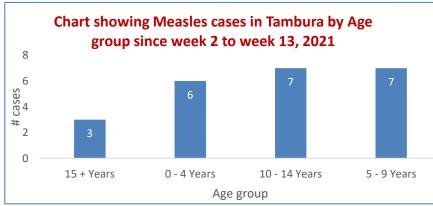


Response

Confirmed Rubella outbreak in Tambura County







Descriptive epidemiology

- WES started to report cases of suspected Measles in week 2, 2021. Up to week 10, 2021 a total of 32 cases have been listed.
- 12 samples were collected for testing and only one tested measles IgM positive and 5 samples tested Rubella IgM positive
- There were (3) new case reported in week 13, 2021, total of 23 cases.
- No new cases have been line listed since week 13, 2021
- No deaths were reported
- 57% are female and 43% are male.
- Age group 0- 9 years had the most cases with (68%).
- Most affected area is Hai Matara with 13 cases.

Response Actions:

- Surveillance and line-listing are ongoing
- Case management is ongoing

Age group	Cases	percentage	CUM. %
15 + Years	3	34%	34%
0 - 4 Years	6	34%	69%
10 - 14 Years	7	21%	90%
5 - 9 Years	7	10%	100%
Grand Total	23	100%	



Response



Confirmed Rubella outbreak in Nagero County, WES

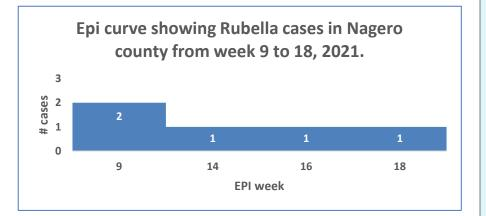
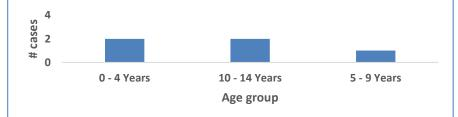


Chart showing Rubella cases in Nagero county by Age group from week 9 to 18, 2021.





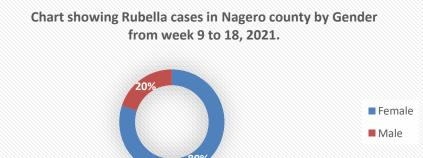


Descriptive epidemiology

- Nagero County started to report cases of suspected measles in week 9, 2021
- 3 samples were collected for testing and all 3 samples tested Rubella IgM positive
- Total of 5 cases reported from week 9, there was
 (1) new case reported in week 18, 2021
- No deaths were reported
- 80% are female and 20% are male.
- Age group 0- 14 years had the most cases
- Most affected area are Hai Matara and Namutina with 4 cases.

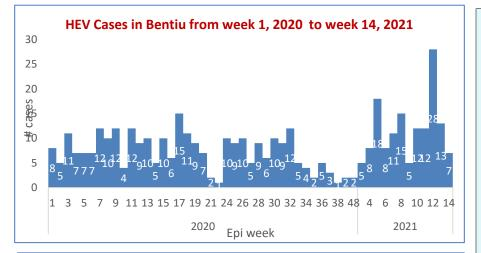
Response Actions:

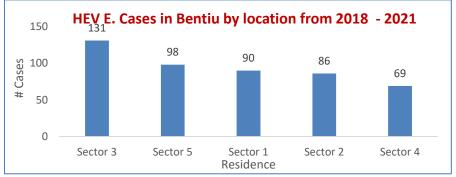
- Surveillance and line-listing are ongoing
- Case management is ongoing





Hepatitis E, Bentiu PoC (1)

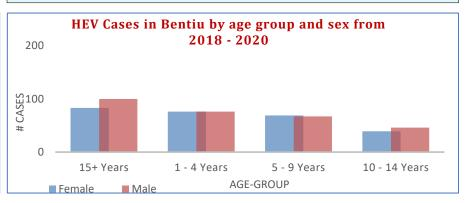




Age-Group	Alive	Dead	Grand Total	Percentage	CFR	Cum. %2
1 - 4 Years	152		152	27%	0%	27%
10 - 14 Years	85		85	15%	0%	43%
15+ Years	180	3	183	33%	2%	76%
5 - 9 Years	134	2	136	24%	1%	100%
Grand Total	551	5	556	100%	0.01	

Descriptive epidemiology

- The persistent transmission of HEV in Bentiu PoC continues with **556** cases since beginning of 2019
- There were (7) new cases reported in week 14, 2021
- All the cases were managed as outpatient cases except for seven cases who were admitted
- 5 deaths reported in 2019 and 2020
- 48% are female and 52% are male.
- Age group less than 15 years had the most cases with (67%) cases.
- At risk of adverse outcomes when infected in the 3rd trimester of pregnancy
- Use of unsafe drinking water likely to be source of infection
- Up to week 14, 2021; there were 556 cases of HEV in Bentiu PoC including 5 deaths (CFR 0.9%)
- There is an upsurge of HEV cases since the beginning of 2021. There-fore calls for review to establish and address the WASH gaps.



Recommendations

- Supportive case management guided by the HEV protocol is ongoing
- Key messages on HEV prevention should continue within the community through HPs, CHWs and Kondial Radio
- With current COVID -19 Pandemic Outbreak, WASH partners to increase the coverage of hand washing facilities within the PoCs community.
- Other Wash intervention like increasing the access for clean water and improving the water storage in the affected individuals should be made urgently by distributing the water storage containers that will be the only way to mitigate this problem and stop the HEV outbreak.
- The WASH Cluster/HEV task force should engage in group discussion with Community leaders and woman group at water distribution points to understand their opinions on issue of Collapsing Jerry cans distribution.
- Monitoring the FRC levels at the taps stands in the different sectors, and the concentration of chlorination should maintain at 0.5-1mg/L as the point of collection
- There is an upsurge of HEV cases since the beginning of 2021. This therefore calls for review to establish and address the WASH gaps.

			New cases	Cumulative	Interventions			
Aetiological agent	Location (county)	Date first reported	New cases since last bulletin	cases to date (attack rate %)	Case management	Vaccination	Health promotion	WASH
Controlled epide	mics							
Measles	Juba	21/11/2019	NR	6(0.1667)	Yes	No	Yes	N/A
Measles	Tonj East	12/12/2019	NR	61(0.98)	yes	Yes	Yes	N/A
Measles	Bor	17/01/2020	NR	14(0.214)	yes	No	yes	N/A
Measles	Jebel Boma	10/12/2019	NR	96(0.063)	yes	No	Yes	N/A
Measles	Kapoeta East	18/01/2020	NR	16(0.625)	yes	No	Yes	N/A
Measles	Aweil East	29/12/2019	NR	664 (0.127)	Yes	Ν	0	Yes
Measles	Pibor	27/1/2020	NR	355 (0.0028)	Yes	Ye	S	Yes
Measles	Wau	5/1/2020	NR	39 (0.051)	Yes	Ye	S	Yes
Measles	Ibba	25/1/2020	0	55 (0.36)	Yes	Ye	S	Yes



EBOLA VIRUS DISEASE (EVD)



Updates EVD Outbreaks in N. Kivu Province DRC and Guinea as of 3 May , 2021

North Kivu, DRC – This outbreak was declared over on 3 May 2021

- On 3 May 2021, the 12th Ebola Virus outbreak in North Kivu DRC was declared over.
- A total of 11 confirmed cases and one probable case with six deaths (CFR 50%) and six recoveries were recorded in four health zones since 7 February 2021
- Swift initial response contributed to rapid conclusion of outbreak

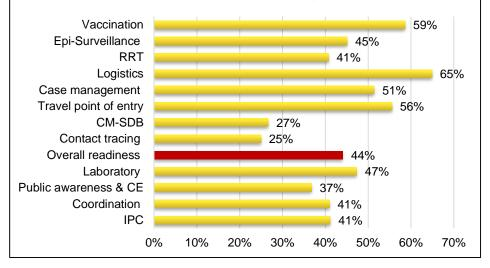
Guinea – The 42 – day county down to declare the outbreak over started on 8 May 2021

- Situation remains stable with no new cases confirmed in the past 21 days
- Appearance of 19 new suspected cases and alerts is a concern
- As of 1 May 2021: 23 cases (16 confirmed, 7 probable cases), and 12 deaths (CFR 52%) reported



South Sudan Level of EVD preparedness

Baseline EVD Readiness Capacities, February 2021



What is the next plan for South Sudan?

- Finalized the EVD preparedness checklist
- Finalized the risk assessment
- Finalized the 72 hours plan
- Prioritized activities based on the checklist
- EVD preparedness operational plan developed
- Drafted resource mobilization strategy
- Mapped potential donors

Operation plan with estimated cost

Pillars	Cost
Coordination	\$ 296,000
EP and S	\$ 318,000
RRT	\$ 316,000
RCCE	\$ 265,000
Case Management	\$ 400,000
Contact tracing	\$ 73,000
Laboratory	\$ 227,350
Vaccination	\$ 163,000
IPC	\$ 125,000
Logistic	\$ 115,000
ΡοΕ	\$ 260,000
	\$ 2,558,350 \$

COVID-19 Updates





COVID-19 Virus Situation Summary



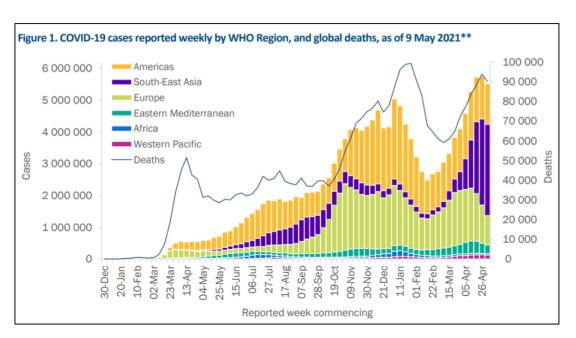
Situation update as of 9th May 2021

• Globally, as of 9 May 2021, there

have been **157 362 408 confirmed cases** of COVID-19, including **3 277 834 deaths** reported to WHO.

- As of **12 May 2021**, a total
 - of 1,264,164,553 vaccine

doses have been administered.



WHO: https://www.who.int/health-topics/coronavirus

COVID-19 Response in South Sudan as of 9 May , 2021

- *
- 10 641 confirmed cases, including 337 imported cases, and 115 (case fatality rate of 1.1%) deaths have been reported in South Sudan since the beginning of the outbreak. The case count in the country has been decreasing for the past ten epidemiological weeks.
- 35 (44%) counties out of the 80 counties in the country have confirmed COVID-19 case as of the end of week 18 2021.
- This week showed a 39.1% decrease in the number of reported cases compared to Week 17. This
 is the eleventh consecutive week of a decreasing trend in case count. There were no new
 confirmed deaths in Week 18
- Average positivity peaked at 22.4% in Week 07. However, average positivity yields have been declining for the last ten epi weeks, reaching a low of 1.0% this week, likely indicating that the second wave has ended.
- No alert tested positive for COVID-19 this week. Cumulatively, 26562 alerts have been reported, of which 2533 (95.4%) have been verified, and 2452 (96.8%) of the verified alerts were sampled.
- Two SARS-CoV-2 lineages were detected in South Sudan. The first variant of interest (VOI) detected in the South Sudan samples is the A.23.1 lineage and the second one is the B.1.525 lineage
- At the end of Week 17, 4360 persons (3590 males, 770 females) have been vaccinated in Juba county. Of those vaccinated, 1136 (26.1%) were healthcare workers.

Overall Conclusions and Recommendations



Conclusion

- The overall performance of IDSR and EWARN reporting sites in week 17, 2021 is above the target of 80% in both Timeliness and Completeness
- (10 602 confirmed cases, including 337 imported cases, and 115 (case fatality rate of 1.09%) deaths Total 15,721 contacts identified, quarantined, & undergoing follow up as of week 17
- New Rubella Outbreak in Nagero County, Western Equatoria State
- Given the COVID-19 pandemic, it is critical that measures are stepped up to contain its spread.

- All partners should support CHDs & State Ministries of Health to undertake IDSR/EWARN reporting
- All health facilities should report, and conduct casebased investigation of suspect measles cases and routine measles immunization should be strengthened in all counties
- Strengthen capacities for COVID-19 containment through identifying and testing suspect cases, isolating confirmed cases, and quarantining contacts



Thanks to the State Surveillance Officers, County Surveillance Officers and Health Facility in-charges for sharing the weekly IDSR data

Thanks to all partners for supporting IDSR weekly reporting and sharing the line lists

To access the IDSR bulletins for 2020 use the link below:

https://www.afro.who.int/publications/south-sudan-weeklydisease-surveillance-bulletin-2020



IDSR timeliness & completeness performance at county level for week 18 of 2021 (1)



STATE	COUNTY	Number of reporting sites	No. of HFs Reported on Time in WK 18	Timeliness Percentage of WK 18		Completeness Percentage of WK 18	No. of HFs Reported regardless of time in WK 17	Completeness Percentage of WK 17	STATE	COUNTY	Number of reporting sites	No. of HFs Reported on Time in WK 18	Timeliness Percentage of WK 18	No. of HFs Reported regardless of time in 18	Completeness Percentage of WK 18	No. of HFs Reported regardless of time in WK 17	Completeness Percentage of WK 17
Lakes	Cueibet	15	15	100%	15	100%	15	100%	Jonglei	Pochalla	7	7	100%	7	100%	7	100%
Lakes	Rumbek North	7	7	100%	7	100%	7	100%	Jonglei	Fangak	17	16	94%	17	100%	17	100%
Lakes	Wulu	14	14	100%	14	100%	14	100%	EES	lkotos	27	25	93%	27	100%	27	100%
Lakes	Awerial	7	7	100%	7	100%	7	100%	EES	Torit	20	18	90%	19	95%	19	95%
Lakes	Yirol West	12	12	100%	12	100%	12	100%		Kapoeta							
NBGZ	Aweil Centre	15	15	100%	15	100%	15	100%	EES	South	10	9	90%	9	90%	10	100%
CES	Juba	46	46	100%	46	100%	46	100%	Jonglei	Duk	15	13	87%	13	87%	13	87%
CES	Yei	17	16	94%	17	100%	17	100%	Jonglei	Pibor	5	4	80%	4	80%	4	80%
Lakes	Rumbek Centre	23	21	91%	22	96%	22	96%	EES	Magwi	22	17	77%	21	95%	21	95%
NBGZ	Aweil North	33	30	91%	30	91%	30	91%	EES	Lopa Lafon	18	10	56%	17	94%	18	100%
WBGZ	Wau	28	25	89%	27	96%	27	96%	EES	Kapoeta	16	5	31%	15	94%	15	94%
NBGZ	Aweil West	37	33	89%	36	97%	36	97%	Jonglei	North Canal Pigi	12	9		11			
CES	Terekeka	20	17	85%	17	85%	17	85%		-			75%		92%	11	92%
Lakes	Rumbek East	24	20	83%	24	100%	24	100%	EES	Budi	21	10	48%	19	90%	19	90%
NBGZ	Aweil South	11	9	82%	11	100%	11	100%	Jonglei	Ayod	15	11	73%	12	80%	12	80%
WBGZ	Jur River	35	25	71%	34	97%	35	100%	EES	Kapoeta East	12	6	50%	9	75%	10	83%
NBGZ	Aweil East	37	27	73%	35	95%	35	95%	Jonglei	Twic East	11	0	0%	8	73%	8	73%
CES	Kajo Keji	17	12	71%	15	88%	15	88%	Jonglei	Nyirol	10	6	60%	6	60%	6	60%
Lakes	Yirol East	11	5	45%	9	82%	9	82%	Jonglei	Bor	35	20	57%	20	57%	20	57%
CES	Morobo	5	4	80%	4	80%	4	80%	Jonglei	Uror	8	0	0%	2	25%	2	25%
CES	Lainya	16	9	56%	11	69%	11	69%	Jonglei	Akobo	8	0	0%	0	0%	0	0%
WBGZ	Raja	15	7	47%	9	60%	9	60%	Warrap	Tonj North	14		0%		0%		0%

IDSR timeliness & completeness performance at county level for week 18 of 2021 (2)



STATE	COUNTY	Number of reporting sites	No. of HFs Reported on Time in WK 18	Timeliness Percentage of WK 18	No. of HFs Reported regardless of time in WK 18	Completeness Percentage of WK 18	No. of HFs Reported regardless of time in WK 17	Completeness Percentage of WK 17	STATE	COUNTY	Number of reporting sites	No. of HFs Reported on Time in WK 18	Timeliness Percentage of WK 18	No. of HFs Reported regardless of time in WK 18	Completeness Percentage of WK 18	No. of HFs Reported regardless of time in WK 17	Completeness Percentage of WK 17
Unity	Abiemnhom	4	4	100%	4	100%	4	100%	Warrap	Tonj South	14	14	100%	14	100%	14	100%
Unity	Panyijiar	15	15	100%	15	100%	15	100%	Upper Nile	Maiwut	5	5	100%	5	100%	5	100%
WES	Nzara	20	20	100%	20	100%	20	100%	Warrap	Gogrial West	31	30		31			
WES	Nagero	10	10	100%	10	100%	10	100%		_			97%		100%	31	100%
WES	Mundri West	21	21	100%	21	100%	21	100%	Upper Nile	Baliet	4	4	100%	4	100%	4	100%
WES									Warrap	Tonj East	14	13	93%	14	100%	14	100%
	Maridi	26	26	100%	26	100%	26	100%	Warrap	Tonj North	14	13	93%	14	100%	14	100%
WES	lbba	11	11	100%	11	100%	11	100%	Upper Nile	Renk	11	10	91%	11	100%	11	100%
WES	Mundri East	19	19	100%	19	100%	19	100%	Upper Nile	Melut	8	7	88%	8	100%	8	100%
WES	Yambio	42	42	100%	42	100%	42	100%	Upper Nile	Fashoda	18	15	83%	18	100%	18	100%
WES	Ezo	27	27	100%	27	100%	27	100%	Warrap	Abyei	10	8	80%	10	100%	10	100%
									Warrap	Twic	26	25	96%	25	96%	25	96%
WES	Mvolo	11	11	100%	11	100%	11	100%	Warrap	Gogrial East	15	14	93%	14	93%	14	93%
Unity	Mayendit	12	10	83%	12	100%	12	100%	Upper Nile	Manyo	10	8	80%	9	90%	10	100%
Unity	Pariang	11	9	82%	11	100%	11	100%	Upper Nile	Makal	7	4	57%	6	86%	6	86%
Unity	Guit	7	0	0%	7	100%	7	100%	Upper Nile	Akoka	5	4	80%	4	80%	4	80%
WES	Tambura	28	26	93%	26	93%	26	93%	Upper Nile	Ulang	14	11	79%	11	79%	11	79%
									Upper Nile	Longechuk	9	0	0%	7	78%	7	78%
Unity	Mayom	14	12	86%	13	93%	13	93%	Upper Nile	Panyikang	4	1	25%	3	75%	3	75%
Unity	Rubkona	15	12	80%	14	93%	14	93%	Upper Nile	Maban	17	10	59%	11	65%	11	65%
Unity	Koch	7	3	43%	6	86%	6	86%	Upper Nile	Luakpiny Nasir	12	5	42%	5	42%	5	42%
Unity	Leer	11	7	64%	8	73%	8	73%					42%		42%	3	42%



	Supporting Partners
WES	AMREF, World Vision, CUAMM, CDTY, OPEN
NBGZ	Malaria Consortium, Healthnet TPO, IRC, CEDS, IHO
CES	HLSS, SSUHA, Healthnet TPO, IHO,GOAL,TRI-SS,THESO,IMA,SSHCO
WBGZ	Cordaid, Healthnet TPO, CARE International, IOM, ALIMA
Warrap	GOAL, CCM, WVI, Malaria Consortium, UNKEA, Save the Children, MSF
Jonglei	Nile Hope, MDM, JDF, Livewell, CMD, HFO, EDA, CRADA, Malaria Consortium, CMA, ACSO, MEDAIR, CARE, World Relief
EES	Cordaid, HLSS, CCM
Lakes	Doctors with Africa (CUAMM)
Unity	Cordaid, UNIDOR, IRC, CHADO, CARE International, CRADA, CASS, IOM, Samaritan's Purse
Upper Nile	Cordaid, WVI, RI, IMC, NIDO, UNKEA, MC, SSAID,CORDAID ,IOM,HFD,TADO

This bulletin I cs produced by the **Ministry of Health with Technical** support from WHO

For more help and support, please contact:

Dr. John Rumunu

Director General Preventive Health Services **Ministry of Health Republic of South Sudan** Telephone: +211924767490 Email: ori.moiga@gmail.com

Mr. Angelo Majak Goup A/Director, Emergency Preparedness and Response Ministry of Health, RSS Tell: +211929830530 Emails: majakdegoup99@gmail.com

IDSR Bulletin Editorial Team

1.Mr. Ajak Ater, MoH - Email: ajakater014@gmail.com 2.Ms. Sheila Baya, WHO- Email: bayas@who.int 3.Mr. Robert Lasu Martin, WHO -Email: lasur@who.int 4.Mrs. Rose Dagama , WHO - Email: dagamaa@who.int 5.Dr. Abraham Adut, WHO- Email: abenegoa@who.int 6.Dr. Alice Igale Lado, WHO - Email: ladua@who.int 7.Dr. Joseph Wamala, WHO - Email: wamalaj@who.int 8.Dr. Argata Guracha Guyo, WHO - Email: guyo@who.int

Notes

WHO and the Ministry of Health gratefully acknowledge the surveillance officers [at state, county, and health facility levels], health cluster and health pooled fund (HPF) partners who have reported the data used in this bulletin. We would also like to thank ECHO and USAID for providing financial support.

The data has been collected with support from the EWARS project. This is an initiative to strengthen early warning, alert and response in emergencies. It includes an online, desktop and mobile application that can be rapidly configured and deployed in the field. It is designed with frontline users in mind, and built to work in difficult and remote operating environments. This bulletin has been automatically published from the EWARS application.

More information can be found at http://ewars-project.org









