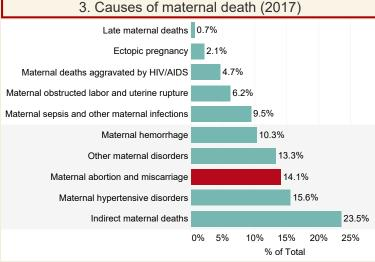
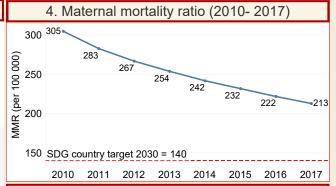


ABORTION HEALTH PROFILE

ZAMBIA 2019

General Statistics		Legal status of abortion		
Total population (000's), 2019	17,861		Not specif	Yes
		On request	0	
Total female population (15 - 49 years) (000's), 2019	4,349	For economic or social reasons	0	
		In cases of foetal impairment		~
Unintended pregnancies (000's), 2019	577	In cases of incest	0	
		In cases of intellectual/cognitive disability of the woman	0	
Adolescent birth rate (per 1000 women aged 15-19 years), 2017	135	In cases of rape	0	
		To preserve a woman's health	0	
Proportion of women who make their own informed decisions regarding sexual relations (% of women aged 15-49 years), 2014	71	To preserve a woman's mental health		~
		To preserve a woman's physical health		~
Total fertility rate 15-49 (births per woman), 2018	5	To save a woman's life		~
		Other		~



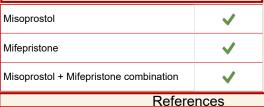


5. Annual average rate of reduction: 2010-2017 vs 2010-2030 Current AARR in MMR 5.1%

Expected AARR to reach MMR target 2030 7. Available in National Essential

8. Post-abortion contraceptive acceptance

5.5%



Medicines List - (2015)



99 109 100 104 93 80 63 67 68 60 66 66 32 34 34 34 35 31 27 20 26 25 24 24 23

2015

Year

2016

120

2018

114

2017

6. FP indicators and unsafe abortions

averted due to modern contraceptive use

- 35 1: United Nations, Department of Economic and Social Affairs, Population Division (2019). World Population Prospects 2019, custom data acquired via website in July 2020; DHS and national surveys compiled in WHO Global Observatory and UNFPA global databases accessed in July 2020; ICF, 2015. The DHS Program STATcompiler. Funded by USAID. Available from: http:// Accessed July 2020
 - 2: Global Abortion Policy Database (https://abortion-policies.srhr.org/) accessed in July 2020
 - 3: Global Burden of Disease Study 2017 (GBD 2017) Results Seattle, United States: Institute for Health Metrics and Evaluation (IHME), 2018.
 - Available from http://ghdx.healthdata.org/gbd-results-tool
 - 4: Trends in maternal mortality 2000 to 2017: estimates by WHO, UNICEF, UNFPA, World Bank Group and the United Nations
 - 6: From FP2020 2019 Progress Report, most recent national surveys (DHS,PMA2020, MICS,RHS and other national surveys).
 - At: http://progress.familyplanning2020.org/resources
 7: Global Abortion Policy Database (https://abortion-policies.srhr.org/)_accessed in July 2020
 - 8. Janie Benson et al (2018) What contraception do women use after abortion? An analysis of 319,385 cases from eight countries, Gl.

Contraceptive prevalence - modern methods (%)

2012

120

- Demand satisfied for modern contraception (%)
- Unmet need for family planning (%) Unsafe abortions averted (000's)

2013

For further information:

2014

Reproductive Maternal Health & Ageing(RMH) Programme (afrgofrhrwh@who.int), Universal Health Coverage/Life course Cluster



Definitions and abbreviations

Unsafe abortions averted due to modern contraceptive use: Number of unsafe abortions that did not occur during a specified reference period as a result of the protection provided by modern contraceptive use during the reference period. Contraceptive prevalence - Modern Methods: Percentage of women of reproductive age who are using (or whose partner is

using) a modern contraceptive method at a particular point in time

Unmet need: percentage of fecund women of reproductive age who want no more children or to postpone having the next child, but are not using a contraceptive method, plus women who are currently using a traditional method of family planning FP - Family planning, MMR - Maternal Mortality Ratio