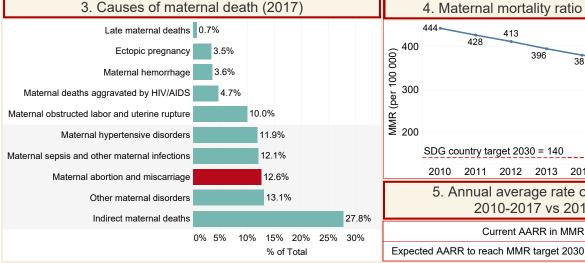


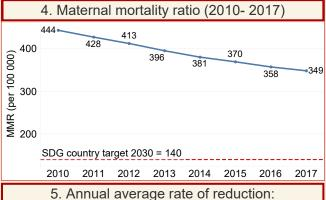
## **ABORTION HEALTH PROFILE**

**MALAWI 2019** 



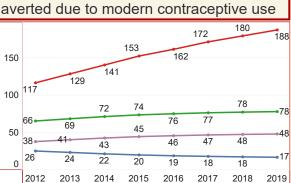
General Statistics		Legal status of abortion		
Total population (000's), 2019	18,629		Not specified	Yes
		On request	0	
Total female population (15 - 49 years) (000's), 2019	4,548	For economic or social reasons	0	
		In cases of foetal impairment	0	
Total fertility rate 15-49 (births per woman), 2017	4	In cases of incest	0	
		In cases of intellectual/cognitive disability of woman	0	
Unintended pregnancies (000's), 2019	856	In cases of rape	0	
		To preserve a woman's health	0	
Adolescent birth rate (per 1000 women aged 15-19 years), 2015	138	To preserve a woman's mental health	0	
		To preserve a woman's physical health	0	
Proportion of women who make their own informed decisions regarding sexual relations (% of women aged 15-49 years), 2016	70	To save a woman's life		~
		Other		~





2010-2017 vs 2010-2030

Current AARR in MMR



Year

6. FP indicators and unsafe abortions

7. Available in National Essential Medicines List - (2015)

8. Post-abortion contraceptive acceptance

3.4%

5.8%

Misoprostol X Mifepristone X Misoprostol + Mifepristone combination

No data

## References

- 1: United Nations, Department of Economic and Social Affairs, Population Division (2019). World Population Prospects 2019, custom data acquired via website in July 2020; DHS and national surveys compiled in WHO Global Observatory and UNFPA global databases accessed in July 2020; ICF, 2015. The DHS Program STATcompiler. Funded by USAID. Available from: Accessed July 2020
- 2: Global Abortion Policy Database (https://abortion-policies.srhr.org/) accessed in July 2020
- 3: Global Burden of Disease Study 2017 (GBD 2017) Results. Seattle, United States: Institute for Health Metrics and Evaluation (IHME), 2018,

Available from http://ghdx.health

- 4: Trends in maternal mortality 2000 to 2017: estimates by WHO, UNICEF, UNFPA, World Bank Group and the United Nations Population Division
- 6: From FP2020 2019 Progress Report, most recent national surveys (DHS,PMA2020, MICS,RHS and other national surveys).
- At: http://progress.familyplanning2020.org/resources 7: Global Abortion Policy Database (https://abortion-policies.srhr.org/) accessed in July 2020

## For further information:

Contraceptive prevalence - modern methods (%)

■ Demand satisfied for modern contraception (%)

Unmet need for family planning (%) Unsafe abortions averted (000's)

Reproductive Maternal Health & Ageing(RMH) Programme (afrgofrhrwh@who.int), Universal Health Coverage/Life course Cluster



## Definitions and abbreviations

Unsafe abortions averted due to modern contraceptive use: Number of unsafe abortions that did not occur during a specified reference period as a result of the protection provided by modern contraceptive use during the reference period. Contraceptive prevalence - Modern Methods: Percentage of women of reproductive age who are using (or whose partner is

using) a modern contraceptive method at a particular point in time

Unmet need: percentage of fecund women of reproductive age who want no more children or to postpone having the next child, but are not using a contraceptive method, plus women who are currently using a traditional method of family planning FP - Family planning, MMR - Maternal Mortality Ratio