## South Sudan

Integrated Disease surveillance and response (IDSR)

Epidemiological Bulletin Week 27 of 2020 (June 29- July 05)





- In week 27, 2020 IDSR reporting completeness was 92% and timeliness was 72% at health facility level. EWARN reporting completeness was 85% and timeliness was 60%
- Of the 116 alerts in week 27, 2020; 53% were verified 0% were risk assessed and 0% required a response. Malaria (33), AWD (29), ARI (22), measles (1) and bloody diarrhea (29) were the most frequent alerts in week 27, 2020
- A total of 649 COVID-19 alerts have been investigated with 534 (82%) being verified.
- Total of 2106 COVID-19 confirmed cases and 40 deaths, CFR of 1.9%



## **SURVEILLANCE PERFORMANCE**



## For the Integrated Disease Surveillance (IDSR) network and Early warning alert and response network (EWARN)



#### IDSR timeliness & completeness performance at county level for week 27 of 20202

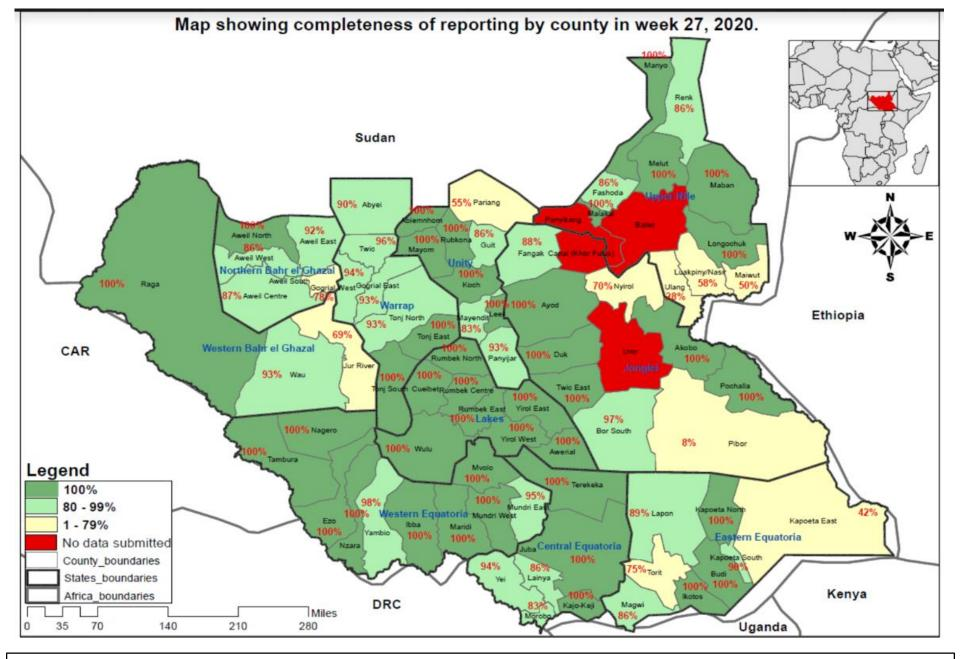


Completeness States Ranking	States	Supporting Partners	Total No. of Functional Health Facilities in the State	No. of HFs Reported on Time	Timeliness Percentage	No. of HFs Reported regardless of Time	Completeness Percentage
1st	Lakes	Doctors with Africa (CUAMM), LIVEWELL	113	98	87%	113	100%
2nd	WES	AMREF, World Vision, CUAMM, CDTY, OPEN	213	156	73%	213	100%
3rd	CES	HLSS, SSUHA, Healthnet TPO, IHO,GOAL,TRI-SS,THESO	117	113	97%	114	97%
4th	WBGZ	Cordaid, Healthnet TPO, CARE International,IOM	76	46	61%	73	96%
5th	Warrap	GOAL, CCM, WVI, Malaria Consortium, UNKEA, Save the Children, MSF	120	109	91%	113	94%
6th	NBGZ	Malaria Consortium, Healthnet TPO, IRC, CEDS, IHO	130	91	70%	118	91%
7th	Upper Nile	Cordaid, WVI, RI, IMC, NIDO, UNKEA, MC, SSAID,Samaritans Purse	115	84	73%	104	90%
8th	Unity	Cordaid, UNIDOR, IRC, CHADO, CARE International, CRADA, CASS	91	56	62%	82	90%
9th	EES	Cordaid, HLSS, CCM	146	91	62%	126	86%
10th	Jonglei	Nile Hope, MDM, JDF, Livewell, CMD, HFO, EDA, CRADA, Malaria Consortium, CMA	150	68	45%	112	75%
	South Sudan		1271	912	72%	1168	92%

KEV

<60%	Poor
61%-79%	Fair
80%-99%	Good
100%	Excellent

The timeliness of IDSR reporting (supported by EWARS mobile) at health facility level was 72% and completeness was 87% All states except Unity were above the target of 80% with highest reporting rate in Lakes with completeness of 100%



Disclaimer: The boundaries and names shown and the designations used on this map do not imply the expression of any opinion whatsoever on the part of the World Health Organization concerning the legal status of any country, territory, city or area or of its authorities, or concerning the delimitation of its frontiers or boundaries.

#### IDSR timeliness & completeness performance at county level for week 27 of 2020 (1)



STATE	COUNTY	SUPPORTING PARTNER	Total No. of Functional Health Facilities in the County	No. of HFs Reported on Time	Timeliness Percentage	No. of HFs Reported regardless of time	Completeness Percentage	STATE	COUNTY	SUPPORTING PARTNER	Total No. of Functional Health Facilities in the County	No. of HFs Reported on Time	Timeliness Percentage	No. of HFs Reported regardless of time	Completeness Percentage
Lakes	Rumbek North	Doctors with Africa (CUAMM)	7	7	100%	7	100%	Unity	Mayom	CASS	9	9	100%	9	100%
Lakes	Wulu	Doctors with Africa (CUAMM)	14	14	100%	14	100%	WES	Nzara	World Vision International	20	20	100%	20	100%
NBGZ	Aweil North	HealthNetTPO,IHO	33	33	100%	33	100%	WES	Nagero	World Vision	10	10	100%	10	100%
CES	Kajo Keji	SSUHA, GOAL, TRI-SS	16	16	100%	16	100%			International		04			
CES	Morobo	SSUHA, THESO	5	5	100%	5	100%	WES	Mundri West	CUAMM	21	21	100%	21	100%
CES	Juba	HLSS	45	45	100%	45	100%	WES	Mvolo	CUAMM	11	11	100%	11	100%
CES	Terekeka	HealthNetTPO	20	19	95%	20	100%	WES	Tambura	World Vision International	26	25	96%	26	100%
Lakes	Cueibet	Doctors with Africa (CUAMM)	15	14	93%	15	100%	Unity	Leer	UNIDOR	11	10	91%	11	100%
Lakes	Rumbek East	Doctors with Africa (CUAMM)	24	22	92%	24	100%	WES	Maridi	AMREF	26	23	88%	26	100%
Lakes	Rumbek Centre	Doctors with Africa (CUAMM)	23	21	91%	23	100%	WES	lbba	AMREF	11	9	82%	11	100%
Lakes	Yirol West	Doctors with Africa (CUAMM)	12	9	75%	12	100%	Unity	Panyijiar	IRC	15	11	73%	15	100%
Lakes	Awerial	Doctors with Africa (CUAMM)	7	5	71%	7	100%	WES	Ezo	World Vision	27	19	70%	29	107%
WBGZ	Jur River	Cordaid	35	21	60%	35	100%			International					
Lakes	Yirol East	Doctors with Africa (CUAMM),LIVEWELL	11	6	55%	11	100%	Unity	Guit	CHADO	7	4	57%	7	100%
WBGZ	Wau	Cordaid	27	23	85%	26	96%	Unity	Abiemnhom	Cordaid	4	1	25%	4	100%
CES	Yei	SSUHA	17	16	94%	16	94%	WES	Yambio	World Vision International	42	0	0%	41	98%
NBGZ	Aweil East	IRC,TADO	36	25	69%	33	92%	WES	Mundri East	CUAMM	19	18	95%	18	95%
NBGZ	Aweil Centre	Malaria Consortium(MC)	15	13	87%	13	87%	Unity	Rubkona	Cordaid,IRC,IOM,N SF	15	12	80%	14	93%
NBGZ	Aweil West	HealthNetTPO	37	17	46%	32	86%	Unity	Mayendit	CASS	12	0	0%	10	83%
WBGZ	Raja	HealthNetTPO Malaria	14	2	14%	12	86%		,						
NBGZ	Aweil South	Consortium(MC),IHO	9	3	33%	7	78%	Unity	Koch	CRADA,IRC.	5	3	60%	4	80%
CES	Lainya	SSUHA	16	12	75%	12	75%	Unity	Pariang	CARE International	11	6	55%	8	73%

#### IDSR timeliness & completeness performance at county level for week 27 of 2020 (2)



STATE	COUNTY	SUPPORTING PARTNER	Total No. of Functional Health Facilities in the County	No. of HFs Reported on Time	Timeliness Percentage	No. of HFs Reported regardless of time	Completeness Percentage	STATE	COUNTY	SUPPORTING PARTNER	Total No. of Functional Health Facilities in the County	No. of HFs Reported on Time	Timeliness Percentage	No. of HFs Reported regardless of time	Completeness Percentage
Jonglei	Pochalla	LIVEWELL	7	7	100%	7	100%	Warrap	Tonj East	CCM	12	12	100%	12	100%
Jonglei	Ayod	CMD,EDA	15	11	73%	15	100%	Warrap	Tonj South	CCM	12	12	100%	12	100%
EES	Ikotos	HLSS	27	18	67%	27	100%	Upper Nile	Melut	WVI + RI	8	8	100%	8	100%
EES	Budi	Cordaid	21	11	52%	21	100%	Upper Nile	Longechuk	RI	9	9	100%	9	100%
EES	Kapoeta South	CCM	10	5	50%	10	100%	Upper Nile	Maban	WVI,RI,Samaritan s Purse	16	13	81%	16	100%
Jonglei	Twic East	MDM + JDF	11	2	18%	11	100%	Upper Nile	Akoka	IMC	5	4	80%	5	100%
Jonglei	Akobo	NILE HOPE	8	0	0%	8	100%	Upper Nile	Manyo	CORDAID	8	6	75%	8	100%
Jonglei	Duk	MDM + JDF	15	0	0%	15	100%	Warrap	Gogrial West	GOAL	31	28	90%	29	94%
Jonglei	Bor	MDM + JDF	35	28	80%	34	97%	Warrap	Gogrial East	GOAL	15	14	93%	14	93%
EES	Kapoeta North	CCM	16	15	94%	15	94%	Warrap	Tonj North	CCM	14	13	93%	13	93%
EES	Lopa Lafon	HLSS	18	15	83%	16	89%	Warrap	Twic	GOAL AAA,Save the	26	21	81%	24	92%
EES	Magwi	HLSS	22	15	68%	18	82%	Warrap	Abyei	Children, MSF	10	9	90%	9	90%
		CMD,HFO		13	81%	13		Upper Nile	Makal	IMC	8	5	63%	7	88%
Jonglei	Fangak	,	16				81%	Upper Nile	Renk	WVI + RI	14	12	86%	12	86%
Jonglei	Nyirol	CMA,Malaria Consortium	10	6	60%	7	70%	Upper Nile	Fashoda	CORDAID	14	3	21%	12	86%
EES	Torit	Cordaid	20	9	45%	15	75%	Upper Nile	Luakpiny Nasir	UNKEA,RI	26	14	54%	16	62%
Jonglei	Pibor	LIVEWELL,CRADA	3	1	33%	1	33%	Upper Nile	Maiwut	RI	10	5	50%	5	50%
EES	Kapoeta East	CCM	12	3	25%	4	33%	Upper Nile	Ulang	UNKEA,RI	18	5	28%	5	28%
Jonglei	Uror	Nile Hope,Malaria Consortium	8	0	0%	1	13%	Upper Nile	Baliet	IMC	5	0	0%	0	0%
Jonglei	Canal Pigi	IMC	11	0	0%	0	0%	Upper Nile	Panyikang	IMC	4	0	0%	0	0%

#### Surveillance: EWARS performance indicator by partner for week 27 of 20202



Partner	HFs	Repo	orting	Perfor	mance
PARTER	# OF SITES	# of reports received on Time	No. of HFs Reported regardless of time	Timeliness	Completeness
Medair	2	2	2	100%	100%
GOAL	2	2	2	100%	100%
TRI-SS	2	2	2	100%	100%
IMC	5	5	5	100%	100%
IOM	12	12	12	100%	100%
World Relief	2	2	2	100%	100%
UNIDOR	2	2	2	100%	100%
CMD	1	1	1	100%	100%
IRC	1	1	1	100%	100%
RHS	1	1	1	100%	100%
MSF-E	6	4	6	67%	100%
MDM	10	5	10	50%	100%
SMC	6	0	6	0%	100%
IMA	9	0	3	0%	33%
HFO	1	0	0	0%	0%
THESO	1	0	0	0%	0%
UNH	2	0	0	0%	0%
TOTAL	65	39	55	60%	85%

Completeness was 60% and timeliness was 85% for weekly reporting in week 27, 2020 for partner-supported clinics serving IDP sites.



## Alert management including detection; reporting; verification; risk assessment; & risk characterization





State	Acute Respiratory Infections (ARI)	Acute Watery Diarrhoea	Bloody Diarrhoea	Malaria (Confirmed)	Measles	PoE COVID EVD	Covid-19	Total alerts
CES	1	1	2	1		2	1	8
EES		1	10	2		2		15
Jonglei							1	1
Upper Nile	4	2	4	5				15
Warrap		3	3	1			1	8
WBGZ	2	6	1	4		1		14
WES	15	16	5	20	1		1	58
Total alerts	22	29	25	33	1	5	4	119

#### During this week:

- 22 ARI alert: 2 are undergoing verification and 20 under monitoring
- 29 AWD alert: 23 are undergoing verification and 6 under monitoring
- 25 ABD: 5 are undergoing verification and 20 are under monitoring
- 33 Malaria alerts: 8 are undergoing verification and 21 under monitoring
- 1 Measles alert: is undergoing verification
- 5 PoE COVID EVD alert: 1 are undergoing verification and 4 under monitoring
- 4 COVID-19 alert: all are under monitoring

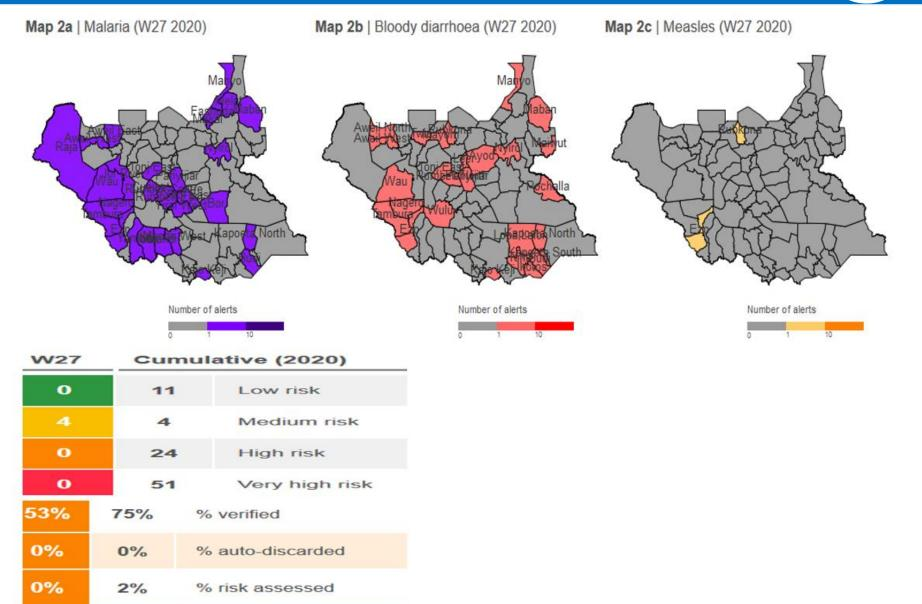
#### Alert: Map of key disease alerts by county of week 27 of 2020

0%

1%

% requiring a response





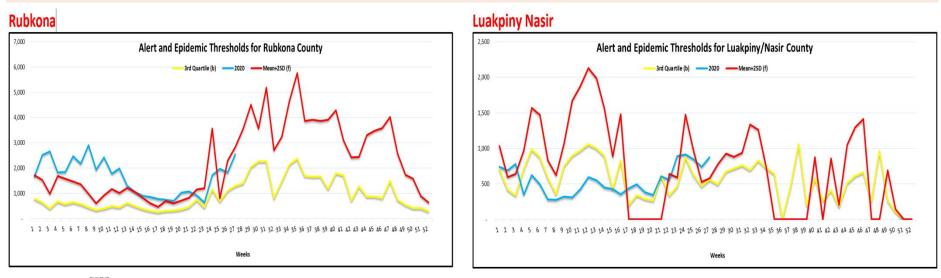


# Major suspected outbreaks in South Sudan in 2020



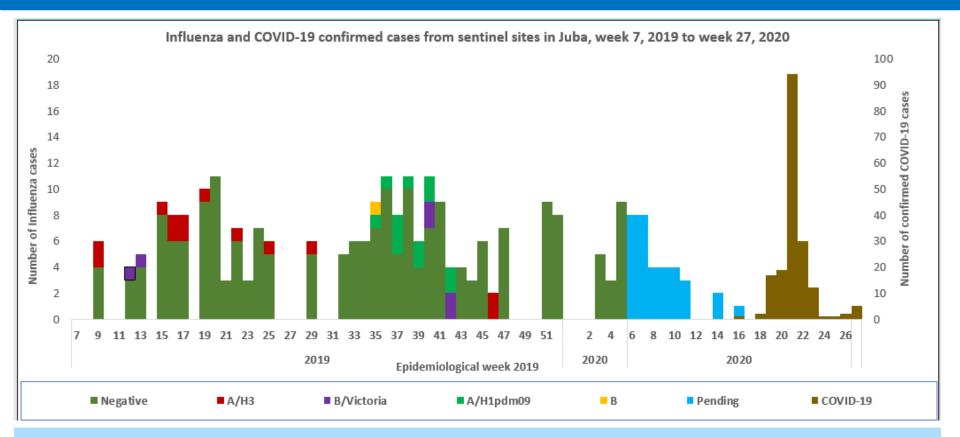
Malaria was the leading cause of morbidity and mortality, accounting for **54.1%** of all morbidities and **11.4%** of all mortalities in week 16, 2020 There is 4 Counties with malaria trends that exceeded the threshold (third quartile of trends for the period 2013-2017) and these include the following:

- Bentiu state (Rubkona)
- Malakal state (Luakpiny Nasir, Melut)
- Yambio state (Ibba)





#### **Routine Sentinel Surveillance | Human Influenza**



- In week 7, 2019, South Sudan started case-based surveillance for Influenza Like Illness (ILI) and Severe Acute Respiratory Infection (SARI) cases through systematic collection of epidemiological and virological information.
- There are currently 45 designated sentinel surveillance sites in Juba that are collecting epidemiological data and samples from ILI/SARI cases
- In 2019, a total of 309 ILI/SARI samples have been collected and tested in UVRI 228 being negative; 6 positive for Influenza B (Victoria); 13 positive for Influenza A (H3); and 12 positive for Influenza A (H1)pdm09 and (50) samples are pending test results.
- in week 27 of 2020 the sentinel sites collected 2334 samples and are being tested in country,2037 samples tested negative for COVID-19,185 samples tested positive for COVID-19 and 112 samples are pending test results.

## ACTIVE OUTBREAKS AND PUBLIC HEALTH EVENTS



Brief epidemiological description and public health response for active outbreaks and public health events





			New	Cumulative	Interventions					
Aetiological agent	Location (county)	Date first reported	cases since last bulletin	cases to date (attack rate %)	Case management	Vaccinatio n	Health promotion	WASH		
Ongoing epide	mics									
Hepatitis E	Bentiu PoC	03/01/2018	3	342 (0.008)	Yes	No	Yes	Yes		
Measles	Bentiu PoC	24/04/2019	3	482 (0.006)	Yes	Yes	Yes	N/A		
Measles	Aweil East	29/12/2019	17	664 (0.127)	Yes	No	Yes	N/A		





## Measles outbreaks confirmed in 2020

General Continuation - Tonj East, Magwi, Bor, Kapoeta East and Tonj South

**Locations with ongoing measles transmission** 

- Aweil East
- Bentiu PoC
- Wau County

No new confirmed measles cases





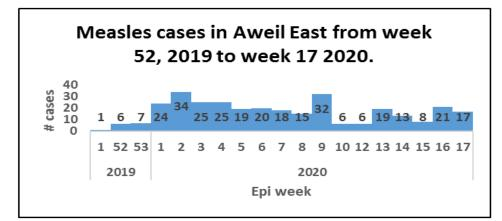
#### Measles Outbreak situation & response by county as of week 27, 2020

		Populatio	Confirmed	Probable	Total	Cases per	Total		Date first	Emergency		Implementing		
S/N	County	n	cases	cases	cases	100,000	deaths	CFR %	reported	Campaign	Admin Coverage	Partner	Status	Comments
1	Tonj East	183,233	13	48	61	33.3	0	0	12-Dec-19	Mass Campaign	Pending result	Mass Campaign	contro lled	Mass Campaign Completed
2	Magwi	272,880	5	5	10	3.7	0	0	19-Sep-19	Mass Campaign	Pending result	Mass Campaign	contro lled	Mass Campaign Completed
3	Bor	320,956	7	7	14	4.36	0	0	17-Jan-19	Mass Campaign	115.60%	Mass Campaign	contro lled	Mass Campaign Completed
4	Kapoeta East	262,720	6	10	16	6.1	0	0	18-Jan-20	Reactive Campaign (Jebel Boma)	Reactive Campaign to start on 26 Feb 2020	IRC	active	Reactive Campaign completed in March 2020
5	Aweil East	519,537	16	195	316	39.4	0	0	2-Jan-20					Reactive campaign started on 22 June 2020
6	Bentiu Poc	115,479			482	83	2	2	1-Jan-19	Reactive campaign	126%	ЮМ	Active	Reactive campaign 20 Jan 2020
7	Wau	271,975	3	0	22	8.1	0	0	14-Jan-20	Enhanced routine immunization	N/A		Active	Enhanced surveillance
Total		1,427,243	50	265	908	61.6	2	0.23						






#### **Confirmed Measles Outbreak in Awiel East County**



Measles cases in Aweil East by Location from week 52, 2019 to week 17 2020.



#### **Descriptive Epidemiology:**

- Initial cases were reported on 2<sup>nd</sup> Jan 2020
- A total of 316 suspected measles cases have been line listed in Aweil East county
- Majority of the cases were from Baac and Mangartong payams
- 17 new cases were reported in week 17, 2020
- (160) 51% of the cases are less than 5 years of age
- Male were 56% of cases and female were 44%

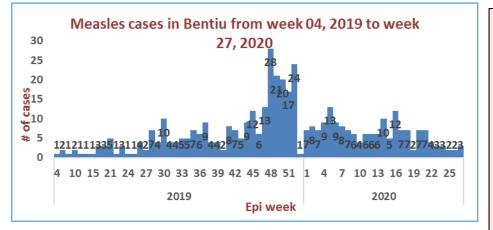
#### **Response Updates:**

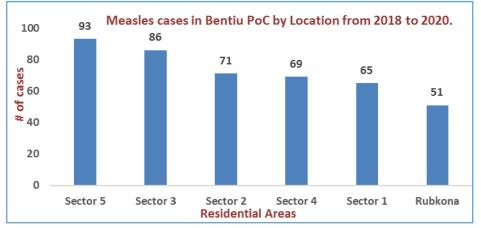
- Reactive campaign was finalized in Aweil East on 24th January 2020 by SMoH and IOM, coverage was 119% and PCE coverage was 91.5%.
- MFUP campaign started on 22<sup>nd</sup> June- 3<sup>rd</sup> July, (94,019) children age 4-59 months were vaccinated, with coverage of 91%.
- All payams of Awiel East were covered.





#### Confirmed Measles Outbreak in Bentiu PoC





Age Group	Cases	Percentage	Cum. %
0 - 4 Years	456	95%	95%
5 - 9 Years	14	3%	98%
10 - 14 Years	8	2%	99%
15+ Years	4	1%	100%
Grand Total	482	100%	

#### **Epidemiological description**

- Bentiu PoC has been reporting suspected measles/rubella cases since week 4 of 2019.
- 3 new cases reported in week 26, 2020
- At least 482 measles cases including 1 death (CFR 0.002%) reported since then.
- Cumulatively, 36 tested cases have tested measles IgM positive while 15 tested rubella IgM positive.
- 47% of cases are female and 53% are male
- 95% are under 5 yrs old, 5% are 5 yrs old and above
- Cases have been reported from inside and outside the PoC with most of the cases originating from the PoC (most cases from sector 5 but generally all the sectors are affected).

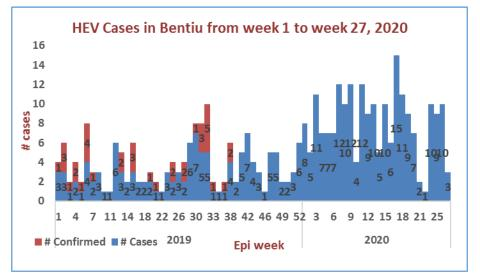
#### **Response actions**

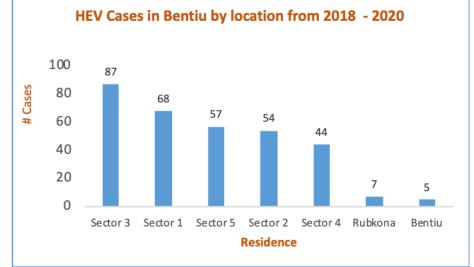
- Several rounds of reactive campaigns were conducted in Bentiu IOM:
  - IOM completed a reactive campaign in Bentiu POC on 31 May 2019, with 21,285 children 6-59 months and coverage of 126% receiving measles vaccination. PCE was done by MoH & WHO, coverage was 74.6%.
  - Another campaign was conducted by SMOH, IOM and partners which was completed during the week of 20th January 2020 with coverage of 126%.
  - Partners to strengthen routine immunization to continue to collect samples from suspect cases.
  - Measles case management to continue

#### Response | Confirmed epidemics



#### Hepatitis E, Bentiu PoC (1)





#### Descriptive epidemiology

- The persistent transmission of HEV in Bentiu PoC continues with 342 cases since beginning of 2019
- There were (3) new cases reported in week 26, 2020
- All the cases were managed as outpatient cases except for seven cases who were admitted
- Two deaths one on 12th, April 2019 and the second on 11th July 2019
- 50% are female and 50% are male.
- Age group less than 15 years had the most cases with (75%) cases.
- At risk of adverse outcomes when infected in the 3rd trimester of pregnancy
- Use of unsafe drinking water likely to be source of infection
- Up to week 25, 2020; there were 325 cases of HEV in Bentiu PoC including 4 deaths (CFR 0.012%)

Age-Group	Alive	Dead	Grand Total	Percentage	CFR	Cum. %2
1 - 4 Years	114		114	33%	0%	33%
10 - 14 Years	51		51	15%	0%	48%
15+ Years	83	2	85	25%	2%	73%
5 - 9 Years	90	2	92	27%	2%	100%
Grand Total	338	4	342	100%	0.01	



#### Recommendations

- Supportive case management guided by the HEV protocol is ongoing
- KEV messages on HEV prevention should continue within the community through HPs, CHWs and Kondial Radio
- With current COVID -19 Pandemic Outbreak, WASH partners to increase the coverage of hand washing facilities within the PoCs community.
- Other Wash intervention like increasing the access for clean water and improving the water storage in the affected individuals should be made urgently by distributing the water storage containers that will be the only way to mitigate this problem and stope the HEV outbreak.
- The WASH Cluster/HEV task force should engage in group discussion with Community leaders and woman group at water distribution points to understand their opinions on issue of Collapsing Jerrycans distribution.
- Monitoring the FRC levels at the taps stands in the different sectors, and the concentration of chlorination should maintain at 0.5-1mg/L as the point of collection



			Newconce	Cumulativa		Interventi	Health	
Aetiological agent	Location (county)	Date first reported	New cases since last bulletin	Cumulative cases to date (attack rate %)	Case management	Vaccination		WASH
Controlled epide	mics							
Measles	Juba	21/11/2019	NR	6( 0.1667)	Yes	No	Yes	N/A
Measles	Tonj East	12/12/2019	NR	61(0.98)	yes	Yes	Yes	N/A
Measles	Bor	17/01/2020	NR	14(0.214)	yes	No	yes	N/A
Measles	Jebel Boma	10/12/2019	NR	96(0.063)	yes	No	Yes	N/A
Measles	Kapoeta East	18/01/2020	NR	16(0.625)	yes	No	Yes	N/A



## EBOLA VIRUS DISEASE[EVD] PREPAREDNESS IN SOUTH SUDAN



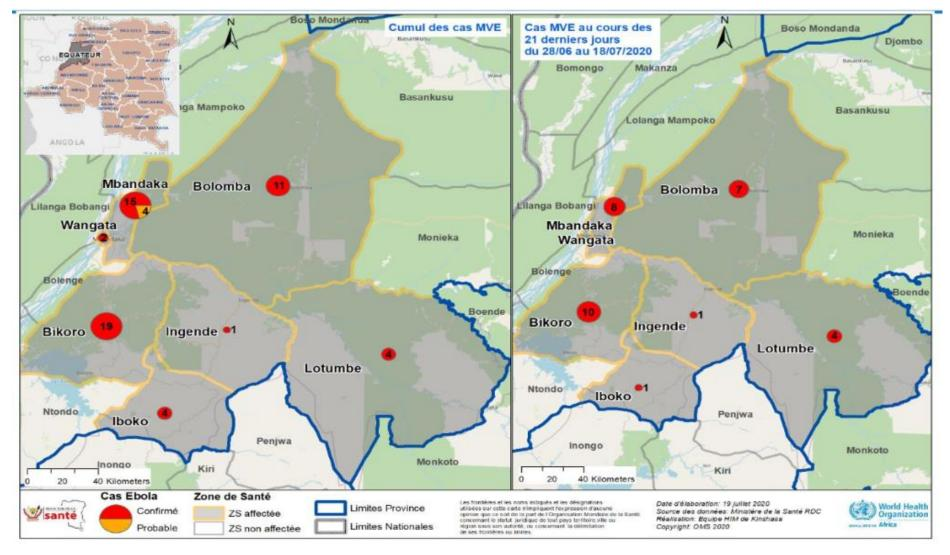
# Brief on the Ebola situation in DR Congo and updates on EVD preparedness in South Sudan



- 8 newly confirmed cases reported between the 13th and 18th July including 2 new deaths among confirmed cases.
- Cumulative: 60 cases (56 confirmed; 4 probable) including 24 deaths (CFR: 40%). 2 health workers infected, 1 nosocomial infection; 17 survivors discharged to date.
- One new health zone (Ingende) affected. In total, 21 health areas across 7 HZs affected.
- Surveillance: On 18th July, 4989/6272 (79.5%) active contacts have been seen. Among those unseen (n=491), 286 were never seen, 166 not seen in 24 hours, 33 had travelled and 6 were lost. 15 contacts became symptomatic. 596 contacts ended follow up.
- Alerts: as of 18th July, 384 alerts recorded of which 369 (96.1%) investigated, 50 were validated and 22 sampled. Active case finding activities were carried out in137 HF across 4 HZs.









## **Novel Coronavirus**





## **Novel Corona Virus Situation Summary**

## \*

#### Situation update as of 7<sup>th</sup> July 2020

#### Situation in numbers (by WHO Region)

#### Total (new cases in last 24 hours)

Globally	11 500 302 cases (172 512)	535 759 deaths (3 419)
Africa	382 563 cases (12 635)	7 139 deaths (165)
Americas	5 915 551 cases (94 711)	266 736 deaths (1 712)
Eastern Mediterranean	1 187 620 cases (16 900)	28 102 deaths (536)
Europe	2 809 848 cases (18 688)	200 651 deaths (413)
South-East Asia	974 389 cases (26 870)	25 619 deaths (583)
Western Pacific	229 590 cases (2 708)	7 499 deaths (10)

WHO: https://www.who.int/health-topics/coronavirus



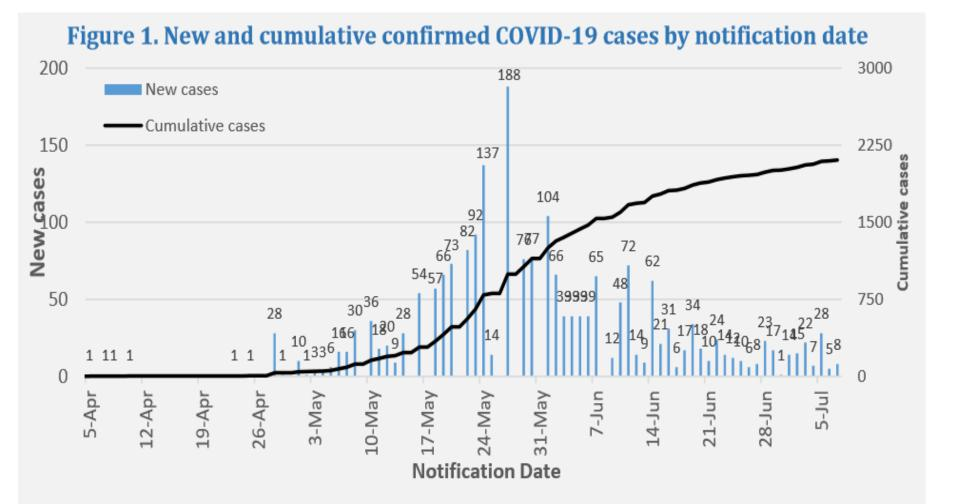
## **COVID-19 Response in South Sudan**



- 2106 confirmed COVID-19 cases in South Sudan; 85% in Juba with 40 deaths and a case fatality rate (CFR) of 1.9%. Total 4618 contacts identified, quarantined, & undergoing follow up
- Active surveillance is ongoing to determine if there is active transmission in Juba and surrounding areas.
- The ILI/SARI sentinel sites have been expanded from 10 to 45 in Juba
- Implementation of priorities; risk communication; active case search and testing; quarantine for contacts; infection prevention and control; and management of cases are currently underway
- The overall response currently led by the COVID-19 high level taskforce and the COVID-19 steering committee

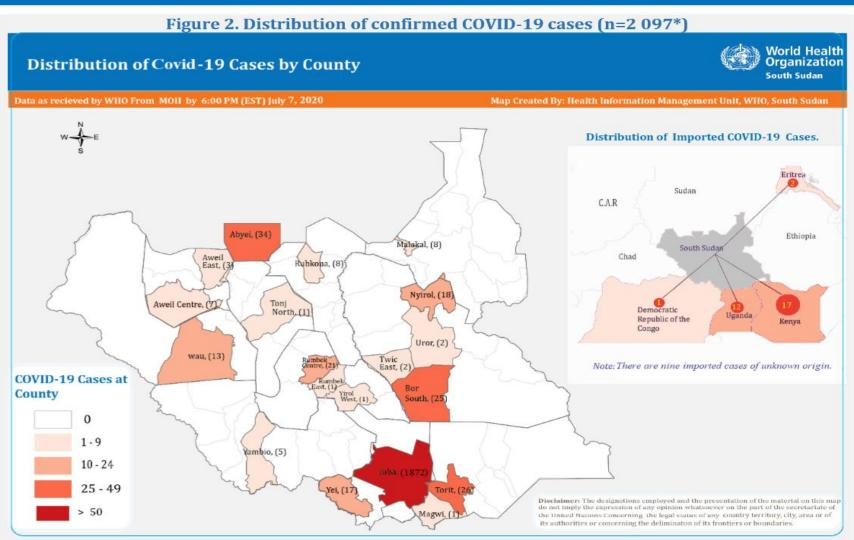






COVID-19 cases increasing exponentially in the past 10 days

### **Distribution of COVID-19 cases in South Sudan**



<sup>\*</sup>Geographical information is available for 2 097 cases.

The majority of the cases have been reported in Juba; while the rest have been imported (involving truckdrivers from the neighboring countries

## Overall Conclusions and Recommendations



### Conclusion

- The overall IDSR and EWARN reporting performance in week 27, is above the target of 80%. 8 states were above 80%
- 2106 confirmed COVID-19 cases in South Sudan; 85% in Juba with 40 deaths (CFR of 1.9%). Total 4893 contacts identified, quarantined, & undergoing follow up
- Cumulative total of COVID-19 alerts is 649, of these, 534 (82%) have been verified and samples were collected
- With five outbreaks confirmed in 2020; measles remains the most frequent vaccine preventable disease
- There are ongoing measles outbreaks in Wau; Bentiu PoC and Aweil East.
- Given the COVID-19 pandemic, it is critical that measures are stepped up to contain its spread.



- All partners should support CHDs & HF in Upper Nile and other states to improve IDSR/EWARN reporting
- Measles SIAs, routine immunization, surveillance & case management recommended in response to cases in Wau; Aweil East; & Bentiu PoC.
- Strengthen capacities for COVID-19 containment through identifying and testing suspect cases, isolating confirmed cases, and quarantining contacts



### Thanks to the State Surveillance Officers, County Surveillance Officers and Health Facility in-charges for sharing the weekly IDSR data

Thanks to all partners for supporting IDSR weekly reporting and sharing the line lists

To access the IDSR bulletins for 2020 use the link below:

https://www.afro.who.int/publications/south-sudan-weeklydisease-surveillance-bulletin-2020



#### This bulletin is produced by the **Ministry of Health with Technical** support from WHO

For more help and support, please contact:

#### **Dr. Pinyi Nyimol Mawien**

**Director General Preventive Health** Services Ministry of Health **Republic of South Sudan** Telephone: +211916285676

Mr. Mathew Tut M. Kol Director, Emergency Preparedness and Response Ministry of Health, RSS Tell: +211916010382, +211922202028 Emails: tut1988@yahoo.com, greensouth2020@gmail.com Skype: mathew19885

#### **IDSR Bulletin Editorial Team**

1.Mr. Ajak Ater, MoH - Email: ajakater014@gmail.com 2.Ms. Sheila Baya, WHO- Email: bayas@who.int 3. Mr. Robert Lasu Martin, WHO -Email: lasur@who.int 4. Mrs. Rose Dagama , WHO - Email: dagamaa@who.int 5. Dr. Abraham Adut, WHO- Email: abenegoa@who.int 6.Dr. Alice Igale Lado, WHO - Email: ladua@who.int 7. Dr. Joseph Wamala, WHO - Email: wamalaj@who.int 8. Dr. Argata Guracha Guyo, WHO - Email: guyo@who.int

#### Notes

WHO and the Ministry of Health gratefully acknowledge the surveillance officers [at state, county, and health facility levels], health cluster and health pooled fund (HPF) partners who have reported the data used in this bulletin. We would also like to thank ECHO and USAID for providing financial support.

The data has been collected with support from the EWARS project. This is an initiative to strengthen early warning, a lert and response in emergencies. It includes an online, desktop and mobile application that can be rapidly configured and deployed in the field. It is designed with frontline users in mind, and built to work in difficult and remote operating environments. This bulletin has been automatically published from the EWARS application.

More information can be found at http://ewars-project.org











Humanitarian Aid