South Sudan

Integrated Disease Surveillance and Response (IDSR)

Epidemiological Bulletin Week 15, 2020 (April 06 – April 12)



Republic of South Sudan



Major Epidemiological Highlights in week 15 of 2020

- In week 15, 2020 IDSR reporting completeness was 88% and timeliness was 87% at health facility level. EWARN reporting both completeness and timeliness were 87%
- Of the 94 alerts in week 15, 2020; 62% were verified 0% were risk assessed and 0% required a response. Malaria (23), AWD (12), measles (6) and bloody diarrhea (18) were the most frequent alerts in week 15, 2020
- During the week, 15 COVID-19 alerts reported and investigated from CES(2); UNS(1); US(1); WES(6); EES(2); WBG(1); WRP(1); & JS(1).
- A cumulative of four (4) confirmed COVID-19 cases and isolated in Juba (3) & Torit (1). A total of 97 contacts listed, quarantined and under follow up.
- Since week 7 of 2019, a total of 301 ILI/SARI samples have been collected and tested in UVRI 228 being negative; 6 (3%) positive for Influenza B (Victoria); 13(7%) positive for Influenza A (H3); and 12(6%) positive for Influenza A (H1)pdm09 and (20) samples are pending test results

SURVEILLANCE PERFORMANCE

For the Integrated Disease Surveillance (IDSR) network and Early warning alert and response network (EWARN)



IDSR Timeliness and Completeness Performance at Facility Level for week 15, 2020

Completeness States Ranking	States	Supporting Partners	Total No. of Functional Health Facilities in the State	No. of HFs Reported on Time	Timeliness Percentage	No. of HFs Reported regardles s of Time	Completeness Percentage
1st	WES	AMREF, World Vision, CUAMM, CDTY, OPEN	213	204	96%	204	96%
2nd	Warrap	GOAL, CCM, WVI, Malaria Consortium, UNKEA, Save the Children, MSF	120	111	93%	111	93%
3rd	CES	HLSS, SSUHA, Healthnet TPO, IHO,GOAL,TRI- SS,THESO	125	113	90%	113	90%
4th	EES	Cordaid, HLSS, CCM	145	126	87%	129	89%
5th	WBG	Cordaid, Healthnet TPO, CARE International	76	66	87%	68	89%
6th	Jonglei	Nile Hope, MDM, JDF, Livewell, CMD, HFO, EDA, CRADA, Malaria Consortium, CMA	150	131	87%	131	87%
7th	NBG	Malaria Consortium, Healthnet TPO, IRC, CEDS, IHO	130	110	85%	111	85%
8th	Lakes	Doctors with Africa (CUAMM), LIVEWELL	113	94	83%	94	83%
9th	Upper Nile	Cordaid, WVI, RI, IMC, NIDO, UNKEA, MC, SSAID	115	94	82%	97	84%
10th	Unity	Cordaid, UNIDOR, IRC, CHADO, CARE International, CRADA, CASS	91	64	70%	66	73%
	South Sudan		1278	1113	87%	1124	88%

Key

	<60%	Poor
	61%-79%	Fair
	80%-99%	Good
	100%	Excellent

The timeliness of IDSR reporting (supported by EWARS mobile) at health facility level was 87% and completeness was 88%. 9 states were above the target of 80% with highest reporting rate in WES with completeness of 96%.

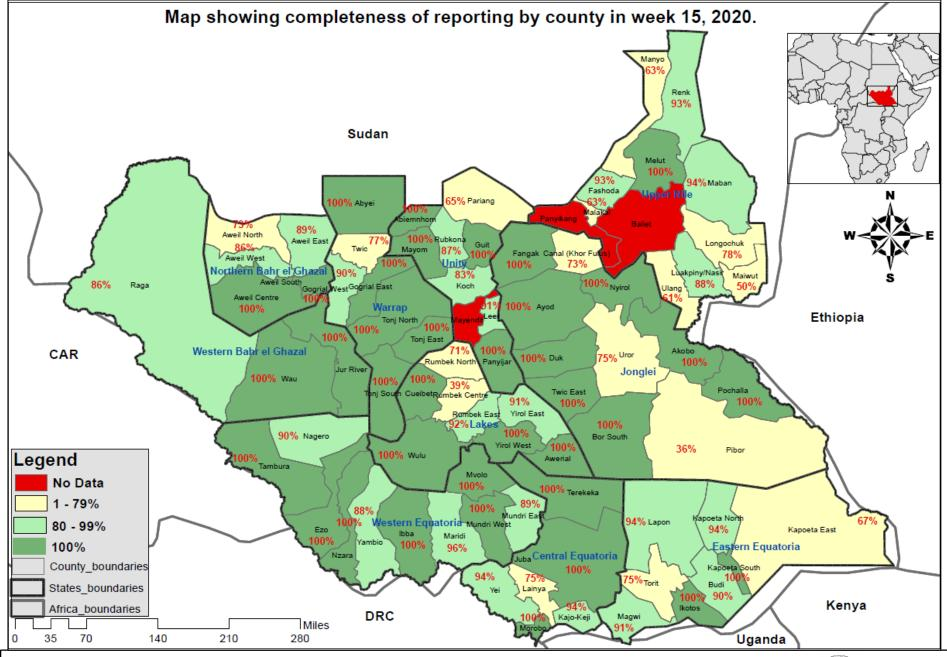


IDSR Timeliness and Completeness Performance at <u>County</u> Level for week 15, 2020 (1)

Counties	Supporting Partners	Total No. of Functional Health Facilities in the County	No. of HFs Reported on Time	Timeliness Percentage	Renorted	Completeness Percentage	Counties	Supporting Partners	Total No. of Functional Health Facilities in the County	No. of HFs Reported on Time	Timeliness Percentage	No. of HFs Reported regardless of time	Completeness Percentage
							Gogrial West	GOAL	32	28	88%	28	88%
Rumbek Centre	Doctors with Africa (CUAMM)	23	9	39%	9	39%	Gogrial East	GOAL	15	15	100%	15	100%
Rumbek East	Doctors with Africa (CUAMM)	24	22	92%	22	92%	Abyei	AAA,Save the Children,MSF	10	10	100%	10	100%
Rumbek North	Doctors with Africa (CUAMM)	7	5	71%	5	71%		•					
Wulu	Doctors with Africa (CUAMM)	14	14	100%	14	100%	Tonj East	ССМ	12	12	100%	12	100%
Wulu		17	14	10070	17	10070	Tonj South	ССМ	12	12	100%	12	100%
Cueibet	Doctors with Africa (CUAMM)	15	15	100%	15	100%	Tonj North	ССМ	14	14	100%	14	100%
	Doctors with Africa		10	040/	10	049/	Twic Mayardit	GOAL	26	20	77%	20	77%
Yirol East	(CUAMM),LIVEWELL	11	10	91%	10	91%	Bor	MDM + JDF	35	35	100%	35	100%
Yirol West	Doctors with Africa (CUAMM)	12	12	100%	12	100%	Duk	MDM + JDF	15	15	100%	15	100%
							Pibor	LIVEWELL,CRADA	5	3	60%	3	60%
Awerial	Doctors with Africa (CUAMM)	7	7	100%	7	100%	Akobo	NILE HOPE	8	7	88%	7	88%
Yambio	World Vision International	42	37	88%	37	88%	Fangak	CMD,HFO	16	15	94%	15	94%
Ibba	AMREF	11	11	100%	11	100%		Nile Hope,Malaria	_	_	0/	_	
Maridi	AMREF	26	25	96%	25	96%	Uror	Consortium	8	5	63%	5	63%
Mundri West	CUAMM	21	21	100%	21	100%	Nyirol	CMA, Malaria Consortium	10	10	100%	10	100%
Mundri East	CUAMM	19	17	89%	17	89%							
Tambura	World Vision International	26	26	100%	26	100%	Twic East	MDM + JDF	11	11	100%	11	100%
Mvolo	CUAMM	11	11	100%	11	100%	Auge		45	45	100%	45	100%
Nzara	World Vision International	20	20	100%	20	100%	Ayod	CMD,EDA	15	15	100%	15	100%
Nagero	World Vision International	10	9	90%	9	90%	Pochalla	LIVEWELL	9	7	78%	7	78%
Ezo	World Vision International	27	27	100%	27	100%	Pigi Canal	ІМС	11	8	73%	8	73%
Abiemnhom	Cordaid	4	4	100%	4	100%	Mayendit	CASS	13	0	0%	0	0%
Koch	CRADA,IRC.	6	5	83%	5	83%	Guit	CHADO	7	5	71%	7	100%

IDSR Timeliness and Completeness Performance at <u>County</u> Level for week 15, 2020 (2)

Counties	Supporting Partners	Total No. of Functional Health Facilities in the County	No. of HFs Reported on Time	Timeliness Percentage	No. of HFs Reported regardless of time	Completeness Percentage	Counties	Supporting Partners	Total No. of Functional Health Facilities in the County	No. of HFs Reported on Time	Timeliness Percentage	No. of HFs Reported regardless of time	Completeness Percentage
Malakal	IMC	8	3	38%	3	38%	Juba	HLSS	42	42	100%	42	100%
Akoka	IMC	5	1	20%	3	60%	Kajo-Keji	SSUHA,GOAL,TRI-SS	16	15	94%	15	94%
Baliet	IMC	5	0	0%	0	0%	Yei	SSUHA	20	17	85%	17	85%
Renk	WVI + RI	13	13	100%	13	100%	Lainya	SSUHA	16	12	75%	12	75%
Melut	WVI + RI	8	8	100%	8	100%	Morobo	SSUHA, THESO	5	5	100%	5	100%
Manyo	CORDAID	8	2	25%	2	25%	Terekeka	HealthNetTPO	25	21	84%	21	84%
Maiwut	RI	5	5	100%	5	100%	Torit	Cordaid	20	15	75%	15	75%
Fashoda	CORDAID	14	13	93%	13	93%	Lopa Lafon	HLSS	18	17	94%	17	94%
Ulang	UNKEA,RI	18	7	39%	7	39%	Ikotos	HLSS	27	27	100%	27	100%
Maban	WVI + RI	16	14	88%	14	88%	Magwi	HLSS	22	19	86%	20	91%
Luakping Nasir	UNKEA,RI	26	21	81%	22	85%	Budi	Cordaid	21	16	76%	16	76%
Longechuk	RI	9	7	78%	7	78%	Kapoeta South	CCM	10	10	100%	10	100%
Panyikang	IMC	4	0	0%	0	0%	Kapoeta East	CCM	12	1	58%	8	67%
Aweil West	HealthNetTPO	37	32	86%	32	86%	Kapoeta North	CCM	16	14	88%	15	94%
							Wau	Cordaid	27	23	85%	25	93%
Aweil East	IRC,TADO	36	31	86%	32	89%	Raja	HealthNetTPO	14	8	57%	8	57%
Aweil Center	Malaria Consortium(MC)	15	14	93%	14	93%	Jur River	Cordaid	35	35	100%	35	100%
Aweil South	Malaria Consortium(MC),IHO	9	9	100%	9	100%	Dubliana	Cardald IDC IOM MCL	45	42	070/	43	070/
Aweil North	HealthNetTPO,IHO	33	24	73%	24	73%	Rubkona	Cordaid,IRC,IOM,MSF	15	13	87%	13	87%
Pariang	CARE International	11	7	64%	7	64%	Mayom	CASS	9	9	100%	9	100%
Panyijiar	IRC	15	15	100%	15	100%	Leer	UNIDOR	11	6	55%	6	55%



Disclaimer: The boundaries and names shown and the designations used on this map do not imply the expression of any opinion whatsoever on the part of lead the World Health Organization concerning the legal status of any country, territory, city or area or of its authorities, or concerning the delimitation of its such such and frontiers or boundaries.

Surveillance | EWARS surveillance performance indicators by partner week 15, 2020

Partner	Pe	erformance	Re	porting
	# of sites	# of reports received	Completeness	Timeliness
CMD	1	1	100%	100%
GOAL			100%	100%
HAA	HAA 4 4		100%	100%
HLSS	HLSS 1 1		100%	100%
HFO	3	2	67%	67%
IMA	9	9	100%	100%
IMC	5	5	100%	100%
MDM	10	10	100%	100%
SMC	6	6	100%	100%
IOM	12	11	92%	92%
IRC	1	1	100%	100%
MEDAIR	2	2	100%	100%
MSF-E	6	6	100%	100%
MSF-H	5	2	40%	40%
RHS	3	1	33%	33%
TADO	5	2	40%	40%
TRI-SS	2	2	100%	100%
UNH	3	2	67%	67%
UNIDOR	UNIDOR 2 2		100%	100%
WORLD RELIEF	2	2	100%	100%
TOTAL	84	73	87%	87%

 Both completeness and timeliness were 87% for weekly reporting in week 15, 2020 for partner-supported clinics serving IDP sites.



EVENT-BASED SURVEILLANCE

Alert management including detection; reporting; verification; risk assessment; & risk characterization



States	AJS	ARI	Acute Watery Diarrhoea	Bloody Diarrhoea	AFP	Malaria	Measles	Total Alerts
Jonglei								0
Warrap			1	3				4
EES		3		6		2	1	12
Unity	2	3	1	4		1	1	12
WES		18	4	3		16	2	43
CES		1	1			1	1	4
NBG					1			1
Lakes								0
WBG		3	2	1		1	1	8
UNS		4	3	1		2		10
Total Grand	2	32	12	18	1	23	6	94

Alert by disease and Hubs in Week 15, 2020 [A total of 94 event specific alerts generated by state]

During this week:

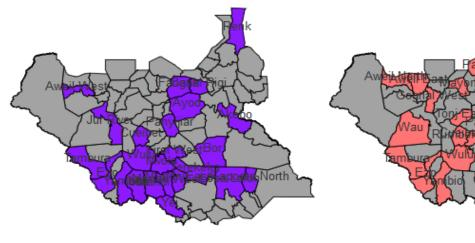
- 2 AJS alert: All are under monitoring
- > 32 ARI: 26 are undergoing verification, 6 been monitored
- > 12 AWD alert: 6 undergoing verification, 6 been monitored
- > 18 ABD: 11 undergoing verification,7 been monitored.
- > 23 Malaria alerts: 21 undergoing verification, 2 under monitoring
- 6 Measles alert: 3 undergoing verification and 3 under monitoring
- > 1 AFP alert: undergoing verification



Alert | Map of key disease alerts by county week 15, 2020

Map 2a | Malaria (W15 2020)

Map 2b | Bloody diarrhoea (W15 2020)



Number of alerts

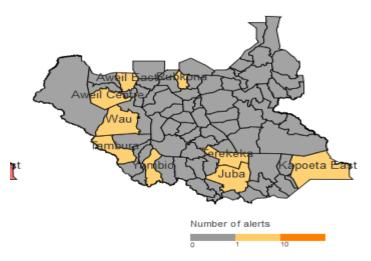


62%	72%	% verified
0%	0%	% auto-discarded
0%	2%	% risk assessed
0%	2%	% requiring a response

W15	Cumula	ative (2020)				
0	1	Low risk				
1	1	Medium risk				
0	22	High risk				
0	39	Very high risk				

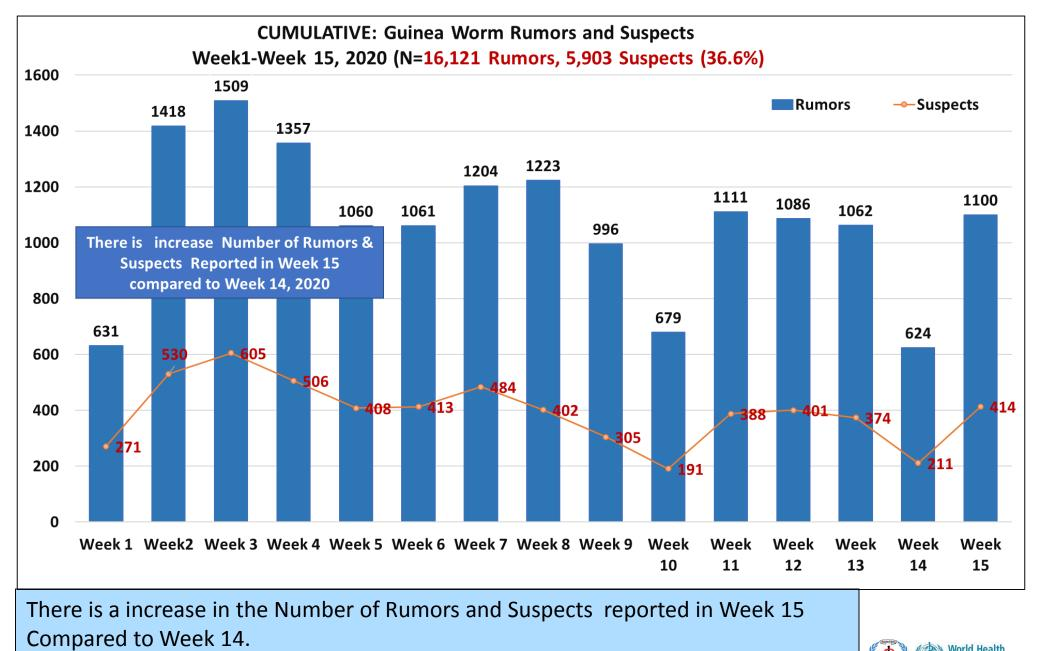
Map 2c | Measles (W15 2020)

0

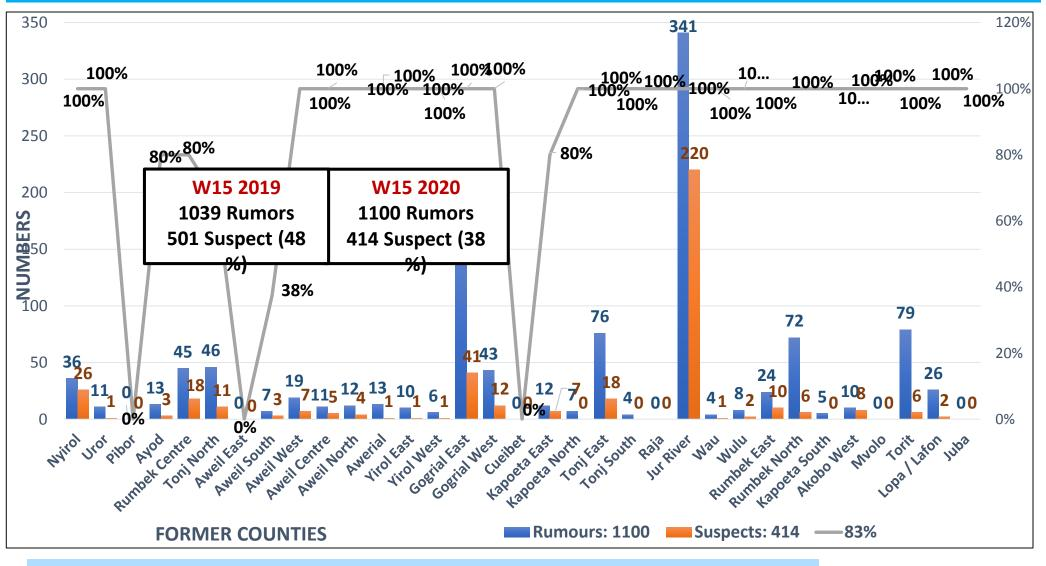




anorta buta bas



Former Counties that reported Rumors, and Suspects during 05th – 11th April 2020 (15th Week) (n=32)



The Reporting Rate for Week 15 Stands at 83%



SUSPECTED OUTBREAKS IN 2019

Major suspected outbreaks in South Sudan in 2020



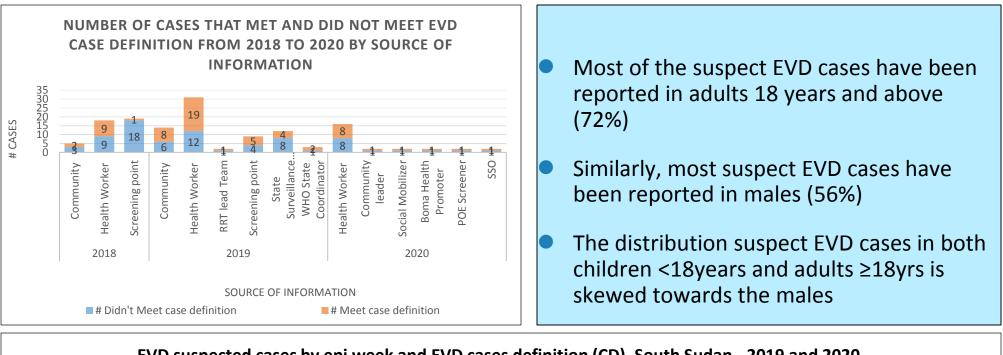
EVD Suspect cases in South Sudan 2018 and 2019 as of week 11, 2020

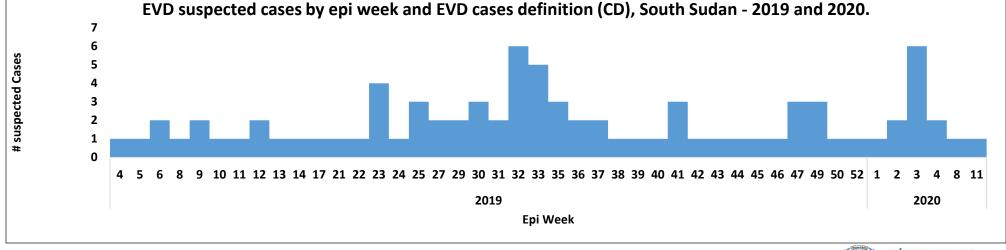
		es definition	
2018	30	12	42
Community	3	2	5
Health Worker	9	9	18
Screening point	18	1	19
2019	32	39	71
Community	6	8	14
Health Worker	12	19	31
RRT lead Team	1	1	2
Screening point	4	5	9
State Surveillance Officer	8	4	12
WHO State Coordinator	1	2	3
2020	13	13	26
Health Worker	8	8	16
Community leader	1	1	2
Social Mobilizer	1	1	2
Boma Health Promoter	1	1	2
POE Screener	1	1	2
SSO	1	1	2
Grand Total	75	64	139

- Since August 2018, at least 139 suspect EVD cases have been reported, of which:
- 26 (18.7%) have been reported in 2020
- Most of the suspect EVD cases have been reported by health workers at health facility level
- One alert was reported in week 11, 2020



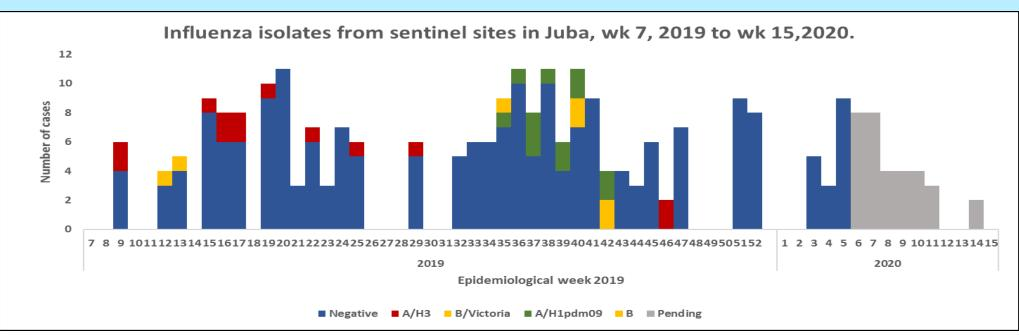
EVD Suspect cases in South Sudan 2018, 2019 and 2020 as of week 11, 2020





World Health Organization

Routine Sentinel Surveillance | Human Influenza



- In week 7, 2019, South Sudan started case-based surveillance for Influenza Like Illness (ILI) and Severe Acute Respiratory
 Infection (SARI) cases through systematic collection of epidemiological and virological information
- There are currently two designated Influenza sentinel surveillance sites in Juba (Juba Teaching Hospital and Al Sabah Children's Hospital) that are collecting epidemiological data and samples from ILI/SARI cases
- Since week 7 of 2019, a total of 301 ILI/SARI samples have been collected and tested in UVRI 228 being negative; 6 (3%) positive for Influenza B (Victoria); 13(7%) positive for Influenza A (H3); and 12(6%) positive for Influenza A (H1)pdm09 and (20) samples are pending test results .
- Since the beginning of 2019; Influenza A (H3) has been the predominant isolate. However, Influenza A (H1)pdm09 emerged from week 35 as a new circulating strain.

Response | Suspect epidemics; Curent Malaria trends 15, 2020

Malaria was the leading cause of morbidity and mortality, accounting for **85.6%** of all morbidities and **18.1%** of all mortalities in week 09, 2020 There are no counties with malaria trends that exceeded the threshold (third quartile of trends for the period 2013-2017):

Proposed public health actions:

- 1. Malaria taskforce of malaria technical working group meeting to ensure that operational readiness for malaria prevention, diagnosis, and treatment are optimized.
- 2. Field missions to conduct technical verification of the trends in the affected counties
- 3. Assessment of current stock levels of malaria diagnostics (RDTs), medicines (ACTs), and LLINs.
- Stocking up on malaria prevention (LLINs), diagnostics (RDTs), medicines (ACTs), and enhancing behavioral change communication for malaria prevention, prompt investigation and treatment

Measles/Rubella Lab results update March and April,2020

S/N	County	Number of samples tested	No. Of New Measles IgM +ve	No. Of New Rubella IgM +ve	
1	Aweil East	13	3	1	
2	Tambura	2	0	1	
3	Yambio	4	0	4	
4	Kapoeta South	3	1	2	
5	Wau	4	0	0	
6	Bor	1	0	0	
7	Aweil Center	1	0	0	
8	Rumbek Center	1	0	1	
9	Juba	1	0	1	
	Total	30	4	10	

- A total of 30 Samples received from 9 counties in March and April 2020
- Three of the Four measles IgM positive are from Aweil East County
- Out of the 30 samples tested ten are positive for Rubella IgM
- There is Rubella outbreak in Yambio County as all four samples are positive for Rubella IgM

ACTIVE OUTBREAKS AND PUBLIC HEALTH EVENTS

Brief epidemiological description and public health response for active outbreaks and public health events



Response | Summary of major ongoing outbreaks in 2019 and 2020

			New	Cumulative	Interventions					
Aetiological agent	Location (county)	Date first reported	cases since last bulletin	cases to date (attack rate %)	Case managem ent	Vaccinatio n	Health promotion	WAS H		
Ongoing epic	lemics									
Hepatitis E	Bentiu PoC	03/01/2018	3	262 (0.011)	Yes	No	Yes	Yes		
Measles	Bentiu PoC	24/04/2019	11	434 (0.025)	Yes	Yes	Yes	N/A		
Measles	Aweil East	29/12/2019	7	273 (0.025)	Yes	Yes	Yes	N/A		



Measles outbreaks confirmed in 2020

- 5 counties Tonj East, Magwi, Bor, Kapoeta East and Tonj South
- Locations with ongoing measles transmission
 - Aweil East
 - Bentiu PoC
- **No new confirmed outbreak**

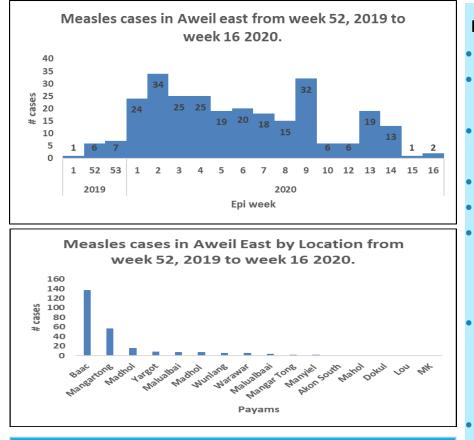


Measles Outbreak situation & response by county as of week 15, 2020

		Populati	Confirmed	Probable	Total	Cases per	Total		Date first	Emergency		Implementing		
S/N	County	on	cases	cases	cases	100,000	deaths	CFR %	reported	Campaign	Admin Coverage	Partner	Status	Comments
1	Tonj East	183,233	13	48	61	33.3	0	0	12-Dec-19	Mass Campaign	Pending result	Mass Campaign	control led	Mass Campaign Completed
2	Magwi	272,880	5	5	10	3.7	0	0	19-Sep-19	Mass Campaign	Pending result	Mass Campaign	control led	Mass Campaign Completed
3	Bor	320,956	7	7	14	4.36	0	0	17-Jan-19	Mass Campaign	115.60%	Mass Campaign	control led	Mass Campaign Completed
4	Kapoeta East	262,720	6	10	16	6.1	0	0	18-Jan-20	Reactive Campaign (Jebel Boma)	Reactive Campaign to start on 26 Feb 2020	IRC	active	Reactive Campaign completed in March 2020
5	Aweil East	519,537	16	195	257	39.4	0	0	2-Jan-20				active	
6	Bentiu Poc	115,479			434	83	2	2	1-Jan-19	Reactive campaign	126%	ЮМ	Active	Reactive campaign 20 Jan 2020
Total		777,069	47	265	792	47.46	0	0						



Confirmed Measles Outbreak in Aweil East County



Age group	Cases	% Cases	Cum. %	
0 - 4 Years	139	51%	51%	
15+ Years	57	21%	72%	
5 - 9 Years	41	15%	87%	
10 - 14 Years	36	13%	100%	
Grand Total	273	100%		

Descriptive Epidemiology:

- Initial cases were reported on 2nd Jan 2020
- A total of 273 suspected measles cases have been line listed in Aweil East county
- Majority of the cases were from Baac and Mangartong payams
- 2 new cases were reported in week 16, 2020
- (139) 51% of the cases are less than 5 years of age
- Male were 56% of cases and female were 44%

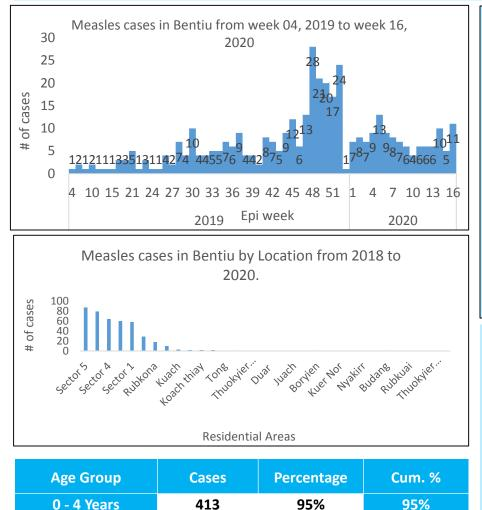
Response and Recommendations

- Reactive campaign was finalized in Aweil East on 24th January 2020 by SMoH and IOM, coverage was 119% and PCE coverage was 91.5%. Plans is ongoing for second reactive campaign.
 - Majority of the cases reported this week were from Baac payam with administrative coverage of 73% which is not sufficient to interrupt transmission.
- Total of 21 samples were; 10 tested measles IgM +ve and 2 rubella IgM positive.
- Surveillance and line-listing are ongoing
- Case management is ongoing



Response | Confirmed epidemics

Confirmed Measles and Rubella outbreak in Bentiu PoC



12

6

3

434

3%

1%

1%

100%

5 - 9 Years

10 - 14 Years

15+ Years

Grand Total

Epidemiological description

- Bentiu PoC has been reporting suspected measles/rubella cases since week 4 of 2019.
- 11 new cases reported in week 16, 2020
- At least 434 measles cases including 1 death (CFR 0.3%) reported since then.
- Cumulatively, 36 tested cases have tested measles IgM positive while 15 tested rubella IgM positive.
- 47% of cases are female and 53% are male
- 95% are under 5 yrs old, 5% are 5 yrs old and above
- Cases have been reported from inside and outside the PoC with most of the cases originating from the PoC (most cases from sector 5 but generally all the sectors are affected).

Response actions

98%

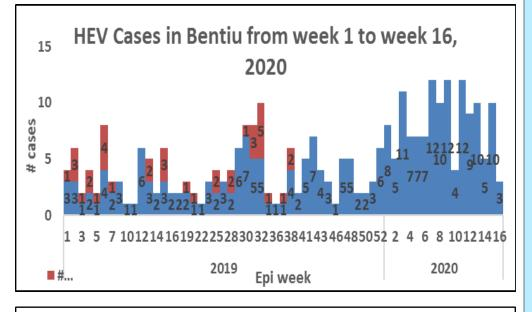
99%

100%

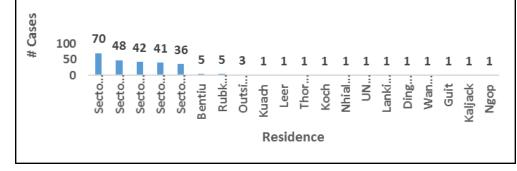
- Several rounds of reactive campaigns were conducted in Bentiu IOM:
 - IOM completed a reactive campaign in Bentiu POC on 31 May 2019, with 21,285 children 6-59 months and coverage of 126% receiving measles vaccination. PCE was done by MoH & WHO, coverage was 74.6%.
 - Another campaign was conducted by SMOH, IOM and partners which was completed during the week of 20th January 2020 with coverage of 126%.
 - Partners advised to collect samples from suspect cases.

Response | Confirmed epidemics

Hepatitis E, Bentiu PoC (1)



HEV Cases in Bentiu by location from 2018 -2020



Descriptive epidemiology

- The persistent transmission of HEV in Bentiu PoC continues with 262 cases since beginning of 2019
- There was (03) new cases reported in week 16, 2020
- All the cases were managed as outpatient cases except for seven cases who were admitted
- Two deaths one on 12th, April 2019 and the second on 11th July 2019
- 50% are female and 50% are male.
- Age group less than 15 years had the most cases with (76%) cases.
- At risk of adverse outcomes when infected in the 3rd trimester of pregnancy
- Use of unsafe drinking water likely to be source of infection
- Up to week 14, 2020; there were 46 cases of HEV in Bentiu PoC including 2 deaths (CFR 0.27%)

Age-Group	Alive	Dead	Grand Total	Percentage	CFR	Cum. %2
1 - 4 Years	88		88	34%	0%	34%
10 - 14 Years	43		43	16%	0%	50%
15+ Years	61	2	63	24%	3%	74%
5 - 9 Years	67	1	68	26%	1%	100%
Grand Total	259	3	262	100%	0.01	



Hepatitis E, Bentiu PoC (2)

Recommendations

- Supportive case management guided by the HEV protocol is ongoing
- KEV messages on HEV prevention should continue within the community through HPs, CHWs and Kondial Radio
- With current COVID -19 Pandemic Outbreak, WASH partners to increase the coverage of hand washing facilities within the PoCs community.
- Other Wash intervention like increasing the access for clean water and improving the water storage in the affected individuals should be made urgently by distributing the water storage containers that will be the only way to mitigate this problem and stope the HEV outbreak.
- The WASH Cluster/HEV task force should engage in group discussion with Community leaders and woman group at water distribution points to understand their opinions on issue of Collapsing Jerrycans distribution.
- Monitoring the FRC levels at the taps stands in the different sectors, and the concentration of chlorination should maintain at 0.5-1mg/L as the point of collection



Response | Summary of major controlled outbreaks in 2019 and 2020

Aetiological agent	Location (county)	Date first reported	New cases since last bulletin	Cumulative cases to date (attack rate %)	Interventions			
					Case management	Vaccination	Health promotion	WASH
Controlled epider	nics							
Measles	Juba	21/11/2019	NR	6(0.1667)	Yes	No	Yes	N/A
Measles	Tonj East	12/12/2019	6	61(0.98)	yes	Yes	Yes	N/A
Measles	Bor	17/01/2020	3	14(0.214)	yes	No	yes	N/A
Measles	Jebel Boma	10/12/2019	NR	96(0.063)	yes	No	Yes	N/A
Measles	Kapoeta East	18/01/2020	NR	16(0.625)	yes	No	Yes	N/A



EBOLA VIRUS DISEASE[EVD] PREPAREDNESS IN SOUTH SUDAN

Brief on the Ebola situation in DR Congo and updates on EVD preparedness in South Sudan



Ebola update DRC 21 April 2020

Current situation	 Currently as of 19 April 2020 3461 Cases [3318 confirmed &143probable] 2279 Deaths [2185 confirmed & 94 probable]
Response update	 From 13 to 19 April 2020, four new confirmed cases of Ebola virus disease (EVD) were reported in the Democratic Republic of the Congo, all from Beni Health Zone in North Kivu Province
Affected health zones	 As of 19 April 2020, a total of 3461 EVD cases, including 3316 confirmed and 145 probable cases have been reported., of which 2279 cases died (overall case fatality ratio 66%).





Novel Coronavirus



Novel Corona Virus Situation Summary

• Situation update as of 22nd April, 2020

SITUATION IN NUMBERS total (new cases in last 24 hours)

Globally 2 471 136 confirmed (73 920) 169 006 deaths (6058)

European Region 1 219 486 confirmed (32 302) 109 952 deaths (3618)

Region of the Americas 925 291 confirmed (32 172) 44 775 deaths (2089)

Eastern Mediterranean Region 139 349 confirmed (4879) 6326 deaths (141)

Western Pacific Region 136 271 confirmed (1765) 5793 deaths (108)

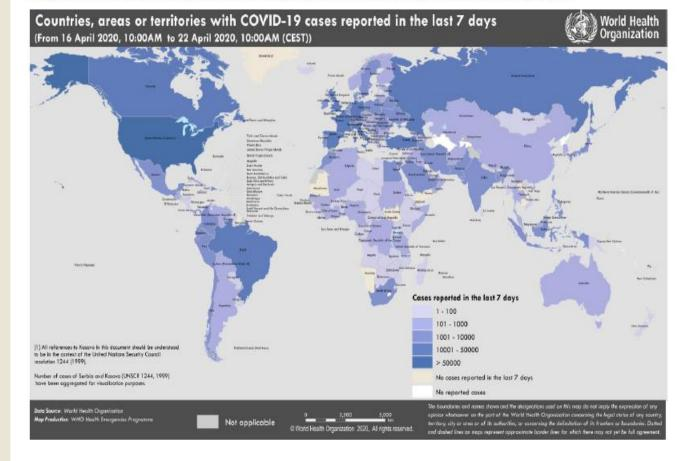
South-East Asia Region 33 912 confirmed (2242) 1427 deaths (86)

African Region 16 115 confirmed (560) 720 deaths (16)

WHO RISK ASSESSMENT

Global Level Very High

Figure 1. Countries, territories or areas with reported confirmed cases of COVID-19, 22 April 2020



WHO: https://www.who.int/health-topics/coronavirus

COVID-19 Preparedness in South Sudan

- Four confirmed COVID-19 cases in South Sudan; 3 in Juba and 01 in Torit; with 97 contacts identified, quarantined, & undergoing follow up
- Active surveillance is ongoing to determine if there is active transmission in Juba and surrounding areas
- The ILI/SARI sentinel sites have been expanded from 2 to 10 in Juba
- Implementation of priorities; risk communication; active case search and testing; quarantine for contacts; infection prevention and control; and management of cases are currently underway
- The overall response currently led by the COVID-19 high level taskforce and the COVID-19 steering committee

Overall Conclusions and Recommendations



Conclusion

- The overall IDSR and EWARN reporting performance in week 15, surpasses the target of 80%. Nine (09) states were above 80%
- Four COVID-19 cases confirmed and isolated in Juba (3) and Torit (1). A total of 97 contacts identified, quarantined and under follow up.
- With five outbreaks confirmed in 2020; measles remains the most frequent vaccine preventable disease
- There are ongoing measles outbreaks in Bentiu PoC and Aweil East
- Given the COVID-19 pandemic, it is critical that measures are stepped up to contain its spread.



Recommendations

- All partners should support CHDs & HF in Upper Nile and other states to improve IDSR/EWARN reporting
- All partners should support Government to optimize the implementation of the measles control strategy
 - Initiate response to contain measles transmission in Aweil East & Bentiu PoC
- Strengthen capacities for COVID-19 containment through identifying and testing suspect cases, isolating confirmed cases, and quarantining contacts



Thanks to the State Surveillance Officers, County Surveillance Officers and Health Facility in-charges for sharing the weekly IDSR data

Thanks to all partners for supporting IDSR weekly reporting and sharing the line lists

To access the IDSR bulletins for 2020 use the link below:

https://www.afro.who.int/publications/south-sudan-weeklydisease-surveillance-bulletin-2020



This bulletin is produced by the **Ministry of Health with Technical** support from WHO

For more help and support, please contact:

Dr. Pinyi Nyimol Mawien **Director General Preventive Health** Services Ministry of Health **Republic of South Sudan** Telephone: +211916285676

Mr. Mathew Tut M. Kol Director, Emergency Preparedness and Response Ministry of Health, RSS Tell: +211916010382, +211922202028 Emails: tut1988@yahoo.com, greensouth2020@gmail.com Skype: mathew19885

IDSR Bulletin Editorial Team

- Mr. Ajak Ater, MoH Email: ajakater014@gmail.com 1.
- Ms. Sheila Baya, WHO- Email: bayas@who.int 2.
- 3. Mr. Robert Lasu Martin, WHO -Email: lasur@who.int
- Mrs. Rose Dagama, WHO Email: dagamaa@who.int 4.
- Dr. Abraham Adut, WHO- Email: abenegoa@who.int 5.
- Dr. Alice Igale Lado, WHO Email: ladua@who.int 6.
- 7. Dr. Joseph Wamala, WHO - Email: wamalaj@who.int
- Dr. Argata Guracha Guyo, WHO Email: guyo@who.int 8.

Notes

WHO and the Ministry of Health gratefully acknowledge the surveillance officers [at state, county, and health facility levels], health cluster and health pooled fund (HPF) partners who have reported the data used in this bulletin. We would also like to thank ECHO and USAID for providing financial support.

The data has been collected with support from the EWARS project. This is an initiative to strengthen early warning, alert and response in emergencies. It includes an online, desktop and mobile application that can be rapidly configured and deployed in the field. It is designed with frontline users in mind, and built to work in difficult and remote operating environments. This bulletin has been automatically published from the EWARS application.

More information can be found at http://ewars-project.org











Humanitarian Aid