South Sudan

Integrated Disease Surveillance and Response (IDSR)

Epidemiological Bulletin Week 13, 2020 (March 23 – March 29)



Republic of South Sudan



Major Epidemiological Highlights in week 13 of 2020

- In week 13, 2020 IDSR reporting completeness was 95% and timeliness was 86% at health facility level. EWARN reporting both completeness and timeliness were 89%
- Of the 143 alerts in week 13, 2020; 72% were verified 0% were risk assessed and 0% required a response. Malaria (39), AWD (29), measles (10) and bloody diarrhea (29) were the most frequent alerts in week 13, 2020
- In the week, six(6) suspect COVID-19 cases reported from Juba (4); Maban (1); and Angok (1). No confirmed COVID-19 cases in South Sudan.
- Measles cases continue to be reported in Awiel East and Bentiu PoC
- Since week 7 of 2019, a total of 299 ILI/SARI samples have been collected and tested in UVRI 228 being negative; 6 (3%) positive for Influenza B (Victoria); 13(7%) positive for Influenza A (H3); and 12(6%) positive for Influenza A (H1)pdm09 and (20) samples are pending test results.

SURVEILLANCE PERFORMANCE

For the Integrated Disease Surveillance (IDSR) network and Early warning alert and response network (EWARN)



IDSR Timeliness and Completeness Performance at Facility Level for week 13, 2020

Completeness States <mark>Ranking</mark>	States	Supporting Partners	Total No. of Functiona I Health Facilities in the State	No. of HFs Reported on Time	Timeliness Percentage	No. of HFs Reported regardless of Time	Completenes s Percentage
1st	WES	AMREF, World Vision, CUAMM, CDTY, OPEN	213	212	100%	212	100 %
2nd	Lakes	Doctors with Africa (CUAMM), LIVEWELL	113	99	88%	113	100%
3rd	Warrap	GOAL, CCM, WVI, Malaria Consortium, UNKEA, Save the Children, MSF	120	113	94%	118	98%
4th	Upper Nile	Cordaid, WVI, RI, IMC, NIDO, UNKEA, MC, SSAID	115	97	84%	113	98%
5th	NBG	Malaria Consortium, Healthnet TPO, IRC, CEDS, IHO	130	101	78%	126	97%
6th	EES	Cordaid, HLSS, CCM	145	123	85%	138	95%
7th	CES	HLSS, SSUHA, Healthnet TPO, IHO,GOAL,TRI- SS,THESO	125	112	90%	116	93%
8th	WBG	Cordaid, Healthnet TPO, CARE International	77	56	73%	70	91%
9th	Jonglei	Nile Hope, MDM, JDF, Livewell, CMD, HFO, EDA, CRADA, Malaria Consortium, CMA	155	125	81%	138	89%
10th	Unity	Cordaid, UNIDOR, IRC, CHADO, CARE International, CRADA, CASS	91	67	74%	80	88%
	South Sudan		1284	1105	86%	1224	95%

Key

	<60%	Poor
	61%-79%	Fair
	80%-99%	Good
	100%	Excellent

The timeliness of IDSR reporting (supported by EWARS mobile) at health facility level was 86% and completeness was 95%. All 10 states are above the target of 80% with highest reporting rate in WES and Lakes with completeness of 100%.

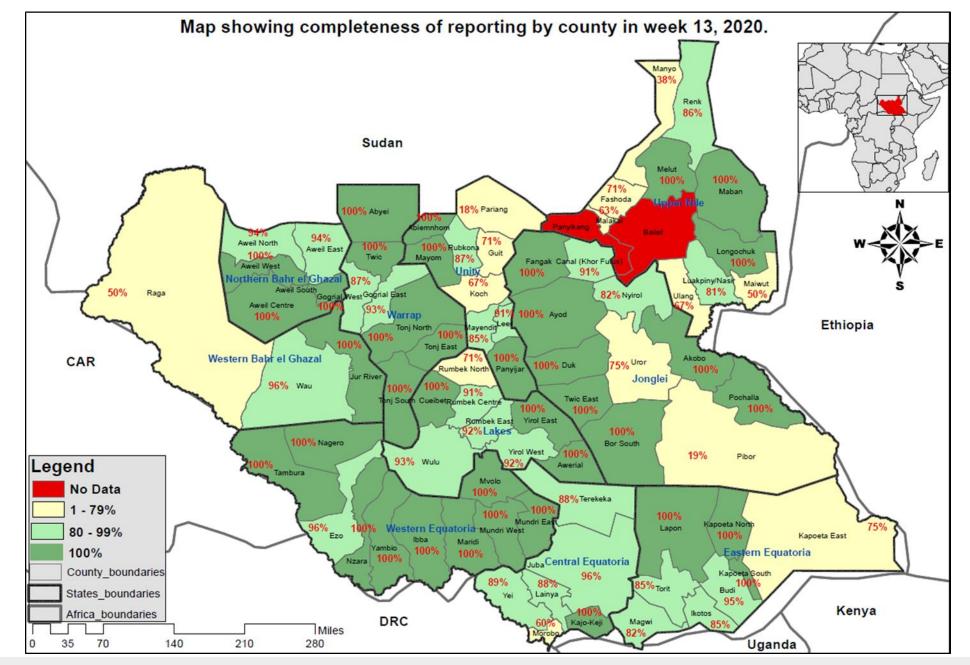


IDSR Timeliness and Completeness Performance at <u>County</u> Level for week 13, 2020 (1)

Counties	Supporting Partners	Total No. of Functional Health Facilities in the County	No. of HFs Reported on Time	Timeliness Percentage	No. of HFs Reported regardless of time	Completeness Percentage	Counties	Supporting Partners	Total No. of Functional Health Facilities in the County	No. of HFs Reported on Time	Timeliness Percentage	No. of HFs Reported regardless of time	Completeness Percentage
							Gogrial West	GOAL	32	25	78%	29	91%
Rumbek Centre	Doctors with Africa (CUAMM)	23	18	78 %	23	100%	Gogrial East	GOAL	15	14	93 %	15	100%
Rumbek East	Doctors with Africa (CUAMM)	24	22	92 %	24	100%	Abyei	AAA, Save the Children, MSF	10	10	100%	10	100%
Rumbek North	Doctors with Africa (CUAMM)	7	5	71%	7	100%	Tonj East	ССМ	12	12	100%	12	100%
Wulu	Doctors with Africa (CUAMM)	14	12	86%	14	100%	Tonj South	ССМ	12	12	100%	12	100%
Cueibet	Doctors with Africa (CUAMM)	15	14	93%	15	100%	Tonj North	CCM	14	14	100%	14	100%
	. , ,				15		Twic Mayardit	GOAL	26	26	100%	26	100%
Yirol East	Doctors with Africa (CUAMM),LIVEWELL	11	11	100%	11	100%	Bor	MDM + JDF	35	35	100%	35	100%
Yirol West	Doctors with Africa (CUAMM)	12	10	83%	12	100%	Duk Pibor	MDM + JDF LIVEWELL,CRADA	15 5	15 3	100% 60%	15 3	100% 60%
Awerial	Doctors with Africa (CUAMM)	7	7	100%	7	100%	Akobo	NILE HOPE	8	8	100%	8	100%
Yambio	World Vision International	42	42	100%	42	100%	Fangak	CMD,HFO	16	10	63%	16	100%
Ibba	AMREF	11	11	100%	11	100%		Nile Hope,Malaria			35 0/		
Maridi	AMREF	26	26	100%	26	100%	Uror	Consortium	8	6	75%	7	88%
Mundri West	CUAMM	21	21	100%	21	100%	Nyirol	CMA, Malaria Consortium	11	9	82%	10	91%
Mundri East Tambura	CUAMM World Vision International	19 26	19 26	100% 100%	19 26	100% 100%	Twic East	MDM + JDF	11	11	100%	11	100%
							I WIC East	INIDINI + JUF	11	11	100%	11	100%
Mvolo	CUAMM	11	11	100%	11	100%	Ayod	CMD,EDA	15	11	73%	15	100%
Nzara Nagero	World Vision International World Vision International	20 10	20 10	100% 100%	20 10	100% 100%	Pochalla	LIVEWELL	9	9	100%	9	100%
Ezo	World Vision International	27	26	96%	26	96%	Pigi Canal	IMC	11	8	73%	9	82%
Abiemnhom	Cordaid	4	4	100%	4	100%	Mayendit	CASS	13	11	85%	13	100%
Koch	CRADA,IRC.	6	4	67%	5	83%	Guit	CHADO	7	0	0%	6	86%

IDSR Timeliness and Completeness Performance at <u>County</u> Level for week 13, 2020 (2)

Counties	Supporting Partners	Total No. of Functional Health Facilities in the County	No. of HFs Reported on Time	Timeliness Percentage	No. of HFs Reported regardless of time	Completeness Percentage	Counties	Supporting Partners	Total No. of Functional Health Facilities in the County	No. of HFs Reported on Time	Timeliness Percentage	No. of HFs Reported regardless of time	Completeness Percentage
Malakal	IMC	8	3	38%	6	75%							
Akoka	IMC	5	0	0%	5	100%	Juba	HLSS	42	42	100%	42	100%
Baliet	IMC	5	0	0%	0	0%	Kajo-Keji	SSUHA,GOAL,TRI-SS	16	16	100%	16	100%
Renk	WVI + RI	13	12	92 %	12	92%	Yei	SSUHA	20	15	75%	17	85%
Melut	WVI + RI	8	8	100%	8	100%	Lainya	SSUHA	16	14	88%	14	88%
Manyo	CORDAID	8	3	38%	3	38%	Morobo	SSUHA,THESO	5	3	60%	5	100%
Maiwut	RI	5	5	100%	5	100%	Terekeka	HealthNetTPO	25	21	84%	21	84%
Fashoda	CORDAID	14	10	71%	14	100%	Torit	Cordaid	20	16	80%	16	80%
		18	10	56%	13	72%	Lopa Lafon	HLSS	18	17	94%	18	100%
Ulang	UNKEA,RI						Ikotos	HLSS	27	21	78%	27	100%
Maban	WVI + RI	16	16	100%	16	100%	Magwi	HLSS	22	18	82 %	19	86%
Luakping Nasir	UNKEA,RI	26	21	81%	22	85%	Budi	Cordaid	21	17	81%	20	95%
Longechuk	RI	9	9	100%	9	100%	Kapoeta South	CCM	10	10	100 %	10	100%
Panyikang	IMC	4	0	0%	0	0%	Kapoeta East	ССМ	12	8	67 %	12	100%
Aweil West	HealthNetTPO	37	32	86%	37	100%	Kapoeta North	ССМ	16	16	100%	16	100%
Aweil East	IRC,TADO	36	29	81%	34	94%	Wau	Cordaid	28	25	89 %	28	100%
	1						Raja	HealthNetTPO	14	1	7 %	7	50%
Aweil Center	Malaria Consortium(MC)	15	0	0%	15	100%	Jur River	Cordaid	35	30	86%	35	100%
Aweil South	Malaria Consortium(MC),IHO	9	9	100%	9	100%							
Aweil North	HealthNetTPO,IHO	33	31	94%	31	9 4%	Rubkona	Cordaid, IRC, IOM, MSF	15	12	80%	15	100%
Pariang	CARE International	11	2	18%	3	27%	Mayom	CASS	9	9	100%	9	100%
Panyijiar	IRC	15	15	100%	15	100%	Leer	UNIDOR	11	10	91%	10	91%



Disclaimer: The boundaries and names shown and the designations used on this map do not imply the expression of any opinion whatsoever on the part of the World Health Organization concerning the legal status of any country, territory, city or area or of its authorities, or concerning the delimitation of its frontiers or boundaries.

Partner Performance Reporting # of sites # of reports received Completeness Timeliness 100% CMD 1 1 100% GOAL 2 2 100% 100% HAA 4 4 100% 100% 100% HLSS 1 1 100% HFO з 3 100% 100% IMA 9 9 100% 100% 5 IMC 5 100% 100% MDM 10 10 100% 100% SMC 6 6 100% 100% IOM 13 13 100% 100% IRC 1 1 100% 100% LIVEWELL 4 4 100% 100% 2 100% 100% MEDAIR 2 MSF-E 6 6 100% 100% 5 5 MSF-H 100% 100% RHS 3 1 33% 33% TADO 5 0 0% 0% 100% 100% TRI-SS 2 2 UNH 3 0% 0% 0 UNIDOR 2 2 100% 100% WORLD RELIEF 2 2 100% 100% 79 TOTAL 89 89% 89%

Surveillance | EWARS surveillance performance indicators by partner week 13, 2020

 Both completeness and timeliness were 89% for weekly reporting in week 13, 2020 for partner-supported clinics serving IDP sites.



EVENT-BASED SURVEILLANCE

Alert management including detection; reporting; verification; risk assessment; & risk characterization



States	AJS	ARI	Acute Watery Diarrhoea	Bloody Diarrhoea	AFP	Malaria	Measles	Total Alerts
Jonglei								0
Warrap	1		6	11	1	3		22
EES		3	4	5	1	4	1	18
Unity	1	1	1	2			1	6
WES	1	15	10			23	1	50
CES		2					1	3
NBG		4	1	3		3	3	14
Lakes								0
WBG		3	4			5	2	14
UNS		3	3	8		1	1	16
Total Grand	3	31	29	29	2	39	10	143

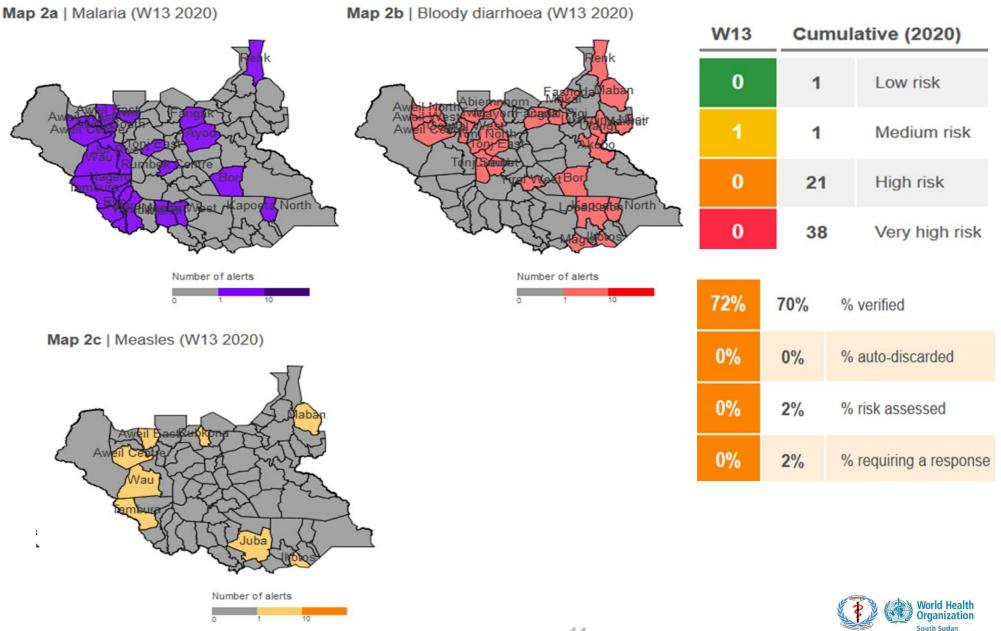
Alert by disease and Hubs in Week 13, 2020 [A total of 143 event specific alerts generated by Hubs]

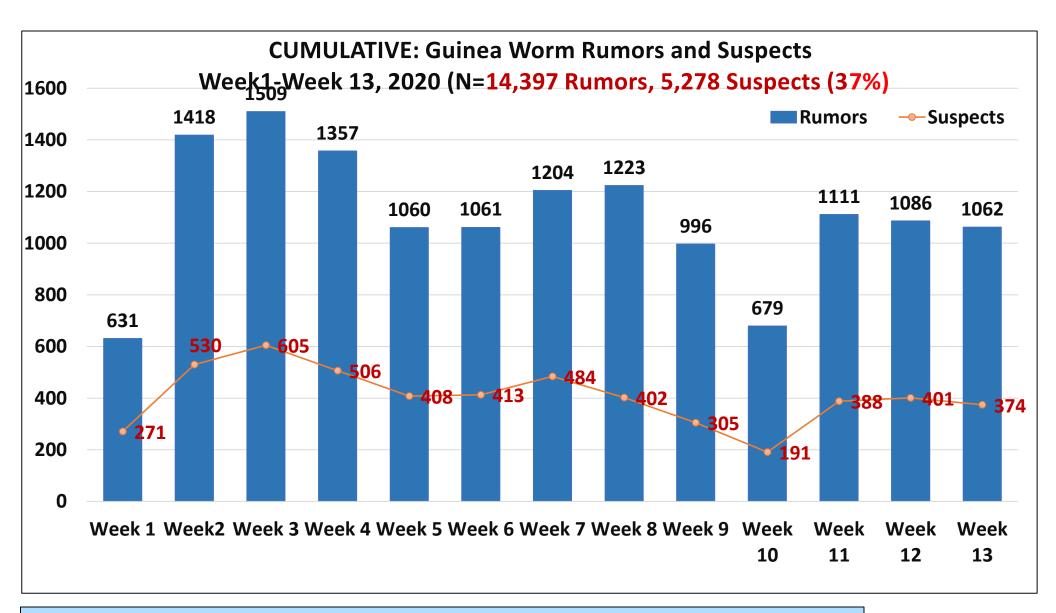
During this week:

- 3 AJS alert: 1 undergoing verification & 1 under Monitoring
- **31 ARI: 18 are undergoing verification, 13 been monitored**
- 29 AWD alert: 14 undergoing verification, 15 been monitored
- 29 ABD: 12 undergoing verification,17 been monitored.
- 39 Malaria alerts: 12 undergoing verification, 27 under monitoring
- 10 Measles alert: 4 undergoing verification and 6 under monitoring
- 2 AFP alert: Under Monitoring



Alert | Map of key disease alerts by county week 13, 2020

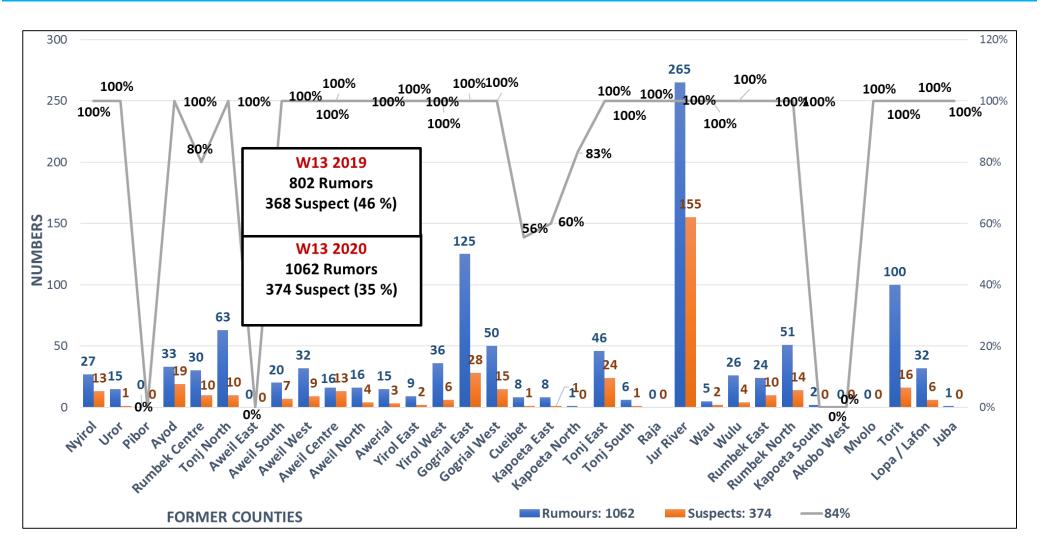




There is a slight decrease in the Number of Rumors and increase in Suspects reported in Week 12 Compared to Week 11



Former Counties that reported Rumors, and Suspects during 22nd – 28th March 2020 (13th Week) (n=32)



The Reporting Rate for Week 13 Stands at 84%



SUSPECTED OUTBREAKS IN 2019

Major suspected outbreaks in South Sudan in 2020



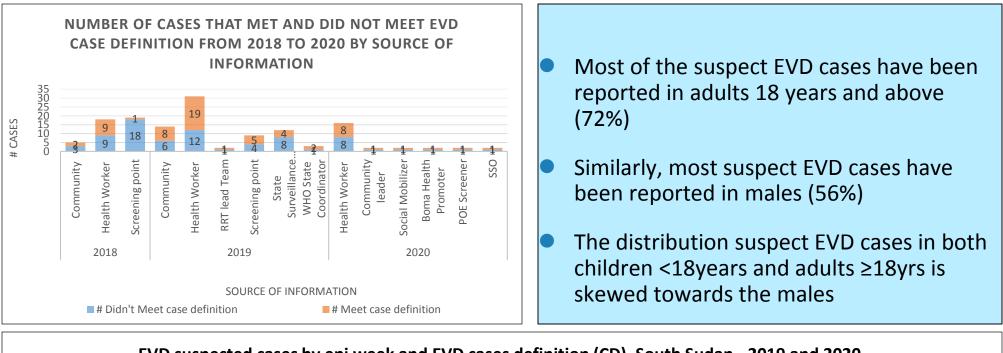
EVD Suspect cases in South Sudan 2018 and 2019 as of week 11, 2020

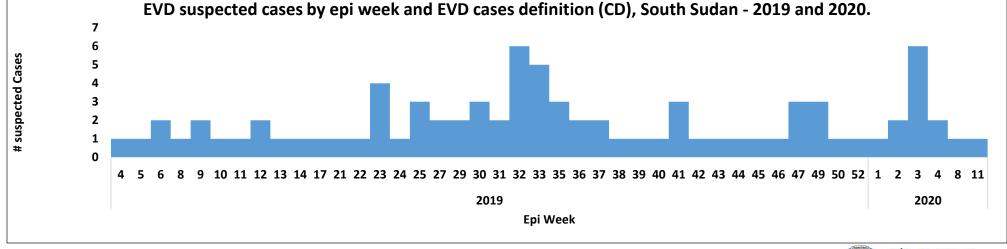
	and definition	
30	12	42
3	2	5
9	9	18
18	1	19
32	39	71
6	8	14
12	19	31
1	1	2
4	5	9
8	4	12
1	2	3
13	13	26
8	8	16
1	1	2
1	1	2
1	1	2
1	1	2
1	1	2
75	64	139
	30 3 9 18 32 6 12 1 4 8 1 13 8 1	3 2 9 9 18 1 32 39 6 8 12 19 1 1 4 5 8 4 1 2 13 13 8 8 1 1 1 1 1 1 1 1 1 1 1 1 1 1 1 1 1 1 1 1 1 1 1 1 1 1 1 1

- Since August 2018, at least 139 suspect EVD cases have been reported, of which:
- 26 (18.7%) have been reported in 2020
- Most of the suspect EVD cases have been reported by health workers at health facility level
- One alert was reported in week 11, 2020



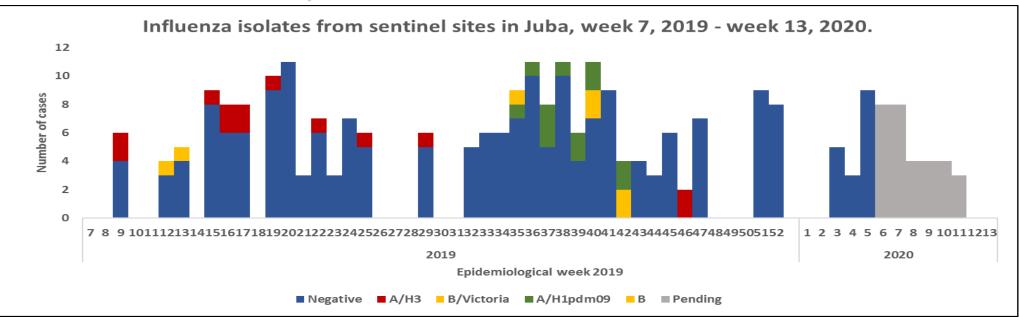
EVD Suspect cases in South Sudan 2018, 2019 and 2020 as of week 11, 2020





World Health Organization

Routine Sentinel Surveillance | Human Influenza



- In week 7, 2019, South Sudan started case-based surveillance for Influenza Like Illness (ILI) and Severe Acute Respiratory
 Infection (SARI) cases through systematic collection of epidemiological and virological information
- There are currently two designated Influenza sentinel surveillance sites in Juba (Juba Teaching Hospital and Al Sabah Children's Hospital) that are collecting epidemiological data and samples from ILI/SARI cases
- Since week 7 of 2019, a total of 299 ILI/SARI samples have been collected and tested in UVRI 228 being negative; 6 (3%) positive for Influenza B (Victoria); 13(7%) positive for Influenza A (H3); and 12(6%) positive for Influenza A (H1)pdm09 and (20) samples are pending test results .
- Since the beginning of 2019; Influenza A (H3) has been the predominant isolate. However, Influenza A (H1)pdm09 emerged from week 35 as a new circulating strain.

Response | Suspect epidemics; Curent Malaria trends 13, 2020

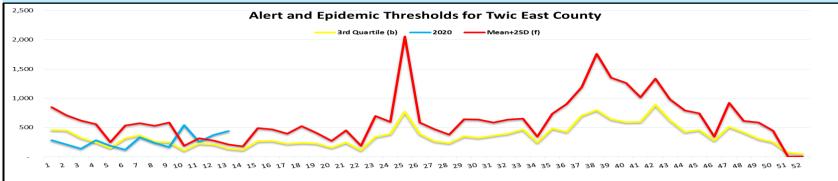
Malaria was the leading cause of morbidity and mortality, accounting for **46.6%** of all morbidities and **22.4%** of all mortalities in week 09, 2020 There is 3 County with malaria trends that exceeded the threshold (third quartile of trends for the

period 2013-2017) and these include the following:

- 1. Bor hub (Twic East ,Uror)
- 2. Malakal hub (Melut)

Proposed public health actions:

- 1. Malaria taskforce of malaria technical working group meeting to ensure that operational readiness for malaria prevention, diagnosis, and treatment are optimized.
- 2. Field missions to conduct technical verification of the trends in the affected counties
- 3. Assessment of current stock levels of malaria diagnostics (RDTs), medicines (ACTs), and LLINs.
- 4. Stocking up on malaria prevention (LLINs), diagnostics (RDTs), medicines (ACTs), and enhancing behavioral change communication for malaria prevention, prompt investigation and treatment





ACTIVE OUTBREAKS AND PUBLIC HEALTH EVENTS

Brief epidemiological description and public health response for active outbreaks and public health events



Response | Summary of major ongoing outbreaks in 2019 and 2020

Aetiological	Location	Date first	New cases	Cumulative cases to		Interventi	ons	
agent			(1)	Case managem ent	Vaccinatio n	Health promotion	WAS H	
Ongoing epic	lemics							
Hepatitis E	Bentiu PoC	03/01/2018	1	245 (0.004)	Yes	No	Yes	Yes
Measles	Bentiu PoC	24/04/2019	7	415 (0.016)	Yes	Yes	Yes	N/A
Measles	Aweil East	29/12/2019	NR	205(0.04)	Yes	Yes	Yes	N/A
Rubella	Rumbek	17/9/2019	NR	23 (0.35)	yes	No	Yes	N/A
	East							



Measles outbreaks confirmed in 2020

- -5 counties Tonj East, Magwi, Bor, Kapoeta East and Tonj South.
- -Locations with ongoing measles transmission
- -Aweil East
- -Bentiu PoC

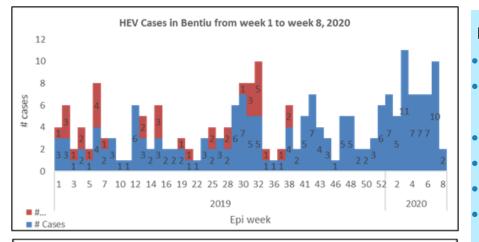


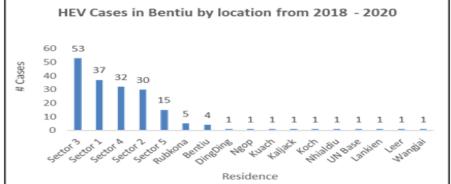
Measles Outbreak situation & response by county as of week 14, 2020

S/N	County	Populatio n	Confirme d cases	Probable cases	Total cases	Cases per 100,000	Total deaths	CFR %	Date first reported	Emergency Campaign	Admin Coverage	Implementin g Partner	Status	Comments
1	Tonj East	183,233	13	48	61	33.3	0	0	12-Dec-19	Mass Campaign	Pending result	Mass Campaign	controlle d	Mass Campaign Completed
2	Magwi	272,880	5	5	10	3.7	0	0	19-Sep-19	Mass Campaign	Pending result	Mass Campaign	controlle d	Mass Campaign Completed
3	Bor	320,956	7	7	14	4.36	0	0	17-Jan-19	Mass Campaign	115.60%	Mass Campaign	controlle d	Mass Campaign Completed
4	Kapoeat East	262,720	6	10	16	6.1	0	0	18-Jan-20	Reactive Campaign (Jebel Boma)	Reactive Campaign to start on 26 Feb 2020	IRC	active	Reactive Campaign completed in March 2020
5	Awiel East	519,537	10	195	205	39.4	0	0	2-Jan-20				active	
6	Bentiu Poc	115,479			96	83	2	2	1 Jan 2019	Reactive campaign	126%	ЮМ	Active	Reactive campaign 20 Jan 2020
Total		1,155,268	41	265	402	34.8	2	0.5						



Confirmed Measles Outbreak in Aweil East County





A C	6	Deveenteere	C 0/	
Age Group	Cases	Percentage	Cum.%	
0 - 4 Years	108	53%	53%	
15 + Years	50	24%	77%	
10 - 14 Years	25	12%	89%	
5 - 9 Years	22	11%	100%	
Grand Total	205	100%		

Descriptive Epidemiology:

- Initial cases were reported on 2nd Jan, 2020
- A total of 205 suspected measles cases have been line listed in Aweil East county
- Majority of the cases were from Baac and Madhol payams
- 12 new cases were reported in week 09, 2020
- (108) 53% of the cases are less than 5 years of age
- Male were 59% of cases and female were 41%

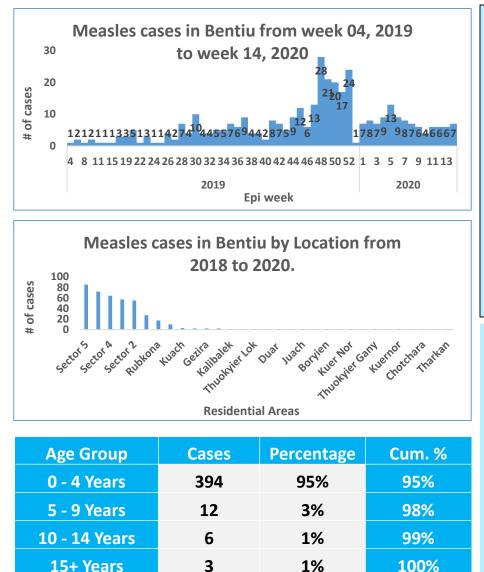
Response and Recommendations

- Reactive campaign was finalized in Aweil East on 24th January, 2020 by SMoH and IOM, coverage was 119% and PCE coverage was 91.5%. Plans is ongoing for second reactive campaign.
- Majority of the cases reported this week were from Baac payam with administrative coverage of 73% which is not sufficient to interrupt transmission.
- Total of 21 samples were; 10 tested measles IgM +ve and 2 rubella IgM positive.
- Surveillance and line-listing are ongoing
- Case management is ongoing



Response | Confirmed epidemics

Confirmed Measles and Rubella outbreak in Bentiu PoC



415

100%

Grand Total

Epidemiological description

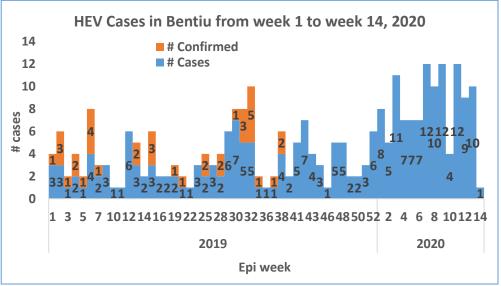
- Bentiu PoC has been reporting suspected measles/rubella cases since week 4 of 2019.
- 07 new cases reported in week 14, 2020
- At least 415 measles cases including 1 death (CFR 0.3%) reported since then.
- Cumulatively, 36 tested cases have tested measles IgM positive while 15 tested rubella IgM positive.
- 47% of cases are female and 53% are male
- 95% are under 5 yrs old, 5% are 5 yrs old and above
- Cases have been reported from inside and outside the PoC with most of the cases originating from the PoC (most cases from sector 5 but generally all the sectors are affected).

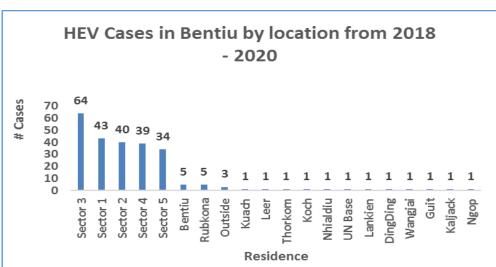
Response actions

- Several rounds of reactive campaigns were conducted in Bentiu IOM:
 - IOM completed a reactive campaign in Bentiu POC on 31 May 2019, with 21,285 children 6-59 months and coverage of 126% receiving measles vaccination. PCE was done by MoH & WHO, coverage was 74.6%.
 - Another campaign was conducted by SMOH, IOM and partners which was completed during the week of 20th January 2020 with coverage of 126%.
 - Partners advised to collect samples from suspect cases.

Response | Confirmed epidemics

Hepatitis E, Bentiu PoC (1)





Descriptive epidemiology

- The persistent transmission of HEV in Bentiu PoC continues with 245 cases since beginning of 2019
- There was (01) new cases reported in week 14, 2020
- All the cases were managed as outpatient cases except for seven cases who were admitted
- Two deaths one on 12th, April 2019 and the second on 11th July 2019
- 51% are female and 49% are male.
- Age group less than 15 years had the most cases with (76%) cases.
- At risk of adverse outcomes when infected in the 3rd trimester of pregnancy
- Use of unsafe drinking water likely to be source of infection
- Up to week 14, 2020; there were 46 cases of HEV in Bentiu PoC including 2 deaths (CFR 0.27%)

Age-Group	Alive	Dead	Grand Total	Percentage	CFR	Cum. %2
1 - 4 Years	80		80	33%	0%	33%
10 - 14 Years	41		41	17%	0%	49%
15+ Years	58	2	60	24%	3%	74%
5 - 9 Years	63	1	64	26%	2%	100%
Grand Total	242	3	245	100%	0.01	



Hepatitis E, Bentiu PoC (2)

Recommendations

- Supportive case management guided by the HEV protocol is ongoing
- KEV messages on HEV prevention should continue within the community through HPs, CHWs and Kondial Radio
- With current COVID -19 Pandemic Outbreak, WASH partners to increase the coverage of hand washing facilities within the PoCs community.
- Other Wash intervention like increasing the access for clean water and improving the water storage in the affected individuals should be made urgently by distributing the water storage containers that will be the only way to mitigate this problem and stope the HEV outbreak.
- The WASH Cluster/HEV task force should engage in group discussion with Community leaders and woman group at water distribution points to understand their opinions on issue of Collapsing Jerrycans distribution.
- Monitoring the FRC levels at the taps stands in the different sectors, and the concentration of chlorination should maintain at 0.5-1mg/L as the point of collection



Response | Summary of major controlled outbreaks in 2019 and 2020

			New cases	Cumulative		Interventi	ons	
Aetiological agent	Location (county)	Date first reported	since last bulletin	cases to date (attack rate %)	Case management	Health promotion	WASH	
Controlled epider	mics							
Measles	Juba	21/11/2019	NR	6(0.1667)	Yes	No	Yes	N/A
Measles	Tonj East	12/12/2019	6	61(0.98)	yes	Yes	Yes	N/A
Measles	Bor	17/01/2020	3	14(0.214)	yes	No	yes	N/A
Measles	Jebel Boma	10/12/2019	NR	96(0.063)	yes	No	Yes	N/A
Measles	Kapoeta East	18/01/2020	NR	16(0.625)	yes	No	Yes	N/A



EBOLA VIRUS DISEASE[EVD] PREPAREDNESS IN SOUTH SUDAN

Brief on the Ebola situation in DR Congo and updates on EVD preparedness in South Sudan



Ebola update DRC 14 April 2020

Current situation	 Currently as of 12 April 2020 3457 Cases [3310 confirmed &143probable] 2277 Deaths [2183 confirmed & 94 probable]
Response update	 Two new confirmed cases of Ebola virus disease (EVD) were reported in Beni Health Zone on 10 and 12 April. A total of 213 contacts of these cases have been registered, 116 of whom were followed on 12 April 2020, and 90 were vaccinated.
Affected health zones	 As of 12 April 2020, a total of 3457 EVD cases were reported from 29 health zones, including 3312 confirmed and 145 probable cases, of which 2277cases died (overall case fatality ratio 66%)





Novel Coronavirus



Novel Corona Virus Situation Summary

• Situation update as of 18th April, 2020

SITUATION IN NUMBERS

total (new cases in last 24 hours)

Globally 2 160 207 confirmed (85678) 146 088 deaths (6710)

European Region 1 086 889 confirmed (36018) 97 201 deaths (3721)

Region of the Americas 784 272 confirmed (40665) 35 742 deaths (2714)

Western Pacific Region 129 256 confirmed (1661) 5598 deaths (40)

Eastern Mediterranean Region 120 683 confirmed (4859) 5784 deaths (122)

South-East Asia Region 25 291 confirmed (1731) 1134 deaths (83)

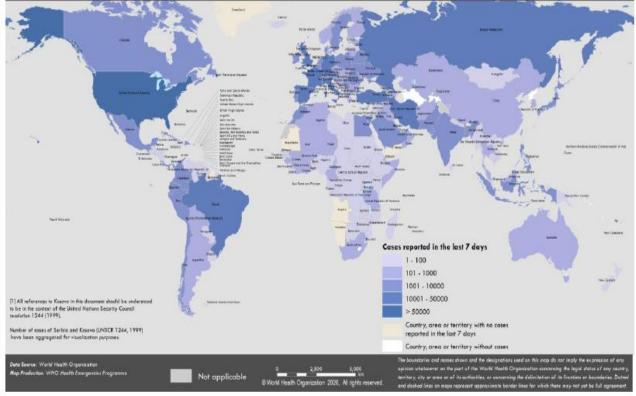
African Region 13 104 confirmed (744) 616 deaths (30)

WHO RISK ASSESSMENT Global Level Very High

Figure 1. Countries, territories or areas with reported confirmed cases of COVID-19, 18 April 2020

Countries, areas or territories with COVID-19 cases reported in the last 7 days (From 12 April 2020, 10:00AM to 18 April 2020, 10:00AM (CEST))

World Health Organization



WHO: https://www.who.int/health-topics/coronavirus

COVID-19 Preparedness in South Sudan

- Total of 16 alerts were investigated and all tested negative for COVID-19
- The national and high-level COVID-19 taskforce committees are coordinating current response
- The national COVID-19 preparedness plan costed at \$10.8 million is approved & passed for implementation
- Implementation of priorities; risk communication; active case search and testing; quarantine for contacts; infection prevention and control; and management of cases are currently underway

Overall Conclusions and Recommendations for week 10, 2020



Conclusion

- The overall IDSR and EWARN reporting performance in week 13, surpasses the target of 80%. All 10 states were above 80%
- With five outbreaks confirmed in 2020; measles remains the most frequent vaccine preventable disease
- No new outbreaks of measles was reported
- Given the COVID-19 pandemic, it is critical that measures are stepped up to detect, test, and isolate cases, quarantine contacts and communicate COVID-19 risk and prevention



Recommendations

- All partners should support CHDs & HF in Upper Nile and other states to improve IDSR/EWARN reporting
- All partners should support Government to optimize the implementation of the measles control strategy
 - Initiate response to contain measles transmission in Aweil East & Bentiu PoC
- Strengthen national capacities for COVID-19 preparedness and response readiness



Thanks to the State Surveillance Officers, County Surveillance Officers and Health Facility in-charges for sharing the weekly IDSR data

Thanks to all partners for supporting IDSR weekly reporting and sharing the line lists

To access the IDSR bulletins for 2020 use the link below:

https://www.afro.who.int/publications/south-sudan-weeklydisease-surveillance-bulletin-2020



This bulletin is produced by the **Ministry of Health with Technical** support from WHO

For more help and support, please contact:

Dr. Pinyi Nyimol Mawien **Director General Preventive Health** Services Ministry of Health **Republic of South Sudan** Telephone: +211916285676

Mr. Mathew Tut M. Kol Director, Emergency Preparedness and Response Ministry of Health, RSS Tell: +211916010382, +211922202028 Emails: tut1988@yahoo.com, greensouth2020@gmail.com Skype: mathew19885

IDSR Bulletin Editorial Team

- Mr. Ajak Ater, MoH Email: ajakater014@gmail.com 1.
- Ms. Sheila Baya, WHO- Email: bayas@who.int 2.
- 3. Mr. Robert Lasu Martin, WHO -Email: lasur@who.int
- Mrs. Rose Dagama, WHO Email: dagamaa@who.int 4.
- Dr. Abraham Adut, WHO- Email: abenegoa@who.int 5.
- Dr. Alice Igale Lado, WHO Email: ladua@who.int 6.
- 7. Dr. Joseph Wamala, WHO - Email: wamalaj@who.int
- Dr. Argata Guracha Guyo, WHO Email: guyo@who.int 8.

Notes

WHO and the Ministry of Health gratefully acknowledge the surveillance officers [at state, county, and health facility levels], health cluster and health pooled fund (HPF) partners who have reported the data used in this bulletin. We would also like to thank ECHO and USAID for providing financial support.

The data has been collected with support from the EWARS project. This is an initiative to strengthen early warning, alert and response in emergencies. It includes an online, desktop and mobile application that can be rapidly configured and deployed in the field. It is designed with frontline users in mind, and built to work in difficult and remote operating environments. This bulletin has been automatically published from the EWARS application.

More information can be found at http://ewars-project.org











Humanitarian Aid