


ADOLESCENT HEALTH IN MALI 2018

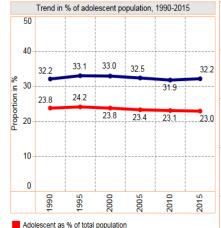


Total surface area (million sq. km)	1.2402
Total population (000's)	17,994.8370
Population density (persons/sq km)	14.3157
Urbanized population (%)	40.6830
Adolescent population (000's)	4,134.5790
Adolescent as % of total population	22.9765
Young people (10-24 years) (000's)	5,673.2220
Young people as % of total population	32.2392
Annual average growth rate of population (%)	2.9133
Crude birth rate (births per 1,000 population)	42.6340
Life expectancy at birth (years)	57.9660
Median age of the total population (years)	15.9820
Birth rate per 1000 girls 15-19 years olds	172.0000









Young people as % of total population



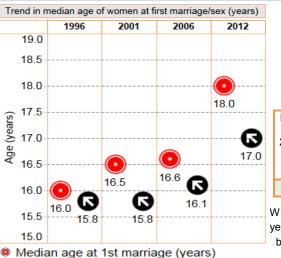
Roadmap for accelerating HIV × prevention Integration of adolescent health interventions with the HPV

×

Existence of a specific target group in national policies/strategies/plans for injury prevention in adolescents

vaccination





Percentage of women 20-24 years married by age 18 60%

Women 15-19 years married by age 15

M

2

40

Median age at 1st marriage (years)

Median age at 1st sexual intercourse (years)

Percentage of 15-19 year olds currently married or in union (%)

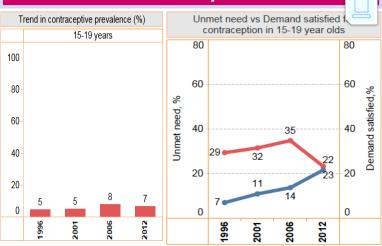
Pregnancy

Percentage of 15-19 year olds who have given birth/who are pregnant with their first child



Girls of 15-19 year olds who are pregnant with their first child Women girls of 15-19 years who have given birth

Contraception



Demand for contraception satisfied Unmet need for contraception

HIV/STIs

	Comprehensive knowledge of HIV				
	15-19	years	20-24	years	
	Female	Male	Female	Male	
2006	17.7	19.0	18.1	26.7	
2012	22.5	30.5	24.8	37.1	

	Condom use among sexually active during premarital sex (%)					
	15-19	years	20-24	Years		
	Female	Male	Female	Male		
2006	23.8	34.0	12.4	37.6		
2012	18.1	27.6	18.1	34.9		

Prevalence (%) of HIV in 15-19 year olds



Prevalence (%) of STIs among 15-19 year









ADOLESCENT HEALTH IN MALI 2018



Malnutrition

			years	20-24	years
		Female	Male	Female	Male
Prevalence (%) of chronically malnourished (thin, BMI<18.5)	2012	19.4		12.2	
Prevalence (%) of overweight (BMI between 25.0-29.9)	2012	5.2		6.4	
Prevalence (%) of iron deficiency anemia (Hgb<12.0 g/dl for non-pregnant women and Hgb<11.0 g/dl for pregnant women)	2012	50.8		50.1	

Substance use

	Female	Male			
Total alcohol consumption among 15-19 year olds (litres of pure alcohol)	15-19 years	2010	0.0	0.4	
Prevalence cigarette or any	15-19 years	2012	0.4	4.3	
other tobacco product use (%)	20-24 years	2012	0.3	14.2	

Violence



Percentage of married adolescents who agree that husband is justified in beating his wife





68%

				4 6	•					
In	ne.	an	$\boldsymbol{\alpha}$				\sim			
	1287			traf		rol	57 57	LV	1 = 1	
سب						_				

Adolescent household members injured and unable to carry out normal daily activities of >6 months (%)	
Adolescent household members injured or killed in accidental fall (%)	
Adolescent household members injured or killed in road traffic accident (%)	

			Female
% of married women who have ever experienced physical or sexual	15-19 years	2012	43.7
or emotional violence committed by their husband or partner	20-24 years	2012	44.2
Prevalence of victims women of	15-19 years	2012	90.3
femal genital mutilation (%)	20-24 years	2012	91.5

Mental health

	Female	Male
Prevalence of childhood mental illness among 15-19 year olds (%)		
Felt seriously worthless/hopeless or wishes to be dead among15-19 year olds (%)		



Immunization

Proportion of adolescent girls vaccinated for HPV to prevent cervical cancer (%)



Adolescent Mortality

Trend in Mortality rates per 100,000 in 15-19 year olds						
1996	2001	2006	2012			
3.3	3.7	3.0	2.6 1.6			

Socioeconomic determinants of health

		Female	Male
Literacy rate among 15-19 year olds (%)		41.4	58.6
Elleracy rate among 13-19 year olds (70)	2015	44.1	
Percent 15-19 year currently employed (%)		28.3	70.6
Information media use at least once/week among adolescents (%)	2016	75.0	83.0
Social security health insurance among 15-19 year olds (%)	2012	0.3	0.3

Leading causes of girls' death

Name, cause name, number of deaths and death rate, age 10-19						
Rank	Cause name	Number of deaths	Death rate/100, 000 pop			
1	Meningitis	545	26.7			
2	Maternal conditions	426	20.9			
3	Diarrhoeal diseases	345	16.9			
4	Sickle cell disorders and trait	290	14.2			
5	Protein-energy malnutrition	282	13.8			

Leading causes of boys' death

Rank, cause name, number of deaths and death rate, age 10-19

name, cause name, namber of deaths and death rate, age 10 13			
Rank	Cause name	Number of deaths	Death rate/100, 000 pop
1	Meningitis	556	26.5
2	Road injury	467	22.3
3	Interpersonal violence	217	10.4
4	Drowning	212	10.1
5	Diarrhoeal diseases	207	9.9