Guinea-Bissau : Health statistics profile 2010

Selected indicators *

		Guinea-Bissau	African Region
Population size (in thousands)	2008	1,575	804,865
Population living in urban areas (%)	2008	30	37
	2000	30	34
	1990	28	29
Life expectancy at birth (years), both sexes	2008	49	53
	1990	45	51
Adult mortality rate (probability of dying between 15 and 60 years per 1000 population)	2008	403	392
	1990	426	371
Per capita total expenditure on health (PPP int. $)	2007	33	137
	2000	35	86
Gross national income per capita (PPP int. $)	2008	530	2,279
	2000	530	1,506
	1990	490	1,319

* All data sources are given in the African Health Observatory at www.afro.who.int / or Atlas of Health Statistics, 2010, WHO-AFRO
... Data not available

Distribution of burden of diseases as % of total DALYs by broader causes (2004) *

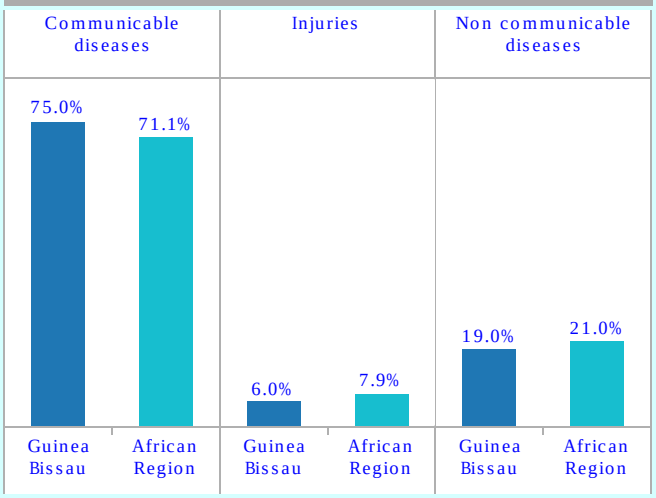

Leading causes of burden of diseases (as % of total DALYs, 2004) *

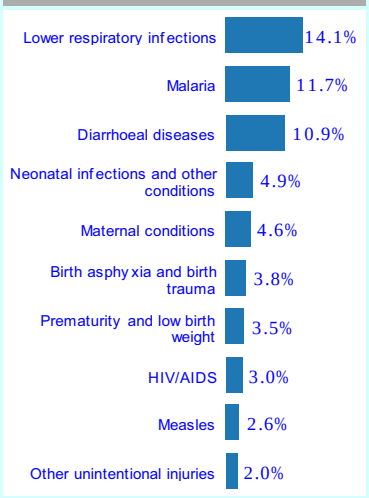

Distribution of groups of noncommunicable conditions (as % of total DALYs, 2004) *

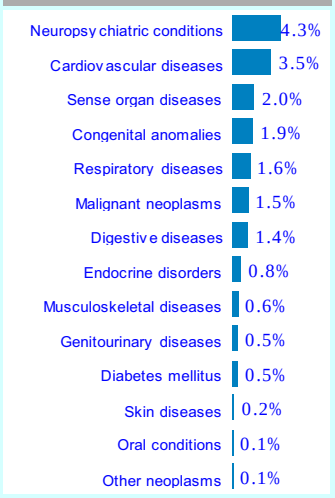

Distribution of causes of death among children aged <5 years (2008) *

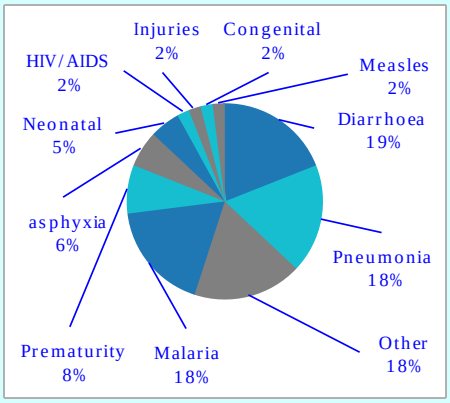

General government expenditure on health (as % of total government expenditure) *

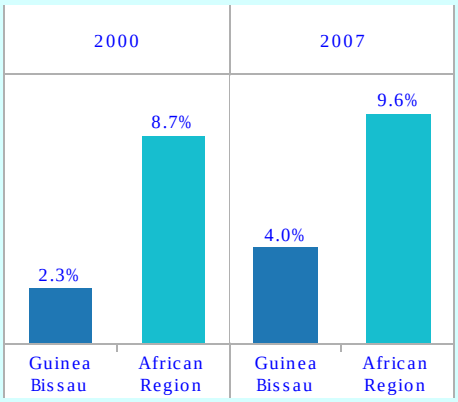

Health workforce (2000-2009) *

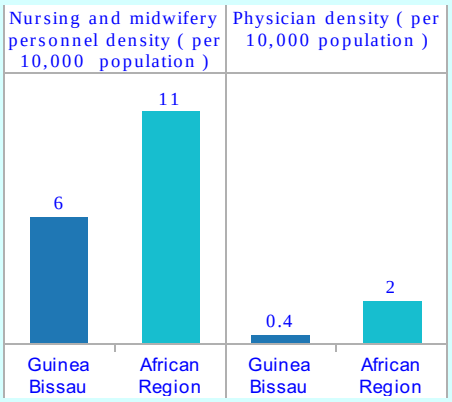

Utilization of health services (2008) *

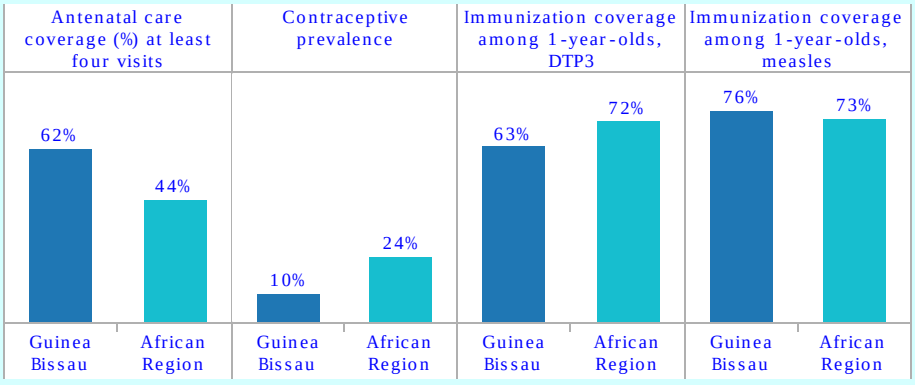

Prevalence of smoking any tobacco product among adults aged Ó15 years (2006) *

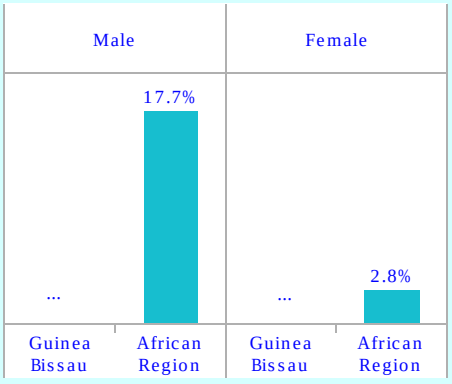

Guinea-Bissau : Health statistics profile 2010

MDG 1 : Children aged <5 years underweight *

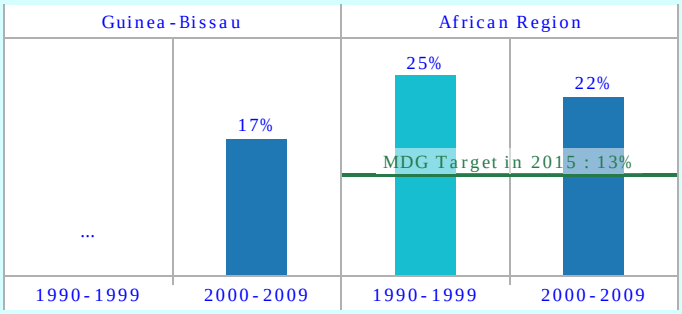

MDG 4 : Trend in under-five mortality rate (probability of dying by age 5; per 1,000 live births) *

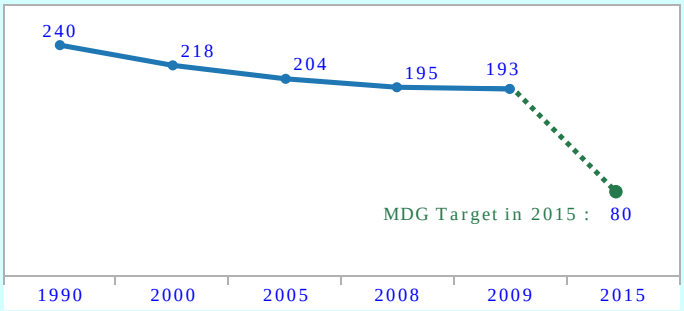

MDG 5 : Trend in maternal mortality ratio (per 100,000 live births) *

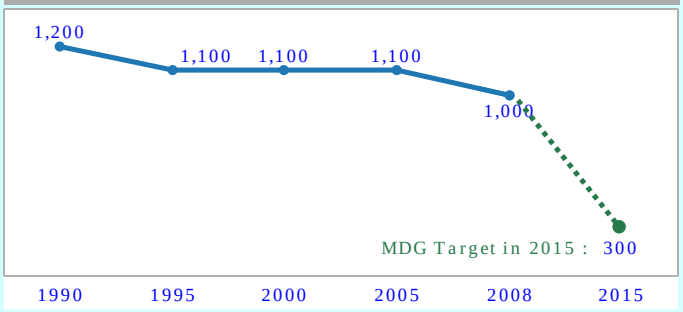

MDG 5 : Percentage of unmet need for family planning *

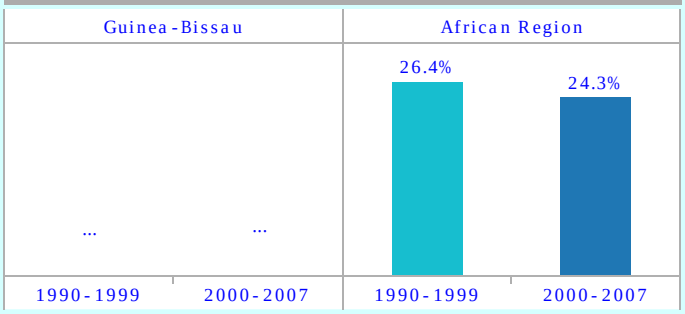

MDG 6 : Prevalence of HIV among adults aged 15-49 years (2007) *



MDG 6 : Prevalence of tuberculosis (per 100,000 population) *

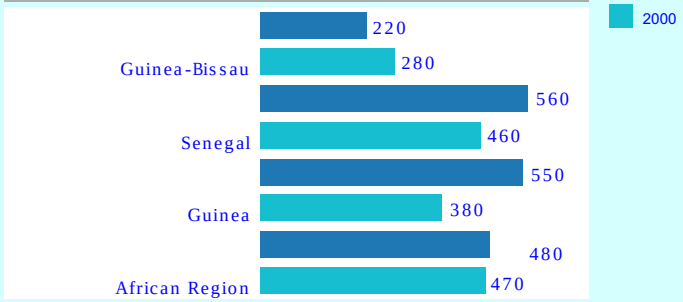

MDG 6 : Malaria mortality rate per 100,000 population (2006) *



MDG 7 : Population using improved drinking-water sources *

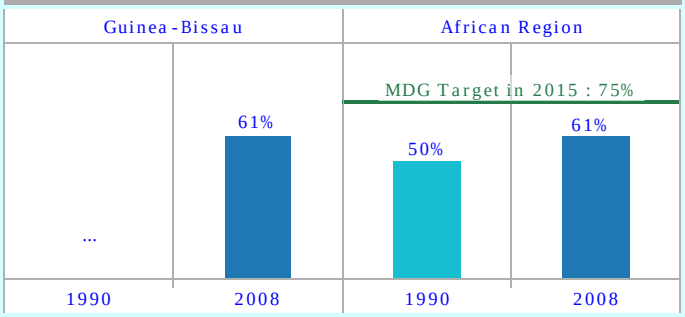

MDG 7 : Population using improved sanitation *

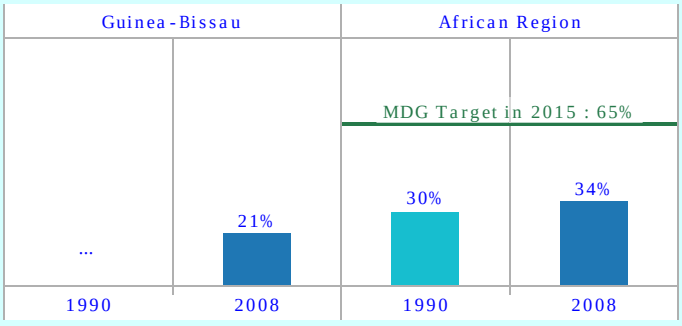
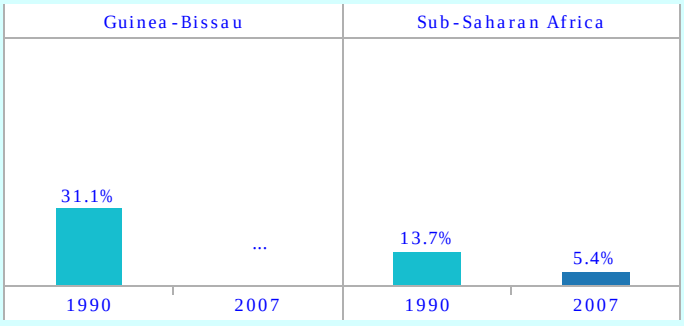
MDG 8 : Total debt service as percentage of exports of goods, services and income *